

LOS ANGELES USA



Men B Individual Pursuit Final

Audit Trail for 9/USA 3/4

Laps To Go	Stage	Time	Section	Diff +/-
15.5	int	14.192	14.192	-1.960
15.0	lap 1	22.978	8.785	-2.433
14.5	int	31.219	8.241	-2.828
14.0	lap 2	39.242	8.022	-3.267
13.5	int	47.231	7.988	-3.741
13.0	lap 3	55.353	8.122	-4.101
12.5	int	1:03.540	8.186	-4.458
12.0	lap 4	1:11.866	8.326	-4.679
11.5	int	1:20.286	8.419	-4.852
11.0	lap 5	1:28.797	8.511	-4.952
10.5	int	1:37.375	8.577	-5.051
10.0	lap 6	1:46.065	8.690	-5.031
9.5	int	1:54.792	8.727	-5.044
9.0	lap 7	2:03.618	8.826	-4.996
8.5	int	2:12.500	8.881	-4.954
8.0	lap 8	2:21.451	8.951	-4.826
7.5	int	2:30.404	8.952	-4.739

Laps To Go	Stage	Time	Section	Diff +/-
10-00	Otage	THITE	Section	DIII 1/-
7.0	lap 9	2:39.392	8.987	-4.652
6.5	int	2:48.388	8.995	-4.633
6.0	lap 10	2:57.416	9.028	-4.502
5.5	int	3:06.433	9.016	-4.456
5.0	lap 11	3:15.488	9.054	-4.371
4.5	int	3:24.527	9.039	-4.372
4.0	lap 12	3:33.607	9.080	-4.342
3.5	int	3:42.627	9.020	-4.415
3.0	lap 13	3:51.641	9.014	-4.513
2.5	int	4:00.651	9.009	-4.639
2.0	lap 14	4:09.641	8.990	-4.776
1.5	int	4:18.620	8.979	-4.938
1.0	lap 15	4:27.635	9.014	-5.115
0.5	int	4:36.626	8.990	-5.244
0.0	FINISH	4:45.559	8.933	-5.444

1 of 1

05/03/2017 17:55:51









LOS ANGELES USA



Men B Individual Pursuit Final

Audit Trail for 8/SWEDEN 3/4

Laps				
To Go	Stage	Time	Section	Diff +/-
15.5	int	16.152	16.152	+1.960
15.0	lap 1	25.411	9.259	+2.433
14.5	int	34.047	8.635	+2.828
14.0	lap 2	42.509	8.461	+3.267
13.5	int	50.972	8.462	+3.741
13.0	lap 3	59.454	8.482	+4.101
12.5	int	1:07.998	8.543	+4.458
12.0	lap 4	1:16.545	8.547	+4.679
11.5	int	1:25.138	8.592	+4.852
11.0	lap 5	1:33.749	8.611	+4.952
10.5	int	1:42.426	8.677	+5.051
10.0	lap 6	1:51.096	8.669	+5.031
9.5	int	1:59.836	8.739	+5.044
9.0	lap 7	2:08.614	8.778	+4.996
8.5	int	2:17.454	8.840	+4.954
8.0	lap 8	2:26.277	8.822	+4.826
7.5	int	2:35.143	8.866	+4.739

Laps To Go	Stage	Time	Section	Diff +/-
7.0	lap 9	2:44.044	8.900	+4.652
6.5	int	2:53.021	8.976	+4.633
6.0	lap 10	3:01.918	8.897	+4.502
5.5	int	3:10.889	8.970	+4.456
5.0	lap 11	3:19.859	8.970	+4.371
4.5	int	3:28.899	9.039	+4.372
4.0	lap 12	3:37.949	9.049	+4.342
3.5	int	3:47.042	9.093	+4.415
3.0	lap 13	3:56.154	9.112	+4.513
2.5	int	4:05.290	9.135	+4.639
2.0	lap 14	4:14.417	9.127	+4.776
1.5	int	4:23.558	9.141	+4.938
1.0	lap 15	4:32.750	9.191	+5.115
0.5	int	4:41.870	9.119	+5.244
0.0	FINISH	4:51.003	9.133	+5.444

1 of 1

05/03/2017 17:55:51









LOS ANGELES USA



Men B Individual Pursuit Final

Audit Trail for 1/AUSTRALIA Final

Laps	0	T '	0 1	D:# . /
To Go	Stage	Time	Section	Diff +/-
15.5	int	13.920	13.920	-0.076
15.0	lap 1	22.414	8.493	+0.054
14.5	int	30.447	8.033	+0.201
14.0	lap 2	38.283	7.836	+0.309
13.5	int	46.066	7.783	+0.435
13.0	lap 3	53.841	7.774	+0.567
12.5	int	1:01.645	7.804	+0.766
12.0	lap 4	1:09.491	7.845	+0.988
11.5	int	1:17.319	7.827	+1.221
11.0	lap 5	1:25.135	7.816	+1.408
10.5	int	1:32.974	7.839	+1.573
10.0	lap 6	1:40.871	7.897	+1.758
9.5	int	1:48.847	7.975	+1.969
9.0	lap 7	1:56.888	8.040	+2.194
8.5	int	2:04.978	8.089	+2.430
8.0	lap 8	2:13.109	8.131	+2.702
7.5	int	2:21.279	8.170	+2.960

Laps To Go	Stage	Time	Section	Diff +/-
7.0	lap 9	2:29.553	8.274	+3.284
6.5	int	2:37.838	8.284	+3.587
6.0	lap 10	2:46.193	8.355	+3.933
5.5	int	2:54.580	8.387	+4.316
5.0	lap 11	3:03.005	8.425	+4.709
4.5	int	3:11.453	8.447	+5.084
4.0	lap 12	3:19.935	8.482	+5.465
3.5	int	3:28.447	8.512	+5.905
3.0	lap 13	3:37.003	8.555	+6.373
2.5	int	3:45.571	8.568	+6.843
2.0	lap 14	3:54.178	8.607	+7.356
1.5	int	4:02.816	8.637	+7.929
1.0	lap 15	4:11.565	8.749	+7.384











LOS ANGELES USA



Men B Individual Pursuit Final

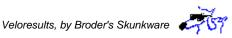
Audit Trail for 2/SPAIN Final

Laps To Go	Stage	Time	Section	Diff +/-
15.5	int	13.996	13.996	+0.076
15.0	lap 1	22.360	8.364	-0.054
14.5	int	30.246	7.885	-0.201
14.0	lap 2	37.974	7.728	-0.309
13.5	int	45.631	7.657	-0.435
13.0	lap 3	53.274	7.643	-0.567
12.5	int	1:00.879	7.605	-0.766
12.0	lap 4	1:08.503	7.623	-0.988
11.5	int	1:16.098	7.595	-1.221
11.0	lap 5	1:23.727	7.629	-1.408
10.5	int	1:31.401	7.674	-1.573
10.0	lap 6	1:39.113	7.711	-1.758
9.5	int	1:46.878	7.764	-1.969
9.0	lap 7	1:54.694	7.815	-2.194
8.5	int	2:02.548	7.853	-2.430
8.0	lap 8	2:10.407	7.859	-2.702
7.5	int	2:18.319	7.912	-2.960

Laps To Go	Stage	Time	Section	Diff +/-
7.0	lap 9	2:26.269	7.949	-3.284
6.5	int	2:34.251	7.981	-3.587
6.0	lap 10	2:42.260	8.009	-3.933
5.5	int	2:50.264	8.003	-4.316
5.0	lap 11	2:58.296	8.032	-4.709
4.5	int	3:06.369	8.072	-5.084
4.0	lap 12	3:14.470	8.100	-5.465
3.5	int	3:22.542	8.072	-5.905
3.0	lap 13	3:30.630	8.087	-6.373
2.5	int	3:38.728	8.098	-6.843
2.0	lap 14	3:46.822	8.094	-7.356
1.5	int	3:54.887	8.064	-7.929
1.0	lap 15	4:04.181	9.294	-7.384

05/03/2017 17:55:51









LOS ANGELES USA



Men B Individual Pursuit Final

Audit Trail for 2/SPAIN Final

Approved by the College of Commisaires











LOS ANGELES USA



Men 4 km Individual Pursuit Qualification

Audit Trail for 1/AUSTRALIA

Laps				
To Go	Stage	Time	Section	Diff +/-
15.5	int	13.716	13.716	+0.000
15.0	lap 1	21.969	8.253	+0.000
14.5	int	29.693	7.724	+0.000
14.0	lap 2	37.257	7.563	+0.000
13.5	int	44.928	7.670	+0.000
13.0	lap 3	52.421	7.492	+0.000
12.5	int	59.974	7.553	+0.000
12.0	lap 4	1:07.622	7.647	+0.000
11.5	int	1:15.386	7.764	+0.000
11.0	lap 5	1:23.199	7.812	+0.000
10.5	int	1:31.100	7.901	+0.000
10.0	lap 6	1:39.029	7.928	+0.000
9.5	int	1:47.006	7.977	+0.000
9.0	lap 7	1:55.045	8.039	+0.000
8.5	int	2:03.154	8.108	+0.000
8.0	lap 8	2:11.266	8.112	+0.000
7.5	int	2:19.408	8.141	+0.000

Laps	Chara	Time	0	D:# . /
To Go	Stage	Time	Section	Diff +/-
7.0	lap 9	2:27.574	8.166	+0.000
6.5	int	2:35.787	8.212	+0.000
6.0	lap 10	2:43.987	8.199	+0.000
5.5	int	2:52.225	8.238	+0.000
5.0	lap 11	3:00.485	8.259	+0.000
4.5	int	3:08.791	8.306	+0.000
4.0	lap 12	3:17.102	8.310	+0.000
3.5	int	3:25.392	8.290	+0.000
3.0	lap 13	3:33.679	8.286	+0.000
2.5	int	3:41.979	8.299	+0.000
2.0	lap 14	3:51.724	9.745	+0.000
1.5	int	3:58.740	7.015	+0.000
1.0	lap 15	4:07.002	8.262	+0.000
0.5	int	4:15.263	8.261	+0.000
0.0	FINISH	4:23.487	8.223	+0.000

1 of 1 05/03/











LOS ANGELES USA



Men 4 km Individual Pursuit Qualification

Audit Trail for 8/SWEDEN

Laps	C4	T i	0 1	D:# . /
To Go	Stage	Time	Section	Diff +/-
15.5	int	17.370	17.370	+3.654
15.0	lap 1	27.233	9.862	+5.264
14.5	int	36.321	9.088	+6.628
14.0	lap 2	46.129	9.807	+8.872
13.5	int	53.702	7.572	+8.774
13.0	lap 3	1:02.128	8.425	+9.707
12.5	int	1:10.560	8.432	+10.586
12.0	lap 4	1:19.045	8.484	+11.423
11.5	int	1:27.605	8.560	+12.219
11.0	lap 5	1:36.273	8.667	+13.074
10.5	int	1:45.010	8.736	+13.910
10.0	lap 6	1:53.741	8.731	+14.712
9.5	int	2:02.501	8.760	+15.495
9.0	lap 7	2:11.308	8.806	+16.263
8.5	int	2:20.115	8.807	+16.961
8.0	lap 8	2:28.944	8.829	+17.678
7.5	int	2:37.832	8.887	+18.424

Laps				
To Go	Stage	Time	Section	Diff +/-
7.0	lap 9	2:46.813	8.981	+19.239
6.5	int	2:55.841	9.028	+20.054
6.0	lap 10	3:04.935	9.093	+20.948
5.5	int	3:13.977	9.042	+21.752
5.0	lap 11	3:22.978	9.001	+22.493
4.5	int	3:31.982	9.004	+23.191
4.0	lap 12	3:41.035	9.052	+23.933
3.5	int	3:50.129	9.094	+24.737
3.0	lap 13	3:59.349	9.220	+25.670
2.5	int	4:08.445	9.095	+26.466
2.0	lap 14	4:17.464	9.018	+25.740
1.5	int	4:26.535	9.071	+27.795
1.0	lap 15	4:35.625	9.089	+28.623
0.5	int	4:44.710	9.085	+29.447
0.0	FINISH	4:53.803	9.093	+30.316

1 of 1









LOS ANGELES USA



Men 4 km Individual Pursuit Qualification

Audit Trail for 2/SPAIN

Laps	Ctoro	Time	O a a tila a	D:# . /
To Go	Stage	Time	Section	Diff +/-
15.5	int	14.226	14.226	+0.510
15.0	lap 1	22.684	8.457	+0.715
14.5	int	30.651	7.967	+0.958
14.0	lap 2	38.413	7.762	+1.156
13.5	int	46.119	7.705	+1.191
13.0	lap 3	53.788	7.669	+1.367
12.5	int	1:01.517	7.728	+1.543
12.0	lap 4	1:09.280	7.763	+1.658
11.5	int	1:17.048	7.768	+1.662
11.0	lap 5	1:24.869	7.820	+1.670
10.5	int	1:32.781	7.912	+1.681
10.0	lap 6	1:40.798	8.017	+1.769
9.5	int	1:48.939	8.140	+1.933
9.0	lap 7	1:57.185	8.246	+2.140
8.5	int	2:05.576	8.390	+2.422
8.0	lap 8	2:14.059	8.483	+2.793
7.5	int	2:22.556	8.497	+3.148

Laps				
To Go	Stage	Time	Section	Diff +/-
7.0	lap 9	2:31.010	8.454	+3.436
6.5	int	2:39.454	8.443	+3.667
6.0	lap 10	2:47.868	8.413	+3.881
5.5	int	2:57.344	9.476	+5.119
5.0	lap 11	3:06.079	8.734	+5.594
4.5	int	3:13.690	7.611	+4.899
4.0	lap 12	3:22.168	8.477	+5.066
3.5	int	3:30.765	8.597	+5.373
3.0	lap 13	3:39.450	8.685	+5.771
2.5	int	3:48.286	8.835	+6.307
2.0	lap 14	3:57.208	8.922	+5.484
1.5	int	4:06.193	8.984	+7.453
1.0	lap 15	4:15.135	8.941	+8.133
0.5	int	4:24.166	9.031	+8.903
0.0	FINISH	4:33.245	9.078	+9.758

1 of 1









LOS ANGELES USA



Men 4 km Individual Pursuit Qualification

Audit Trail for 9/USA

Laps				
To Go	Stage	Time	Section	Diff +/-
15.5	int	14.311	14.311	+0.595
15.0	lap 1	23.027	8.716	+1.058
14.5	int	31.221	8.193	+1.528
14.0	lap 2	39.303	8.081	+2.046
13.5	int	47.391	8.087	+2.463
13.0	lap 3	55.554	8.163	+3.133
12.5	int	1:03.779	8.224	+3.805
12.0	lap 4	1:12.067	8.287	+4.445
11.5	int	1:20.409	8.342	+5.023
11.0	lap 5	1:28.815	8.406	+5.616
10.5	int	1:37.299	8.484	+6.199
10.0	lap 6	1:45.830	8.530	+6.801
9.5	int	1:54.412	8.582	+7.406
9.0	lap 7	2:03.068	8.655	+8.023
8.5	int	2:11.749	8.681	+8.595
8.0	lap 8	2:20.506	8.756	+9.240
7.5	int	2:29.339	8.832	+9.931

Laps To Go	Stage	Time	Section	Diff +/-
7.0	lap 9	2:38.233	8.894	+10.659
6.5	int	2:47.114	8.881	+11.327
6.0	lap 10	2:56.026	8.911	+12.039
5.5	int	3:04.936	8.909	+12.711
5.0	lap 11	3:15.293	10.357	+14.808
4.5	int	3:22.993	7.699	+14.202
4.0	lap 12	3:31.864	8.871	+14.762
3.5	int	3:40.687	8.822	+15.295
3.0	lap 13	3:49.499	8.811	+15.820
2.5	int	3:58.324	8.825	+16.345
2.0	lap 14	4:07.120	8.795	+15.396
1.5	int	4:15.918	8.798	+17.178
1.0	lap 15	4:24.795	8.876	+17.793
0.5	int	4:33.907	9.112	+18.644
0.0	FINISH	4:42.931	9.023	+19.444

1 of 2









LOS ANGELES USA



Men 4 km Individual Pursuit Qualification

Audit Trail for 9/USA

Approved by

the College of Commisaires











LOS ANGELES USA



Men's B 1km Time Trial

Audit Trail for 5/IRELAND

Laps To Go	Stage	Time	Section	Diff +/-
3.5	int	13.335	13.335	+1.327
3.0	lap 1	21.367	8.032	+2.314
2.5	int	28.868	7.501	+3.269
2.0	lap 2	36.361	7.492	+4.270
1.5	int	44.004	7.643	+5.226
1.0	lap 3	51.871	7.866	+6.134
0.5	int	59.889	8.018	+6.827
0.0	FINISH	1:08.115	8.226	+7.388















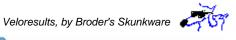
LOS ANGELES USA



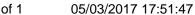
Men's B 1km Time Trial

Audit Trail for 8/SWEDEN

Laps To Go	Stage	Time	Section	Diff +/-
3.5	int	15.625	15.625	+3.617
3.0	lap 1	24.412	8.787	+5.359
2.5	int	32.447	8.034	+6.848
2.0	lap 2	40.178	7.731	+8.087
1.5	int	47.905	7.726	+9.127
1.0	lap 3	55.734	7.828	+9.997
0.5	int	1:03.722	7.988	+10.660
0.0	FINISH	1:11.889	8.167	+11.162













LOS ANGELES USA



Men's B 1km Time Trial

Audit Trail for 1/AUSTRALIA

Laps To Go	Stage	Time	Section	Diff +/-
3.5	int	13.166	13.166	+1.158
3.0	lap 1	20.966	7.800	+1.913
2.5	int	28.227	7.261	+2.628
2.0	lap 2	35.333	7.106	+3.242
1.5	int	42.457	7.123	+3.679
1.0	lap 3	49.639	7.182	+3.902
0.5	int	56.999	7.360	+3.937
0.0	FINISH	1:04.512	7.512	+3.785











LOS ANGELES USA



Men's B 1km Time Trial

Audit Trail for 9/USA

Laps				
To Go	Stage	Time	Section	Diff +/-
3.5	int	13.981	13.981	+1.973
3.0	lap 1	22.491	8.510	+3.438
2.5	int	30.491	7.999	+4.892
2.0	lap 2	38.244	7.753	+6.153
1.5	int	46.057	7.812	+7.279
1.0	lap 3	53.986	7.929	+8.249
0.5	int	1:02.053	8.067	+8.991
0.0	FINISH	1:10.288	8.235	+9.561











LOS ANGELES USA

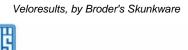


Men's B 1km Time Trial

Audit Trail for 7/RUSSIA

Laps				
To Go	Stage	Time	Section	Diff +/-
3.5	int	13.028	13.028	+1.020
3.0	lap 1	20.360	7.332	+1.307
2.5	int	27.383	7.022	+1.784
2.0	lap 2	34.363	6.980	+2.272
1.5	int	41.536	7.173	+2.758
1.0	lap 3	49.018	7.481	+3.281
0.5	int	56.894	7.875	+3.832
0.0	FINISH	1:05.106	8.212	+4.379















LOS ANGELES USA



Men's B 1km Time Trial

Audit Trail for 6/MALAYSIA

Laps				
To Go	Stage	Time	Section	Diff +/-
3.5	int	13.208	13.208	+1.200
3.0	lap 1	20.780	7.572	+1.727
2.5	int	27.921	7.140	+2.322
2.0	lap 2	35.030	7.109	+2.939
1.5	int	42.336	7.305	+3.558
1.0	lap 3	49.912	7.576	+4.175
0.5	int	57.737	7.824	+4.675
0.0	FINISH	1:05.810	8.073	+5.083











LOS ANGELES USA



Men's B 1km Time Trial

Audit Trail for 2/SPAIN

Laps				
To Go	Stage	Time	Section	Diff +/-
3.5	int	13.472	13.472	+1.464
3.0	lap 1	21.407	7.935	+2.354
2.5	int	28.765	7.357	+3.166
2.0	lap 2	35.921	7.155	+3.830
1.5	int	43.103	7.182	+4.325
1.0	lap 3	50.321	7.217	+4.584
0.5	int	57.644	7.322	+4.582
0.0	FINISH	1:05.087	7.443	+4.360











LOS ANGELES USA



Men's B 1km Time Trial

Audit Trail for 3/GREAT BRITAIN

Laps				
To Go	Stage	Time	Section	Diff +/-
3.5	int	12.008	12.008	+0.000
3.0	lap 1	19.053	7.045	+0.000
2.5	int	25.599	6.545	+0.000
2.0	lap 2	32.091	6.492	+0.000
1.5	int	38.778	6.687	+0.000
1.0	lap 3	45.737	6.958	+0.000
0.5	int	53.062	7.325	+0.000
0.0	FINISH	1:00.727	7.665	+0.000











LOS ANGELES USA



Men's B 1km Time Trial

Audit Trail for 4/GREAT BRITAIN

Laps To Go	Stage	Time	Section	Diff +/-
3.5	int	12.198	12.198	+0.190
3.0	lap 1	19.233	7.035	+0.180
2.5	int	25.926	6.693	+0.327
2.0	lap 2	32.626	6.699	+0.535
1.5	int	39.501	6.874	+0.723
1.0	lap 3	46.652	7.150	+0.915
0.5	int	54.146	7.494	+1.084
0.0	FINISH	1:02.039	7.892	+1.312

Approved by

the College of Commisaires













LOS ANGELES USA



M C1 3km Individual Pursuit Finals

Audit Trail for 14 KEY, Todd 3/4

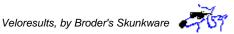
Laps				
To Go	Stage	Time	Section	Diff +/-
11.5	int	17.544	17.544	+1.632
11.0	lap 1	28.301	10.757	+1.851
10.5	int	38.352	10.050	+1.838
10.0	lap 2	48.195	9.843	+1.683
9.5	int	58.198	10.002	+1.616
9.0	lap 3	1:08.259	10.061	+1.540
8.5	int	1:18.366	10.106	+1.446
8.0	lap 4	1:28.462	10.096	+1.253
7.5	int	1:38.600	10.138	+1.039
7.0	lap 5	1:48.810	10.210	+0.825
6.5	int	1:59.063	10.252	+0.689
6.0	lap 6	2:09.293	10.230	+0.536
5.5	int	2:19.591	10.298	+0.540
5.0	lap 7	2:29.978	10.386	+0.640
4.5	int	2:40.445	10.467	+0.769
4.0	lap 8	2:50.893	10.447	+1.022
3.5	int	3:01.450	10.556	+1.510

Laps				
To Go	Stage	Time	Section	Diff +/-
3.0	lap 9	3:11.988	10.538	+2.011
2.5	int	3:22.584	10.596	+2.614
2.0	lap 10	3:33.218	10.633	+3.250
1.5	int	3:43.925	10.707	+4.077
1.0	lap 11	3:54.697	10.771	+4.924
0.5	int	4:05.677	10.979	+6.058
0.0	FINISH	4:16.901	11.224	+7.327











LOS ANGELES USA



M C1 3km Individual Pursuit Finals

Audit Trail for

10 THOMPSON, Darcy 3/4

Laps To Go	Stage	Time	Section	Diff +/-
11.5	int	15.912	15.912	-1.632
11.0	lap 1	26.450	10.537	-1.851
10.5	int	36.514	10.063	-1.838
10.0	lap 2	46.512	9.998	-1.683
9.5	int	56.582	10.069	-1.616
9.0	lap 3	1:06.719	10.137	-1.540
8.5	int	1:16.920	10.200	-1.446
8.0	lap 4	1:27.209	10.289	-1.253
7.5	int	1:37.561	10.351	-1.039
7.0	lap 5	1:47.985	10.424	-0.825
6.5	int	1:58.374	10.388	-0.689
6.0	lap 6	2:08.757	10.382	-0.536
5.5	int	2:19.051	10.294	-0.540
5.0	lap 7	2:29.338	10.286	-0.640
4.5	int	2:39.676	10.338	-0.769
4.0	lap 8	2:49.871	10.194	-1.022
3.5	int	2:59.940	10.069	-1.510

Laps				
To Go	Stage	Time	Section	Diff +/-
3.0	lap 9	3:09.977	10.037	-2.011
2.5	int	3:19.970	9.993	-2.614
2.0	lap 10	3:29.968	9.997	-3.250
1.5	int	3:39.848	9.880	-4.077
1.0	lap 11	3:49.773	9.924	-4.924
0.5	int	3:59.619	9.846	-6.058
0.0	FINISH	4:09.574	9.954	-7.327











LOS ANGELES USA



M C1 3km Individual Pursuit Finals

Audit Trail for 12 WILSON, Ross Final

Laps To Go	Stage	Time	Section	Diff +/-
11.5	int	15.839	15.839	-1.851
11.0	lap 1	25.438	9.598	-2.546
10.5	int	34.494	9.056	-2.844
10.0	lap 2	43.274	8.779	-3.279
9.5	int	52.073	8.799	-3.694
9.0	lap 3	1:00.961	8.888	-4.170
8.5	int	1:09.959	8.997	-4.686
8.0	lap 4	1:19.085	9.126	-5.217
7.5	int	1:28.301	9.216	-5.801
7.0	lap 5	1:37.630	9.329	-6.361
6.5	int	1:47.052	9.421	-6.884
6.0	lap 6	1:56.491	9.438	-7.500
5.5	int	2:06.000	9.509	-8.005
5.0	lap 7	2:15.521	9.521	-8.660
4.5	int	2:25.023	9.502	-9.256
4.0	lap 8	2:35.298	10.274	-9.550
0.0	FINISH	6:00.000		

1 of 1









LOS ANGELES USA



M C1 3km Individual Pursuit Finals

Audit Trail for 15 LISTER, William Final

Laps				
To Go	Stage	Time	Section	Diff +/-
11.5	int	17.690	17.690	+1.851
11.0	lap 1	27.984	10.293	+2.546
10.5	int	37.338	9.354	+2.844
10.0	lap 2	46.553	9.214	+3.279
9.5	int	55.767	9.214	+3.694
9.0	lap 3	1:05.131	9.364	+4.170
8.5	int	1:14.645	9.513	+4.686
8.0	lap 4	1:24.302	9.657	+5.217
7.5	int	1:34.102	9.799	+5.801
7.0	lap 5	1:43.991	9.889	+6.361
6.5	int	1:53.936	9.945	+6.884
6.0	lap 6	2:03.991	10.054	+7.500
5.5	int	2:14.005	10.014	+8.005
5.0	lap 7	2:24.181	10.176	+8.660
4.5	int	2:34.279	10.098	+9.256
4.0	lap 8	2:44.848	10.569	+9.550

1 of 2

05/03/2017 17:56:21













M C1 3km Individual Pursuit Finals

Audit Trail for 15 LISTER, William Final

Approved by the College of Commisaires











LOS ANGELES USA



Men C1 3 km Individual Pursuit

Audit Trail for 13 MENDEZ FERNANDEZ, Juan Jose

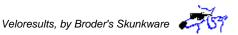
Laps To Go	Stage	Time	Section	Diff +/-
11.5	int	18.155	18.155	+2.764
11.0	lap 1	28.896	10.740	+3.453
10.5	int	38.868	9.972	+4.266
10.0	lap 2	48.670	9.801	+5.144
9.5	int	58.484	9.814	+6.108
9.0	lap 3	1:08.386	9.901	+7.131
8.5	int	1:18.444	10.058	+8.238
8.0	lap 4	1:28.610	10.166	+9.370
7.5	int	1:38.921	10.310	+10.537
7.0	lap 5	1:49.284	10.363	+11.699
6.5	int	1:59.765	10.481	+12.079
6.0	lap 6	2:10.314	10.549	+13.910
5.5	int	2:20.969	10.654	+15.154
5.0	lap 7	2:31.640	10.671	+16.327
4.5	int	2:42.357	10.717	+17.448
4.0	lap 8	2:53.073	10.716	+18.431
3.5	int	3:03.845	10.772	+19.464

Laps				
To Go	Stage	Time	Section	Diff +/-
3.0	lap 9	3:14.658	10.812	+20.500
2.5	int	3:25.508	10.849	+21.537
2.0	lap 10	3:36.301	10.793	+22.521
1.5	int	3:47.073	10.771	+23.509
1.0	lap 11	3:57.765	10.692	+24.416
0.5	int	4:09.557	11.791	+26.394
0.0	FINISH	4:19.296	9.739	+26.437











LOS ANGELES USA



Men C1 3 km Individual Pursuit

Audit Trail for 11 ZIRKL, Andreas

Laps To Go	Stage	Time	Section	Diff +/-
11.5	int	17.845	17.845	+2.454
11.0	lap 1	28.307	10.461	+2.864
10.5	int	38.247	9.940	+3.645
10.0	lap 2	48.178	9.930	+4.652
9.5	int	58.273	10.095	+5.897
9.0	lap 3	1:08.569	10.295	+7.314
8.5	int	1:19.093	10.523	+8.887
8.0	lap 4	1:29.838	10.745	+10.598
7.5	int	1:40.768	10.930	+12.384
7.0	lap 5	1:51.803	11.034	+14.218
6.5	int	2:02.913	11.110	+15.227
6.0	lap 6	2:14.127	11.213	+17.723
5.5	int	2:25.445	11.318	+19.630
5.0	lap 7	2:36.830	11.385	+21.517
4.5	int	2:48.257	11.427	+23.348
4.0	lap 8	2:59.740	11.482	+25.098
3.5	int	3:11.161	11.421	+26.780

Laps				
To Go	Stage	Time	Section	Diff +/-
3.0	lap 9	3:22.574	11.413	+28.416
2.5	int	3:34.036	11.461	+30.065
2.0	lap 10	3:45.473	11.437	+31.693
1.5	int	3:56.875	11.401	+33.311
1.0	lap 11	4:08.165	11.290	+34.816
0.5	int	4:21.037	12.871	+37.874
0.0	FINISH	4:30.441	9.403	+37.582











LOS ANGELES USA



Men C1 3 km Individual Pursuit

Audit Trail for 15 LISTER, William

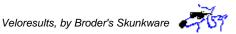
Laps	Stogo	Time	Caption	Diff +/-
To Go	Stage	Time	Section	DIII +/-
11.5	int	18.420	18.420	+3.029
11.0	lap 1	29.163	10.743	+3.720
10.5	int	38.831	9.667	+4.229
10.0	lap 2	48.250	9.418	+4.724
9.5	int	57.649	9.399	+5.273
9.0	lap 3	1:07.007	9.358	+5.752
8.5	int	1:16.477	9.470	+6.271
8.0	lap 4	1:26.060	9.582	+6.820
7.5	int	1:35.791	9.731	+7.407
7.0	lap 5	1:45.566	9.775	+7.981
6.5	int	1:55.436	9.869	+7.750
6.0	lap 6	2:05.333	9.897	+8.929
5.5	int	2:15.258	9.924	+9.443
5.0	lap 7	2:25.236	9.978	+9.923
4.5	int	2:35.166	9.929	+10.257
4.0	lap 8	2:45.074	9.908	+10.432
3.5	int	2:54.976	9.902	+10.595

	Laps To Go	Stage	Time	Section	Diff +/-
•	3.0	lap 9	3:04.883	9.907	+10.725
	2.5	int	3:14.893	10.009	+10.922
	2.0	lap 10	3:24.788	9.894	+11.008
	1.5	int	3:34.798	10.010	+11.234
	1.0	lap 11	3:44.661	9.862	+11.312
	0.5	int	3:54.545	9.884	+11.382
	0.0	FINISH	4:04.412	9.866	+11.553











LOS ANGELES USA



Men C1 3 km Individual Pursuit

Audit Trail for 10 THOMPSON, Darcy

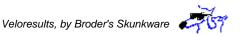
Laps To Go	Stage	Time	Section	Diff +/-
11.5	int	15.391	15.391	+0.000
11.0	lap 1	25.511	10.120	+0.068
10.5	int	35.154	9.642	+0.552
10.0	lap 2	44.691	9.536	+1.165
9.5	int	54.307	9.616	+1.931
9.0	lap 3	1:04.161	9.853	+2.906
8.5	int	1:14.221	10.059	+4.015
8.0	lap 4	1:24.401	10.180	+5.161
7.5	int	1:34.642	10.241	+6.258
7.0	lap 5	1:44.828	10.185	+7.243
6.5	int	1:55.105	10.277	+7.419
6.0	lap 6	2:05.535	10.429	+9.131
5.5	int	2:15.988	10.452	+10.173
5.0	lap 7	2:26.575	10.587	+11.262
4.5	int	2:37.191	10.616	+12.282
4.0	lap 8	2:47.830	10.639	+13.188
3.5	int	2:58.464	10.633	+14.083

Laps				
To Go	Stage	Time	Section	Diff +/-
3.0	lap 9	3:09.103	10.639	+14.945
2.5	int	3:19.693	10.590	+15.722
2.0	lap 10	3:30.183	10.489	+16.403
1.5	int	3:40.591	10.408	+17.027
1.0	lap 11	3:51.019	10.428	+17.670
0.5	int	4:01.446	10.426	+18.283
0.0	FINISH	4:12.022	10.575	+19.163











LOS ANGELES USA



Men C1 3 km Individual Pursuit

Audit Trail for 12 WILSON, Ross

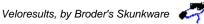
Laps	01	T	0 1	D:((/
To Go	Stage	Time	Section	Diff +/-
11.5	int	15.700	15.700	+0.309
11.0	lap 1	25.443	9.742	+0.000
10.5	int	34.602	9.159	+0.000
10.0	lap 2	43.526	8.923	+0.000
9.5	int	52.376	8.850	+0.000
9.0	lap 3	1:01.255	8.878	+0.000
8.5	int	1:10.206	8.951	+0.000
8.0	lap 4	1:19.240	9.034	+0.000
7.5	int	1:28.384	9.143	+0.000
7.0	lap 5	1:37.585	9.200	+0.000
6.5	int	1:47.686	10.101	+0.000
6.0	lap 6	1:56.404	8.717	+0.000
5.5	int	2:05.815	9.411	+0.000
5.0	lap 7	2:15.313	9.498	+0.000
4.5	int	2:24.909	9.595	+0.000
4.0	lap 8	2:34.642	9.733	+0.000
3.5	int	2:44.381	9.739	+0.000

Laps	Ctoro	Time	O a a Cara	D:# · /
To Go	Stage	Time	Section	Diff +/-
3.0	lap 9	2:54.158	9.776	+0.000
2.5	int	3:03.971	9.813	+0.000
2.0	lap 10	3:13.780	9.808	+0.000
1.5	int	3:23.564	9.783	+0.000
1.0	lap 11	3:33.349	9.784	+0.000
0.5	int	3:43.163	9.814	+0.000
0.0	FINISH	3:52.859	9.695	+0.000











LOS ANGELES USA



Men C1 3 km Individual Pursuit

Audit Trail for 14 KEY, Todd

Laps To Go	Stago	Time	Continu	Diff +/-
10 00	Stage	Tillle	Section	DIII T /-
11.5	int	17.398	17.398	+2.007
11.0	lap 1	28.150	10.751	+2.707
10.5	int	37.932	9.781	+3.330
10.0	lap 2	47.433	9.501	+3.907
9.5	int	56.987	9.553	+4.611
9.0	lap 3	1:06.681	9.694	+5.426
8.5	int	1:16.450	9.768	+6.244
8.0	lap 4	1:26.357	9.906	+7.117
7.5	int	1:36.340	9.982	+7.956
7.0	lap 5	1:46.434	10.094	+8.849
6.5	int	1:57.849	11.414	+10.163
6.0	lap 6	2:06.565	8.715	+10.161
5.5	int	2:16.430	9.864	+10.615
5.0	lap 7	2:26.344	9.914	+11.031
4.5	int	2:36.308	9.963	+11.399
4.0	lap 8	2:46.419	10.111	+11.777
3.5	int	2:56.553	10.133	+12.172

Laps To Go	Stage	Time	Section	Diff +/-
3.0	lap 9	3:06.822	10.269	+12.664
2.5	int	3:17.099	10.276	+13.128
2.0	lap 10	3:27.547	10.448	+13.767
1.5	int	3:38.086	10.538	+14.522
1.0	lap 11	3:48.725	10.639	+15.376
0.5	int	3:59.346	10.621	+16.183
0.0	FINISH	4:10.037	10.690	+17.178















Men C1 3 km Individual Pursuit

Audit Trail for 14 KEY, Todd

Approved by the College of Commisaires











LOS ANGELES USA



Men C1 1 km Time Trial

Audit Trail for 11 ZIRKL, Andreas

Laps To Go	Stage	Time	Section	Diff +/-
10-00	Grage	711110	Occilon	DIII 1/
3.5	int	17.866	17.866	+2.163
3.0	lap 1	28.169	10.303	+2.839
2.5	int	37.746	9.576	+3.406
2.0	lap 2	47.376	9.629	+4.266
1.5	int	57.223	9.847	+5.348
1.0	lap 3	1:07.324	10.101	+6.563
0.5	int	1:17.683	10.358	+7.874
0.0	FINISH	1:28.267	10.584	+9.342











LOS ANGELES USA



Men C1 1 km Time Trial

Audit Trail for 13 MENDEZ FERNANDEZ, Juan Jose

Laps To Go	Stage	Time	Section	Diff +/-
3.5	int	18.221	18.221	+2.518
3.0	lap 1	28.856	10.634	+3.526
2.5	int	38.699	9.843	+4.359
2.0	lap 2	48.442	9.742	+5.332
1.5	int	58.299	9.857	+6.424
1.0	lap 3	1:08.319	10.019	+7.558
0.5	int	1:18.601	10.282	+8.792
0.0	FINISH	1:29.076	10.475	+10.151











LOS ANGELES USA



Men C1 1 km Time Trial

Audit Trail for 14 KEY, Todd

Laps To Go	Stage	Time	Section	Diff +/-
3.5	int	16.823	16.823	+1.120
3.0	lap 1	27.056	10.233	+1.726
2.5	int	36.399	9.342	+2.059
2.0	lap 2	45.592	9.193	+2.482
1.5	int	54.833	9.240	+2.958
1.0	lap 3	1:04.178	9.344	+3.417
0.5	int	1:13.627	9.449	+3.818
0.0	FINISH	1:23.201	9.573	+4.276











LOS ANGELES USA



Men C1 1 km Time Trial

Audit Trail for 15 LISTER, William

Laps				
To Go	Stage	Time	Section	Diff +/-
3.5	int	16.846	16.846	+1.143
3.0	lap 1	26.739	9.892	+1.409
2.5	int	35.963	9.224	+1.623
2.0	lap 2	45.155	9.191	+2.045
1.5	int	54.465	9.310	+2.590
1.0	lap 3	1:03.942	9.476	+3.181
0.5	int	1:13.599	9.657	+3.790
0.0	FINISH	1:23.339	9.739	+4.414











LOS ANGELES USA



Men C1 1 km Time Trial

Audit Trail for 10 THOMPSON, Darcy

Laps				
To Go	Stage	Time	Section	Diff +/-
3.5	int	15.715	15.715	+0.012
3.0	lap 1	25.382	9.667	+0.052
2.5	int	34.492	9.109	+0.152
2.0	lap 2	43.534	9.041	+0.424
1.5	int	52.784	9.250	+0.909
1.0	lap 3	1:02.257	9.472	+1.496
0.5	int	1:12.043	9.785	+2.234
0.0	FINISH	1:21.977	9.934	+3.052











LOS ANGELES USA



Men C1 1 km Time Trial

Audit Trail for 12 WILSON, Ross

Laps To Go	Stage	Time	Section	Diff +/-
3.5	int	15.703	15.703	+0.000
3.0	lap 1	25.330	9.627	+0.000
2.5	int	34.340	9.009	+0.000
2.0	lap 2	43.110	8.770	+0.000
1.5	int	51.875	8.764	+0.000
1.0	lap 3	1:00.761	8.885	+0.000
0.5	int	1:09.809	9.048	+0.000
0.0	FINISH	1:18.925	9.115	+0.000

Approved by

the College of Commisaires













LOS ANGELES USA



Men C2 Individual Pursuit Final

Audit Trail for 26 KAWAMOTO, Shota 3/4

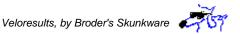
Laps To Go	Stage	Time	Section	Diff +/-
11.5	int	16.831	16.831	+1.427
11.0	lap 1	26.683	9.851	+1.450
10.5	int	35.574	8.891	+1.158
10.0	lap 2	44.314	8.740	+0.890
9.5	int	53.085	8.770	+0.568
9.0	lap 3	1:01.974	8.889	+0.235
8.5	int	1:11.053	9.078	-0.006
8.0	lap 4	1:20.257	9.204	-0.218
7.5	int	1:29.596	9.338	-0.316
7.0	lap 5	1:39.027	9.431	-0.440
6.5	int	1:48.600	9.572	-0.530
6.0	lap 6	1:58.276	9.676	-0.590
5.5	int	2:08.066	9.790	-0.584
5.0	lap 7	2:17.754	9.687	-0.719
4.5	int	2:27.585	9.830	-0.775
4.0	lap 8	2:37.500	9.915	-0.812
3.5	int	2:47.382	9.881	-0.862

Laps				
To Go	Stage	Time	Section	Diff +/-
3.0	lap 9	2:57.206	9.824	-0.935
2.5	int	3:07.084	9.877	-1.010
2.0	lap 10	3:16.978	9.894	-1.225
1.5	int	3:26.954	9.976	-1.367
1.0	lap 11	3:36.871	9.916	-1.640
0.5	int	3:46.830	9.959	-1.841
0.0	FINISH	3:56.662	9.831	-2.291











LOS ANGELES USA



Men C2 Individual Pursuit Final

Audit Trail for

28 GILMUTDINOV, Arslan 3/4

Laps To Go	Stage	Time	Section	Diff +/-
11.5	int	15.404	15.404	-1.427
11.0	lap 1	25.233	9.829	-1.450
10.5	int	34.416	9.183	-1.158
10.0	lap 2	43.424	9.007	-0.890
9.5	int	52.517	9.093	-0.568
9.0	lap 3	1:01.739	9.222	-0.235
8.5	int	1:11.059	9.320	+0.006
8.0	lap 4	1:20.475	9.416	+0.218
7.5	int	1:29.912	9.437	+0.316
7.0	lap 5	1:39.467	9.554	+0.440
6.5	int	1:49.130	9.663	+0.530
6.0	lap 6	1:58.866	9.735	+0.590
5.5	int	2:08.650	9.783	+0.584
5.0	lap 7	2:18.473	9.823	+0.719
4.5	int	2:28.360	9.887	+0.775
4.0	lap 8	2:38.312	9.952	+0.812
3.5	int	2:48.244	9.932	+0.862

Laps				
To Go	Stage	Time	Section	Diff +/-
3.0	lap 9	2:58.141	9.896	+0.935
2.5	int	3:08.094	9.953	+1.010
2.0	lap 10	3:18.203	10.108	+1.225
1.5	int	3:28.321	10.117	+1.367
1.0	lap 11	3:38.511	10.190	+1.640
0.5	int	3:48.671	10.160	+1.841
0.0	FINISH	3:58.953	10.281	+2.291











LOS ANGELES USA



Men C2 Individual Pursuit Final

Audit Trail for 20 CHERNOVE, Tristen Final

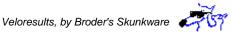
				
Laps To Go	Stage	Time	Section	Diff +/-
11.5	int	15.704	15.704	+1.313
11.0	lap 1	25.039	9.335	+1.052
10.5	int	33.934	8.894	+0.744
10.0	lap 2	42.787	8.853	+0.491
9.5	int	51.683	8.895	+0.269
9.0	lap 3	1:00.549	8.866	-0.056
8.5	int	1:09.553	9.003	-0.310
8.0	lap 4	1:18.545	8.991	-0.692
7.5	int	1:27.572	9.027	-1.059
7.0	lap 5	1:36.625	9.052	-1.515
6.5	int	1:45.812	9.186	-1.833
6.0	lap 6	1:54.973	9.161	-2.234
5.5	int	2:04.266	9.293	-2.498
5.0	lap 7	2:13.469	9.202	-2.968
4.5	int	2:22.744	9.275	-3.357
4.0	lap 8	2:32.011	9.266	-3.792
3.5	int	2:41.422	9.410	-4.096

Laps To Go	Stage	Time	Section	Diff +/-
3.0	lap 9	2:50.783	9.361	-4.541
2.5	int	3:00.178	9.394	-4.942
2.0	lap 10	3:09.625	9.447	-5.302
1.5	int	3:19.107	9.482	-5.594
1.0	lap 11	3:28.506	9.398	-6.050
0.5	int	3:38.070	9.564	-6.331
0.0	FINISH	3:47.424	9.354	-6.880











LOS ANGELES USA



Men C2 Individual Pursuit Final

Audit Trail for 29 KEITH, Aaron Final

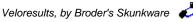
Laps To Go	Stage	Time	Section	Diff +/-
11.5	int	14.391	14.391	-1.313
11.0	lap 1	23.987	9.596	-1.052
10.5	int	33.190	9.202	-0.744
10.0	lap 2	42.296	9.106	-0.491
9.5	int	51.414	9.117	-0.269
9.0	lap 3	1:00.605	9.190	+0.056
8.5	int	1:09.863	9.258	+0.310
8.0	lap 4	1:19.237	9.373	+0.692
7.5	int	1:28.631	9.394	+1.059
7.0	lap 5	1:38.140	9.508	+1.515
6.5	int	1:47.645	9.505	+1.833
6.0	lap 6	1:57.207	9.562	+2.234
5.5	int	2:06.764	9.557	+2.498
5.0	lap 7	2:16.437	9.672	+2.968
4.5	int	2:26.101	9.663	+3.357
4.0	lap 8	2:35.803	9.702	+3.792
3.5	int	2:45.518	9.715	+4.096

Laps				
To Go	Stage	Time	Section	Diff +/-
3.0	lap 9	2:55.324	9.805	+4.541
2.5	int	3:05.120	9.796	+4.942
2.0	lap 10	3:14.927	9.807	+5.302
1.5	int	3:24.701	9.774	+5.594
1.0	lap 11	3:34.556	9.854	+6.050
0.5	int	3:44.401	9.845	+6.331
0.0	FINISH	3:54.304	9.902	+6.880















Men C2 Individual Pursuit Final

Audit Trail for 29 KEITH, Aaron Final

Approved by the College of Commisaires

Veloresults, by Broder's Skunkware



2 of 2

05/03/2017 17:56:44









LOS ANGELES USA



Men C2 3 km Individual Pursuit

Audit Trail for

27 AMIZAZAHAN, Muhammad Adi Ra

Laps	Stogo	Time	Continu	Diff +/-
To Go	Stage	Time	Section	DIII +/-
11.5	int	15.358	15.358	+1.732
11.0	lap 1	25.554	10.196	+3.012
10.5	int	35.276	9.721	+3.680
10.0	lap 2	44.840	9.563	+4.355
9.5	int	54.487	9.647	+5.010
9.0	lap 3	1:04.469	9.981	+5.858
8.5	int	1:14.636	10.167	+6.722
8.0	lap 4	1:25.095	10.458	+7.740
7.5	int	1:35.745	10.650	+8.905
7.0	lap 5	1:46.484	10.738	+10.076
6.5	int	1:57.341	10.857	+11.640
6.0	lap 6	2:08.262	10.921	+13.565
5.5	int	2:19.112	10.849	+15.369
5.0	lap 7	2:30.031	10.918	+17.128
4.5	int	2:40.955	10.924	+17.615
4.0	lap 8	2:51.882	10.926	+19.139
3.5	int	3:02.812	10.930	+20.909

Laps				
To Go	Stage	Time	Section	Diff +/-
3.0	lap 9	3:13.821	11.008	+22.058
2.5	int	3:24.839	11.018	+23.390
2.0	lap 10	3:35.887	11.047	+23.913
1.5	int	3:46.769	10.882	+25.410
1.0	lap 11	3:57.393	10.624	+27.226
0.5	int	4:09.110	11.716	+29.464
0.0	FINISH	4:18.501	9.391	+29.582











LOS ANGELES USA



Men C2 3 km Individual Pursuit

Audit Trail for 25 AIZONO, Kentaro

Laps To Go	Stage	Time	Section	Diff +/-
10 00	Stage	TIITIC	Section	DIII +/-
11.5	int	13.626	13.626	+0.000
11.0	lap 1	22.542	8.916	+0.000
10.5	int	31.596	9.054	+0.000
10.0	lap 2	41.011	9.414	+0.526
9.5	int	50.609	9.598	+1.132
9.0	lap 3	1:00.495	9.885	+1.884
8.5	int	1:10.539	10.044	+2.625
8.0	lap 4	1:20.784	10.245	+3.429
7.5	int	1:31.195	10.411	+4.355
7.0	lap 5	1:41.696	10.501	+5.288
6.5	int	1:52.205	10.508	+6.504
6.0	lap 6	2:02.748	10.542	+8.051
5.5	int	2:13.191	10.443	+9.448
5.0	lap 7	2:23.656	10.465	+10.753
4.5	int	2:34.167	10.510	+10.827
4.0	lap 8	2:44.606	10.439	+11.863
3.5	int	2:55.107	10.501	+13.204

Laps				
To Go	Stage	Time	Section	Diff +/-
3.0	lap 9	3:05.622	10.515	+13.859
2.5	int	3:16.101	10.478	+14.652
2.0	lap 10	3:26.533	10.431	+14.559
1.5	int	3:36.876	10.343	+15.517
1.0	lap 11	3:48.703	11.826	+18.536
0.5	int	3:58.918	10.215	+19.272
0.0	FINISH	4:07.739	8.820	+18.820











LOS ANGELES USA



Men C2 3 km Individual Pursuit

Audit Trail for 26 KAWAMOTO, Shota

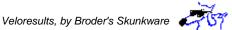
Laps To Go	Stage	Time	Section	Diff +/-
11.5	int	16.738	16.738	+3.112
11.0	lap 1	26.540	9.801	+3.998
10.5	int	35.306	8.766	+3.710
10.0	lap 2	43.840	8.534	+3.355
9.5	int	52.448	8.607	+2.971
9.0	lap 3	1:07.546	15.098	+8.935
8.5	int	1:09.870	2.323	+1.956
8.0	lap 4	1:18.938	9.068	+1.583
7.5	int	1:28.309	9.370	+1.469
7.0	lap 5	1:37.965	9.655	+1.557
6.5	int	1:47.785	9.819	+2.084
6.0	lap 6	1:57.669	9.884	+2.972
5.5	int	2:07.554	9.885	+3.811
5.0	lap 7	2:17.427	9.872	+4.524
4.5	int	2:27.277	9.850	+3.937
4.0	lap 8	2:37.078	9.800	+4.335
3.5	int	2:46.918	9.839	+5.015

	Laps To Go	Stage	Time	Section	Diff +/-
•	3.0	lap 9	2:56.758	9.839	+4.995
	2.5	int	3:06.570	9.812	+5.121
	2.0	lap 10	3:16.374	9.804	+4.400
	1.5	int	3:26.260	9.886	+4.901
	1.0	lap 11	3:36.115	9.854	+5.948
	0.5	int	3:46.008	9.893	+6.362
	0.0	FINISH	3:55.682	9.674	+6.763











LOS ANGELES USA



Men C2 3 km Individual Pursuit

Audit Trail for 24 PAPANGELIS, Nikolaos

Laps To Go	Stage	Time	Section	Diff +/-
11.5	int	19.273	19.273	+5.647
11.0	lap 1	30.510	11.236	+7.968
10.5	int	40.776	10.265	+9.180
10.0	lap 2	50.808	10.032	+10.323
9.5	int	1:00.815	10.007	+11.338
9.0	lap 3	1:10.883	10.068	+12.272
8.5	int	1:20.983	10.100	+13.069
8.0	lap 4	1:31.270	10.286	+13.915
7.5	int	1:41.740	10.470	+14.900
7.0	lap 5	1:52.382	10.642	+15.974
6.5	int	2:03.133	10.751	+17.432
6.0	lap 6	2:13.948	10.815	+19.251
5.5	int	2:24.811	10.863	+21.068
5.0	lap 7	2:35.721	10.909	+22.818
4.5	int	2:46.680	10.959	+23.340
4.0	lap 8	2:57.647	10.966	+24.904
3.5	int	3:08.659	11.012	+26.756

Laps To Go	Stage	Time	Section	Diff +/-
3.0	lap 9	3:19.614	10.955	+27.851
2.5	int	3:30.574	10.959	+29.125
2.0	lap 10	3:41.598	11.024	+29.624
1.5	int	3:52.601	11.002	+31.242
1.0	lap 11	4:03.675	11.074	+33.508
0.5	int	4:14.752	11.076	+35.106
0.0	FINISH	4:25.827	11.075	+36.908











LOS ANGELES USA



Men C2 3 km Individual Pursuit

Audit Trail for 21 KOBLASA, Ivo

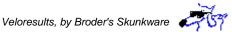
Laps				
To Go	Stage	Time	Section	Diff +/-
11.5	int	13.976	13.976	+0.350
11.0	lap 1	23.037	9.061	+0.495
10.5	int	31.720	8.682	+0.124
10.0	lap 2	40.485	8.764	+0.000
9.5	int	49.477	8.992	+0.000
9.0	lap 3	58.611	9.133	+0.000
8.5	int	1:07.914	9.303	+0.000
8.0	lap 4	1:17.355	9.441	+0.000
7.5	int	1:26.840	9.484	+0.000
7.0	lap 5	1:36.408	9.567	+0.000
6.5	int	1:45.953	9.545	+0.252
6.0	lap 6	1:56.280	10.326	+1.583
5.5	int	2:06.114	9.834	+2.371
5.0	lap 7	2:16.208	10.094	+3.305
4.5	int	2:26.569	10.360	+3.229
4.0	lap 8	2:36.395	9.826	+3.652
3.5	int	2:46.721	10.326	+4.818

Laps To Go	Stage	Time	Section	Diff +/-
3.0	lap 9	2:55.861	9.139	+4.098
2.5	int	3:05.955	10.093	+4.506
2.0	lap 10	3:16.270	10.315	+4.296
1.5	int	3:26.649	10.379	+5.290
1.0	lap 11	3:37.180	10.530	+7.013
0.5	int	3:47.792	10.611	+8.146
0.0	FINISH	3:58.406	10.614	+9.487











LOS ANGELES USA



Men C2 3 km Individual Pursuit

Audit Trail for 23 LACROIX, Francois

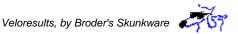
Laps To Go	Stage	Time	Section	Diff +/-
11.5	int	15.866	15.866	+2.240
11.0	lap 1	26.123	10.256	+3.581
10.5	int	36.008	9.885	+4.412
10.0	lap 2	45.874	9.865	+5.389
9.5	int	55.636	9.762	+6.159
9.0	lap 3	1:05.451	9.814	+6.840
8.5	int	1:15.329	9.877	+7.415
8.0	lap 4	1:25.284	9.955	+7.929
7.5	int	1:35.234	9.949	+8.394
7.0	lap 5	1:45.236	10.002	+8.828
6.5	int	1:55.181	9.945	+9.480
6.0	lap 6	2:05.173	9.991	+10.476
5.5	int	2:15.253	10.079	+11.510
5.0	lap 7	2:25.484	10.231	+12.581
4.5	int	2:35.661	10.176	+12.321
4.0	lap 8	2:45.923	10.261	+13.180
3.5	int	2:56.757	10.833	+14.854

Laps To Go	Stage	Time	Section	Diff +/-
3.0	lap 9	3:06.931	10.174	+15.168
2.5	int	3:17.396	10.465	+15.947
2.0	lap 10	3:27.711	10.314	+15.737
1.5	int	3:38.642	10.931	+17.283
1.0	lap 11	3:49.007	10.364	+18.840
0.5	int	3:58.915	9.907	+19.269
0.0	FINISH	4:09.592	10.677	+20.673











LOS ANGELES USA



Men C2 3 km Individual Pursuit

Audit Trail for 28 GILMUTDINOV, Arslan

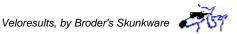
Laps To Go	Stage	Time	Section	Diff +/-
10 00	Stage	Tille	Section	DIII T/-
11.5	int	15.060	15.060	+1.434
11.0	lap 1	24.695	9.634	+2.153
10.5	int	33.811	9.116	+2.215
10.0	lap 2	42.747	8.936	+2.262
9.5	int	51.801	9.053	+2.324
9.0	lap 3	1:00.943	9.142	+2.332
8.5	int	1:10.241	9.298	+2.327
8.0	lap 4	1:19.594	9.353	+2.239
7.5	int	1:29.020	9.425	+2.180
7.0	lap 5	1:38.489	9.469	+2.081
6.5	int	1:48.021	9.531	+2.320
6.0	lap 6	1:57.646	9.624	+2.949
5.5	int	2:07.340	9.694	+3.597
5.0	lap 7	2:17.078	9.738	+4.175
4.5	int	2:26.821	9.743	+3.481
4.0	lap 8	2:36.630	9.808	+3.887
3.5	int	2:46.480	9.850	+4.577

Laps				
To Go	Stage	Time	Section	Diff +/-
3.0	lap 9	2:56.402	9.921	+4.639
2.5	int	3:06.341	9.939	+4.892
2.0	lap 10	3:16.335	9.993	+4.361
1.5	int	3:26.373	10.038	+5.014
1.0	lap 11	3:36.425	10.051	+6.258
0.5	int	3:46.499	10.073	+6.853
0.0	FINISH	3:56.588	10.089	+7.669











LOS ANGELES USA



Men C2 3 km Individual Pursuit

Audit Trail for 29 KEITH, Aaron

Laps To Go	Stage	Time	Section	Diff +/-
10 00	Stage	Tillie	Section	DIII T /-
11.5	int	14.465	14.465	+0.839
11.0	lap 1	24.012	9.547	+1.470
10.5	int	33.116	9.104	+1.520
10.0	lap 2	42.113	8.996	+1.628
9.5	int	51.185	9.072	+1.708
9.0	lap 3	1:00.408	9.223	+1.797
8.5	int	1:09.739	9.330	+1.825
8.0	lap 4	1:19.136	9.397	+1.781
7.5	int	1:28.576	9.439	+1.736
7.0	lap 5	1:38.035	9.459	+1.627
6.5	int	1:47.527	9.491	+1.826
6.0	lap 6	1:57.000	9.473	+2.303
5.5	int	2:06.533	9.532	+2.790
5.0	lap 7	2:16.119	9.586	+3.216
4.5	int	2:25.685	9.566	+2.345
4.0	lap 8	2:35.300	9.614	+2.557
3.5	int	2:44.954	9.653	+3.051

Laps				
To Go	Stage	Time	Section	Diff +/-
3.0	lap 9	2:54.625	9.671	+2.862
2.5	int	3:04.338	9.713	+2.889
2.0	lap 10	3:14.065	9.726	+2.091
1.5	int	3:23.712	9.646	+2.353
1.0	lap 11	3:33.518	9.806	+3.351
0.5	int	3:43.245	9.727	+3.599
0.0	FINISH	3:52.998	9.752	+4.079











LOS ANGELES USA



Men C2 3 km Individual Pursuit

Audit Trail for 20 CHERNOVE, Tristen

Laps To Go	Stago	Time	Costion	Diff +/-
10 G0	Stage	Time	Section	DIII +/-
11.5	int	15.970	15.970	+2.344
11.0	lap 1	25.338	9.368	+2.796
10.5	int	34.027	8.688	+2.431
10.0	lap 2	42.676	8.648	+2.191
9.5	int	51.478	8.802	+2.001
9.0	lap 3	1:00.355	8.877	+1.744
8.5	int	1:09.380	9.025	+1.466
8.0	lap 4	1:18.436	9.055	+1.081
7.5	int	1:27.495	9.059	+0.655
7.0	lap 5	1:36.618	9.123	+0.210
6.5	int	1:45.701	9.082	+0.000
6.0	lap 6	1:54.697	8.996	+0.000
5.5	int	2:03.743	9.046	+0.000
5.0	lap 7	2:12.903	9.159	+0.000
4.5	int	2:23.340	10.437	+0.000
4.0	lap 8	2:32.743	9.403	+0.000
3.5	int	2:41.903	9.160	+0.000

Laps				
To Go	Stage	Time	Section	Diff +/-
3.0	lap 9	2:51.763	9.859	+0.000
2.5	int	3:01.449	9.686	+0.000
2.0	lap 10	3:11.974	10.524	+0.000
1.5	int	3:21.359	9.384	+0.000
1.0	lap 11	3:30.167	8.808	+0.000
0.5	int	3:39.646	9.478	+0.000
0.0	FINISH	3:48.919	9.273	+0.000











LOS ANGELES USA



Men C2 3 km Individual Pursuit

Audit Trail for 22 ECKHARD TIO, Maurice Far

Laps To Go	Stogo	Time	Continu	Diff +/-
10 G0	Stage	rime	Section	DIII +/-
11.5	int	16.519	16.519	+2.893
11.0	lap 1	26.481	9.962	+3.939
10.5	int	36.062	9.580	+4.466
10.0	lap 2	45.488	9.426	+5.003
9.5	int	54.889	9.401	+5.412
9.0	lap 3	1:04.368	9.478	+5.757
8.5	int	1:13.922	9.553	+6.008
8.0	lap 4	1:23.521	9.599	+6.166
7.5	int	1:33.142	9.621	+6.302
7.0	lap 5	1:42.825	9.682	+6.417
6.5	int	1:52.534	9.708	+6.833
6.0	lap 6	2:02.267	9.733	+7.570
5.5	int	2:11.965	9.698	+8.222
5.0	lap 7	2:21.683	9.717	+8.780
4.5	int	2:31.439	9.756	+8.099
4.0	lap 8	2:41.279	9.840	+8.536
3.5	int	2:51.062	9.782	+9.159

	Laps To Go	Stage	Time	Section	Diff +/-
•	3.0	lap 9	3:00.889	9.827	+9.126
	2.5	int	3:10.732	9.843	+9.283
	2.0	lap 10	3:20.646	9.913	+8.672
	1.5	int	3:31.587	10.941	+10.228
	1.0	lap 11	3:40.395	8.807	+10.228
	0.5	int	3:50.121	9.725	+10.475
	0.0	FINISH	3:59.980	9.859	+11.061















Men C2 3 km Individual Pursuit

Audit Trail for 22 ECKHARD TIO, Maurice Far

Approved by the College of Commisaires











LOS ANGELES USA



Men C2 1 km Time Trial

Audit Trail for 27 AMIZAZAHAN, Muhammad Adi Ra

Laps				
To Go	Stage	Time	Section	Diff +/-
3.5	int	14.403	14.403	+0.938
3.0	lap 1	23.912	9.509	+1.776
2.5	int	32.985	9.072	+2.475
2.0	lap 2	42.164	9.178	+3.067
1.5	int	51.749	9.585	+3.653
1.0	lap 3	1:01.779	10.029	+4.813
0.5	int	1:12.130	10.351	+6.262
0.0	FINISH	1:22.807	10.676	+7.802











LOS ANGELES USA



Men C2 1 km Time Trial

Audit Trail for 24 PAPANGELIS, Nikolaos

Laps				
To Go	Stage	Time	Section	Diff +/-
3.5	int	19.047	19.047	+5.582
3.0	lap 1	30.086	11.039	+7.950
2.5	int	40.078	9.991	+9.568
2.0	lap 2	49.934	9.856	+10.837
1.5	int	1:00.162	10.228	+12.066
1.0	lap 3	1:10.912	10.749	+13.946
0.5	int	1:22.175	11.262	+16.307
0.0	FINISH	1:33.755	11.580	+18.750











LOS ANGELES USA



Men C2 1 km Time Trial

Audit Trail for 25 AIZONO, Kentaro

Laps				
To Go	Stage	Time	Section	Diff +/-
3.5	int	13.465	13.465	+0.000
3.0	lap 1	22.136	8.670	+0.000
2.5	int	30.510	8.374	+0.000
2.0	lap 2	39.097	8.587	+0.000
1.5	int	48.096	8.999	+0.000
1.0	lap 3	57.626	9.530	+0.660
0.5	int	1:07.508	9.882	+1.640
0.0	FINISH	1:17.612	10.104	+2.607











LOS ANGELES USA



Men C2 1 km Time Trial

Audit Trail for 22 ECKHARD TIO, Maurice Far

Laps To Go	Stage	Time	Section	Diff +/-
3.5	int	16.459	16.459	+2.994
3.0	lap 1	26.543	10.084	+4.407
2.5	int	36.217	9.673	+5.707
2.0	lap 2	45.666	9.449	+6.569
1.5	int	55.137	9.470	+7.041
1.0	lap 3	1:04.645	9.508	+7.679
0.5	int	1:14.205	9.559	+8.337
0.0	FINISH	1:23.808	9.602	+8.803











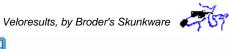
LOS ANGELES USA



Men C2 1 km Time Trial

Audit Trail for 26 KAWAMOTO, Shota

Laps				
To Go	Stage	Time	Section	Diff +/-
3.5	int	16.877	16.877	+3.412
3.0	lap 1	26.476	9.599	+4.340
2.5	int	35.173	8.697	+4.663
2.0	lap 2	43.702	8.529	+4.605
1.5	int	52.364	8.661	+4.268
1.0	lap 3	1:01.179	8.814	+4.213
0.5	int	1:10.231	9.052	+4.363
0.0	FINISH	1:19.381	9.150	+4.376









LOS ANGELES USA



Men C2 1 km Time Trial

Audit Trail for 23 LACROIX, Francois

Laps				
To Go	Stage	Time	Section	Diff +/-
3.5	int	15.130	15.130	+1.665
3.0	lap 1	24.632	9.501	+2.496
2.5	int	33.835	9.203	+3.325
2.0	lap 2	43.019	9.184	+3.922
1.5	int	52.396	9.376	+4.300
1.0	lap 3	1:01.931	9.535	+4.965
0.5	int	1:11.696	9.764	+5.828
0.0	FINISH	1:21.659	9.963	+6.654











LOS ANGELES USA



Men C2 1 km Time Trial

Audit Trail for 29 KEITH, Aaron

Laps				
To Go	Stage	Time	Section	Diff +/-
3.5	int	14.228	14.228	+0.763
3.0	lap 1	23.600	9.372	+1.464
2.5	int	32.596	8.995	+2.086
2.0	lap 2	41.508	8.912	+2.411
1.5	int	50.527	9.018	+2.431
1.0	lap 3	59.695	9.168	+2.729
0.5	int	1:08.993	9.298	+3.125
0.0	FINISH	1:18.416	9.423	+3.411











LOS ANGELES USA



Men C2 1 km Time Trial

Audit Trail for 21 KOBLASA, Ivo

Laps To Go	Stage	Time	Section	Diff +/-
3.5	int	14.338	14.338	+0.873
3.0	lap 1	23.178	8.840	+1.042
2.5	int	31.747	8.568	+1.237
2.0	lap 2	40.482	8.734	+1.385
1.5	int	49.469	8.987	+1.373
1.0	lap 3	58.761	9.291	+1.795
0.5	int	1:08.290	9.529	+2.422
0.0	FINISH	1:17.912	9.622	+2.907











LOS ANGELES USA

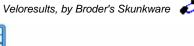


Men C2 1 km Time Trial

Audit Trail for 28 GILMUTDINOV, Arslan

Laps To Go	Stage	Time	Section	Diff +/-
3.5	int	14.982	14.982	+1.517
3.0	lap 1	24.226	9.243	+2.090
2.5	int	32.981	8.755	+2.471
2.0	lap 2	41.673	8.692	+2.576
1.5	int	50.528	8.854	+2.432
1.0	lap 3	59.578	9.049	+2.612
0.5	int	1:08.886	9.308	+3.018
0.0	FINISH	1:18.359	9.473	+3.354











LOS ANGELES USA



Men C2 1 km Time Trial

Audit Trail for 20 CHERNOVE, Tristen

Laps To Go	Stage	Time	Section	Diff +/-
3.5	int	14.742	14.742	+1.277
3.0	lap 1	23.452	8.709	+1.316
2.5	int	31.718	8.266	+1.208
2.0	lap 2	39.963	8.245	+0.866
1.5	int	48.390	8.426	+0.294
1.0	lap 3	56.966	8.576	+0.000
0.5	int	1:05.868	8.902	+0.000
0.0	FINISH	1:15.005	9.136	+0.000

Approved by

the College of Commisaires













LOS ANGELES USA



Men C3 Individual Pursuit 3km Final

Audit Trail for 42 SCHELFHOUT, Diederick 3/4

Laps				
To Go	Stage	Time	Section	Diff +/-
11.5	int	14.546	14.546	+0.076
11.0	lap 1	23.363	8.817	-0.673
10.5	int	31.951	8.587	-1.308
10.0	lap 2	40.477	8.526	-1.920
9.5	int	49.019	8.541	-2.482
9.0	lap 3	57.624	8.604	-2.998
8.5	int	1:06.375	8.750	-3.343
8.0	lap 4	1:15.132	8.757	-3.739
7.5	int	1:23.898	8.765	-4.137
7.0	lap 5	1:32.720	8.822	-4.469
6.5	int	1:41.606	8.886	-4.729
6.0	lap 6	1:50.551	8.944	-5.040
5.5	int	1:59.573	9.022	-5.295
5.0	lap 7	2:08.647	9.073	-5.454
4.5	int	2:17.796	9.149	-5.533
4.0	lap 8	2:26.994	9.197	-5.666
3.5	int	2:36.238	9.243	-5.734

Laps				
To Go	Stage	Time	Section	Diff +/-
3.0	lap 9	2:45.469	9.231	-6.040
2.5	int	2:54.771	9.302	-6.392
2.0	lap 10	3:04.118	9.346	-6.851
1.5	int	3:13.548	9.429	-7.239
1.0	lap 11	3:23.076	9.527	-7.720
0.5	int	3:32.726	9.650	-7.995
0.0	FINISH	3:42.537	9.810	-8.205











LOS ANGELES USA



Men C3 Individual Pursuit 3km Final

Audit Trail for

44 SANTAS ASENSIO, Eduardo 3/4

Laps To Go	Stage	Time	Section	Diff +/-
11.5	int	14.470	14.470	-0.076
11.0	lap 1	24.036	9.566	+0.673
10.5	int	33.259	9.222	+1.308
10.0	lap 2	42.397	9.138	+1.920
9.5	int	51.501	9.103	+2.482
9.0	lap 3	1:00.622	9.121	+2.998
8.5	int	1:09.718	9.095	+3.343
8.0	lap 4	1:18.871	9.153	+3.739
7.5	int	1:28.035	9.163	+4.137
7.0	lap 5	1:37.189	9.153	+4.469
6.5	int	1:46.335	9.146	+4.729
6.0	lap 6	1:55.591	9.256	+5.040
5.5	int	2:04.868	9.276	+5.295
5.0	lap 7	2:14.101	9.232	+5.454
4.5	int	2:23.329	9.228	+5.533
4.0	lap 8	2:32.660	9.330	+5.666
3.5	int	2:41.972	9.311	+5.734

Laps				
To Go	Stage	Time	Section	Diff +/-
3.0	lap 9	2:51.509	9.537	+6.040
2.5	int	3:01.163	9.654	+6.392
2.0	lap 10	3:10.969	9.805	+6.851
1.5	int	3:20.787	9.818	+7.239
1.0	lap 11	3:30.796	10.008	+7.720
0.5	int	3:40.721	9.925	+7.995
0.0	FINISH	3:50.742	10.020	+8.205











LOS ANGELES USA



Men C3 Individual Pursuit 3km Final

Audit Trail for 40 NICHOLAS, David Final

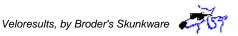
Laps				
To Go	Stage	Time	Section	Diff +/-
11.5	int	14.679	14.679	-0.510
11.0	lap 1	23.506	8.826	-0.726
10.5	int	32.045	8.539	-0.466
10.0	lap 2	40.542	8.496	-0.025
9.5	int	49.056	8.514	+0.432
9.0	lap 3	57.537	8.480	+0.745
8.5	int	1:06.065	8.527	+0.947
8.0	lap 4	1:14.598	8.533	+0.959
7.5	int	1:23.169	8.571	+0.878
7.0	lap 5	1:31.754	8.585	+0.606
6.5	int	1:40.469	8.714	+0.320
6.0	lap 6	1:49.193	8.723	-0.033
5.5	int	1:57.935	8.741	-0.502
5.0	lap 7	2:06.707	8.772	-1.045
4.5	int	2:15.518	8.811	-1.410
4.0	lap 8	2:24.260	8.741	-1.836
3.5	int	2:33.059	8.799	-2.184

Laps To Go	Stage	Time	Section	Diff +/-
3.0	lap 9	2:41.851	8.791	-2.512
2.5	int	2:50.671	8.820	-2.790
2.0	lap 10	2:59.520	8.849	-3.143
1.5	int	3:08.392	8.871	-3.506
1.0	lap 11	3:17.345	8.953	-3.649
0.5	int	3:26.346	9.001	-3.645
0.0	FINISH	3:35.425	9.079	-3.800











2017 PARA-CYCLING TRACK WORLD CHAMPIONSHIPS LOS ANGELES USA



Men C3 Individual Pursuit 3km Final

Audit Trail for

49 BERENYI, Joseph Final

Laps To Go	Stage	Time	Section	Diff +/-
11.5	int	15.189	15.189	+0.510
11.0	lap 1	24.232	9.043	+0.726
10.5	int	32.511	8.279	+0.466
10.0	lap 2	40.567	8.056	+0.025
9.5	int	48.624	8.056	-0.432
9.0	lap 3	56.792	8.168	-0.745
8.5	int	1:05.118	8.325	-0.947
8.0	lap 4	1:13.639	8.520	-0.959
7.5	int	1:22.291	8.652	-0.878
7.0	lap 5	1:31.148	8.857	-0.606
6.5	int	1:40.149	9.000	-0.320
6.0	lap 6	1:49.226	9.077	+0.033
5.5	int	1:58.437	9.210	+0.502
5.0	lap 7	2:07.752	9.314	+1.045
4.5	int	2:16.928	9.176	+1.410
4.0	lap 8	2:26.096	9.167	+1.836
3.5	int	2:35.243	9.146	+2.184

Laps				
To Go	Stage	Time	Section	Diff +/-
3.0	lap 9	2:44.363	9.120	+2.512
2.5	int	2:53.461	9.097	+2.790
2.0	lap 10	3:02.663	9.202	+3.143
1.5	int	3:11.898	9.234	+3.506
1.0	lap 11	3:20.994	9.095	+3.649
0.5	int	3:29.991	8.997	+3.645
0.0	FINISH	3:39.225	9.233	+3.800

1 of 2 05/03/2017 17:57:09















Men C3 Individual Pursuit 3km Final

Audit Trail for 49 BERENYI, Joseph Final

Approved by the College of Commisaires











LOS ANGELES USA



Men C3 3 km Individual Pursuit Qualification

Audit Trail for 45 MOHAMAD SYAZWAN, Roshdi

Laps To Go	Stage	Time	Section	Diff +/-
10 00	Stage	Tillie	Section	DIII T /-
11.5	int	17.851	17.851	+3.439
11.0	lap 1	29.183	11.332	+5.660
10.5	int	39.878	10.694	+8.226
10.0	lap 2	50.443	10.565	+10.786
9.5	int	1:01.099	10.656	+13.371
9.0	lap 3	1:11.912	10.813	+16.033
8.5	int	1:22.707	10.795	+18.502
8.0	lap 4	1:33.555	10.848	+20.844
7.5	int	1:44.513	10.957	+23.137
7.0	lap 5	1:55.557	11.044	+25.447
6.5	int	2:06.696	11.138	+27.872
6.0	lap 6	2:17.913	11.217	+30.414
5.5	int	2:29.293	11.379	+32.993
5.0	lap 7	2:40.788	11.495	+35.608
4.5	int	2:52.424	11.635	+38.238
4.0	lap 8	3:04.054	11.629	+40.271
3.5	int	3:15.685	11.631	+42.761

Laps				
To Go	Stage	Time	Section	Diff +/-
3.0	lap 9	3:27.305	11.619	+45.953
2.5	int	3:38.836	11.531	+48.839
2.0	lap 10	3:50.312	11.475	+51.736
1.5	int	4:01.790	11.477	+54.670
1.0	lap 11	4:13.244	11.453	+57.518
0.5	int	4:24.581	11.337	+1:00.213
0.0	FINISH	4:35.707	11.126	+1:02.554











LOS ANGELES USA



Men C3 3 km Individual Pursuit Qualification

Audit Trail for 42 SCHELFHOUT, Diederick

Laps To Go	Stage	Time	Section	Diff +/-
11.5	int	14.879	14.879	+0.467
11.0	lap 1	23.754	8.875	+0.231
10.5	int	32.272	8.517	+0.620
10.0	lap 2	40.717	8.445	+1.060
9.5	int	49.265	8.547	+1.537
9.0	lap 3	57.839	8.574	+1.960
8.5	int	1:06.511	8.672	+2.306
8.0	lap 4	1:15.285	8.773	+2.574
7.5	int	1:24.132	8.847	+2.756
7.0	lap 5	1:36.755	12.623	+6.645
6.5	int	1:42.192	5.436	+3.368
6.0	lap 6	1:51.069	8.877	+3.570
5.5	int	1:59.992	8.922	+3.692
5.0	lap 7	2:08.988	8.996	+3.808
4.5	int	2:18.000	9.012	+3.814
4.0	lap 8	2:27.067	9.067	+3.284
3.5	int	2:36.244	9.176	+3.320

Laps				
To Go	Stage	Time	Section	Diff +/-
3.0	lap 9	2:45.459	9.215	+4.107
2.5	int	2:54.760	9.301	+4.763
2.0	lap 10	3:04.106	9.346	+5.530
1.5	int	3:13.512	9.406	+6.392
1.0	lap 11	3:22.931	9.418	+7.205
0.5	int	3:32.389	9.458	+8.021
0.0	FINISH	3:41.912	9.522	+8.759











LOS ANGELES USA



Men C3 3 km Individual Pursuit Qualification

Audit Trail for 46 ODENDAAL, Juan

Laps To Go	Stage	Time	Section	Diff +/-
11.5	int	15.494	15.494	+1.082
11.0	lap 1	25.302	9.807	+1.779
10.5	int	34.595	9.293	+2.943
10.0	lap 2	43.964	9.369	+4.307
9.5	int	53.430	9.465	+5.702
9.0	lap 3	1:02.925	9.495	+7.046
8.5	int	1:12.576	9.650	+8.371
8.0	lap 4	1:22.450	9.874	+9.739
7.5	int	1:32.543	10.092	+11.167
7.0	lap 5	1:42.801	10.258	+12.691
6.5	int	1:53.002	10.201	+14.178
6.0	lap 6	2:03.288	10.285	+15.789
5.5	int	2:13.674	10.385	+17.374
5.0	lap 7	2:24.191	10.517	+19.011
4.5	int	2:34.818	10.627	+20.632
4.0	lap 8	2:45.598	10.779	+21.815
3.5	int	2:56.389	10.791	+23.465

Laps					
To Go	Stage	Time	Section	Diff +/-	
3.0	lap 9	3:07.203	10.813	+25.851	
2.5	int	3:17.952	10.749	+27.955	
2.0	lap 10	3:28.737	10.785	+30.161	
1.5	int	3:39.577	10.839	+32.457	
1.0	lap 11	3:50.417	10.839	+34.691	
0.5	int	4:01.199	10.782	+36.831	
0.0	FINISH	4:11.723	10.523	+38.570	











LOS ANGELES USA



Men C3 3 km Individual Pursuit Qualification

Audit Trail for 40 NICHOLAS, David

Laps To Go	Stago	Time	Costion	Diff +/-
10 00	Stage	Time	Section	DIII T /-
11.5	int	14.608	14.608	+0.196
11.0	lap 1	23.608	8.999	+0.085
10.5	int	32.238	8.630	+0.586
10.0	lap 2	40.832	8.593	+1.175
9.5	int	49.384	8.552	+1.656
9.0	lap 3	57.929	8.545	+2.050
8.5	int	1:06.511	8.582	+2.306
8.0	lap 4	1:15.134	8.622	+2.423
7.5	int	1:23.823	8.688	+2.447
7.0	lap 5	1:32.523	8.700	+2.413
6.5	int	1:41.154	8.630	+2.330
6.0	lap 6	1:49.755	8.601	+2.256
5.5	int	1:58.397	8.642	+2.097
5.0	lap 7	2:07.037	8.640	+1.857
4.5	int	2:15.654	8.616	+1.468
4.0	lap 8	2:24.871	9.217	+1.088
3.5	int	2:32.924	8.053	+0.000

Laps		_ .		D://
To Go	Stage	Time	Section	Diff +/-
3.0	lap 9	2:41.443	8.518	+0.091
2.5	int	2:49.997	8.553	+0.000
2.0	lap 10	2:58.576	8.578	+0.000
1.5	int	3:07.120	8.544	+0.000
1.0	lap 11	3:15.726	8.605	+0.000
0.5	int	3:24.368	8.641	+0.000
0.0	FINISH	3:33.153	8.785	+0.000











LOS ANGELES USA



Men C3 3 km Individual Pursuit Qualification

Audit Trail for 44 SANTAS ASENSIO, Eduardo

Laps To Go	Stage	Time	Section	Diff +/-
10 G0	Stage	Tillie	Section	DIII T /-
11.5	int	14.412	14.412	+0.000
11.0	lap 1	23.788	9.375	+0.265
10.5	int	33.065	9.276	+1.413
10.0	lap 2	42.355	9.290	+2.698
9.5	int	51.606	9.250	+3.878
9.0	lap 3	1:00.815	9.208	+4.936
8.5	int	1:10.031	9.216	+5.826
8.0	lap 4	1:19.270	9.239	+6.559
7.5	int	1:28.555	9.285	+7.179
7.0	lap 5	1:37.831	9.275	+7.721
6.5	int	1:47.055	9.224	+8.231
6.0	lap 6	1:56.229	9.173	+8.730
5.5	int	2:05.334	9.105	+9.034
5.0	lap 7	2:14.516	9.182	+9.336
4.5	int	2:23.998	9.481	+9.812
4.0	lap 8	2:35.714	11.715	+11.931
3.5	int	2:42.079	6.365	+9.155

Laps				
To Go	Stage	Time	Section	Diff +/-
3.0	lap 9	2:50.618	8.539	+9.266
2.5	int	3:00.668	10.049	+10.671
2.0	lap 10	3:08.846	8.177	+10.270
1.5	int	3:16.475	7.629	+9.355
1.0	lap 11	3:25.460	8.984	+9.734
0.5	int	3:34.392	8.931	+10.024
0.0	FINISH	3:43.381	8.988	+10.228

1 of 1 05/03/2017 17:45:27











LOS ANGELES USA



Men C3 3 km Individual Pursuit Qualification

Audit Trail for 49 BERENYI, Joseph

Laps				
To Go	Stage	Time	Section	Diff +/-
11.5	int	14.784	14.784	+0.372
11.0	lap 1	23.523	8.738	+0.000
10.5	int	31.652	8.129	+0.000
10.0	lap 2	39.657	8.005	+0.000
9.5	int	47.728	8.070	+0.000
9.0	lap 3	55.879	8.150	+0.000
8.5	int	1:04.205	8.326	+0.000
8.0	lap 4	1:12.711	8.505	+0.000
7.5	int	1:21.376	8.665	+0.000
7.0	lap 5	1:30.110	8.734	+0.000
6.5	int	1:38.824	8.713	+0.000
6.0	lap 6	1:47.499	8.674	+0.000
5.5	int	1:56.300	8.801	+0.000
5.0	lap 7	2:05.180	8.880	+0.000
4.5	int	2:14.186	9.005	+0.000
4.0	lap 8	2:23.783	9.597	+0.000
3.5	int	2:33.323	9.539	+0.399

Ξ.					
	Laps To Go	Stage	Time	Section	Diff +/-
	3.0	lap 9	2:41.352	8.029	+0.000
	2.5	int	2:50.204	8.851	+0.207
	2.0	lap 10	2:59.124	8.920	+0.548
	1.5	int	3:08.199	9.075	+1.079
	1.0	lap 11	3:17.346	9.147	+1.620
	0.5	int	3:26.616	9.270	+2.248
	0.0	FINISH	3:35.887	9.270	+2.734

1 of 1 05/03/2017 17:45:27











LOS ANGELES USA



Men C3 3 km Individual Pursuit Qualification

Audit Trail for 48 OBYDENNOV, Alexsey

			<u> </u>	<u> </u>
Laps To Go	Stage	Time	Section	Diff +/-
11.5	int	14.956	14.956	+0.544
11.0	lap 1	23.635	8.678	+0.112
10.5	int	32.086	8.451	+0.434
10.0	lap 2	40.728	8.641	+1.071
9.5	int	49.433	8.704	+1.705
9.0	lap 3	58.307	8.874	+2.428
8.5	int	1:07.431	9.123	+3.226
8.0	lap 4	1:16.717	9.286	+4.006
7.5	int	1:26.023	9.306	+4.647
7.0	lap 5	1:35.441	9.417	+5.331
6.5	int	1:44.823	9.382	+5.999
6.0	lap 6	1:54.383	9.559	+6.884
5.5	int	2:03.946	9.562	+7.646
5.0	lap 7	2:13.520	9.574	+8.340
4.5	int	2:22.955	9.434	+8.769
4.0	lap 8	2:32.467	9.512	+8.684
3.5	int	2:41.869	9.402	+8.945

•	,				
	Laps To Go	Stage	Time	Section	Diff +/-
	3.0	lap 9	2:51.124	9.254	+9.772
	2.5	int	3:00.267	9.142	+10.270
	2.0	lap 10	3:09.493	9.226	+10.917
	1.5	int	3:18.677	9.184	+11.557
	1.0	lap 11	3:27.929	9.251	+12.203
	0.5	int	3:37.222	9.293	+12.854
	0.0	FINISH	3:46.647	9.425	+13.494

1 of 2 05/03/2017 17:45:27















Men C3 3 km Individual Pursuit Qualification

Audit Trail for 48 OBYDENNOV, Alexsey

Approved by

the College of Commisaires











LOS ANGELES USA



Men C3 1 km Time Trial

Audit Trail for 45 MOHAMAD SYAZWAN, Roshdi

Laps				
To Go	Stage	Time	Section	Diff +/-
3.5	int	15.592	15.592	+2.284
3.0	lap 1	25.315	9.723	+3.826
2.5	int	34.516	9.201	+5.260
2.0	lap 2	43.645	9.129	+6.493
1.5	int	53.172	9.527	+8.107
1.0	lap 3	1:03.304	10.131	+10.405
0.5	int	1:14.036	10.731	+13.056
0.0	FINISH	1:25.059	11.023	+15.763











LOS ANGELES USA

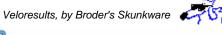


Men C3 1 km Time Trial

Audit Trail for 46 ODENDAAL, Juan

Laps				
To Go	Stage	Time	Section	Diff +/-
3.5	int	15.089	15.089	+1.781
3.0	lap 1	24.605	9.516	+3.116
2.5	int	33.721	9.116	+4.465
2.0	lap 2	42.901	9.179	+5.749
1.5	int	52.230	9.329	+7.165
1.0	lap 3	1:01.742	9.511	+8.843
0.5	int	1:11.478	9.736	+10.498
0.0	FINISH	1:21.318	9.840	+12.022













LOS ANGELES USA



Men C3 1 km Time Trial

Audit Trail for 43 GRANADOS ALKORTA, Amador

Laps To Go	Stage	Time	Section	Diff +/-
3.5	int	13.333	13.333	+0.025
3.0	lap 1	21.816	8.482	+0.327
2.5	int	30.172	8.356	+0.916
2.0	lap 2	38.791	8.618	+1.639
1.5	int	47.950	9.159	+2.885
1.0	lap 3	57.566	9.615	+4.667
0.5	int	1:07.603	10.037	+6.623
0.0	FINISH	1:18.079	10.475	+8.783









LOS ANGELES USA

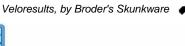


Men C3 1 km Time Trial

Audit Trail for 50 KIMBALL, Jason

Laps				
To Go	Stage	Time	Section	Diff +/-
3.5	int	13.468	13.468	+0.160
3.0	lap 1	21.489	8.021	+0.000
2.5	int	29.256	7.766	+0.000
2.0	lap 2	37.152	7.896	+0.000
1.5	int	45.316	8.164	+0.251
1.0	lap 3	53.796	8.479	+0.897
0.5	int	1:02.594	8.798	+1.614
0.0	FINISH	1:11.634	9.039	+2.338











LOS ANGELES USA



Men C3 1 km Time Trial

Audit Trail for 42 SCHELFHOUT, Diederick

Laps To Go	Stage	Time	Coation	Diff +/-
10 00	Slage	Tillie	Section	DIII T/-
3.5	int	14.437	14.437	+1.129
3.0	lap 1	22.832	8.395	+1.343
2.5	int	30.811	7.979	+1.555
2.0	lap 2	38.726	7.914	+1.574
1.5	int	46.791	8.064	+1.726
1.0	lap 3	54.978	8.187	+2.079
0.5	int	1:03.316	8.337	+2.336
0.0	FINISH	1:11.850	8.534	+2.554





1 of 1









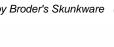
LOS ANGELES USA



Men C3 1 km Time Trial

Audit Trail for 41 BOSMANS, Kris

Laps				
To Go	Stage	Time	Section	Diff +/-
3.5	int	14.637	14.637	+1.329
3.0	lap 1	23.067	8.429	+1.578
2.5	int	31.148	8.080	+1.892
2.0	lap 2	39.204	8.056	+2.052
1.5	int	47.301	8.097	+2.236
1.0	lap 3	55.398	8.097	+2.499
0.5	int	1:03.565	8.166	+2.585
0.0	FINISH	1:11.836	8.271	+2.540











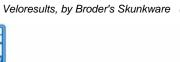
LOS ANGELES USA



Men C3 1 km Time Trial

Audit Trail for 40 NICHOLAS, David

Laps				
To Go	Stage	Time	Section	Diff +/-
3.5	int	13.926	13.926	+0.618
3.0	lap 1	22.253	8.327	+0.764
2.5	int	30.218	7.964	+0.962
2.0	lap 2	38.109	7.891	+0.957
1.5	int	46.111	8.002	+1.046
1.0	lap 3	54.228	8.116	+1.329
0.5	int	1:02.372	8.144	+1.392
0.0	FINISH	1:10.622	8.250	+1.326











LOS ANGELES USA



Men C3 1 km Time Trial

Audit Trail for 44 SANTAS ASENSIO, Eduardo

Laps				
To Go	Stage	Time	Section	Diff +/-
3.5	int	13.423	13.423	+0.115
3.0	lap 1	21.894	8.470	+0.405
2.5	int	29.882	7.988	+0.626
2.0	lap 2	37.841	7.959	+0.689
1.5	int	45.983	8.141	+0.918
1.0	lap 3	54.499	8.516	+1.600
0.5	int	1:03.425	8.925	+2.445
0.0	FINISH	1:12.637	9.212	+3.341











LOS ANGELES USA



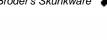
Men C3 1 km Time Trial

Audit Trail for 47 BATUKOV, Sergei

Laps To Go	Stage	Time	Section	Diff +/-
3.5	int	13.308	13.308	+0.000
3.0	lap 1	21.758	8.449	+0.269
2.5	int	29.945	8.187	+0.689
2.0	lap 2	38.104	8.159	+0.952
1.5	int	46.348	8.243	+1.283
1.0	lap 3	54.817	8.469	+1.918
0.5	int	1:03.535	8.718	+2.555
0.0	FINISH	1:12.423	8.888	+3.127

05/03/2017 17:43:52











LOS ANGELES USA



Men C3 1 km Time Trial

Audit Trail for 48 OBYDENNOV, Alexsey

Laps				
To Go	Stage	Time	Section	Diff +/-
3.5	int	14.406	14.406	+1.098
3.0	lap 1	22.511	8.105	+1.022
2.5	int	30.158	7.647	+0.902
2.0	lap 2	37.847	7.688	+0.695
1.5	int	45.723	7.876	+0.658
1.0	lap 3	53.975	8.252	+1.076
0.5	int	1:02.568	8.592	+1.588
0.0	FINISH	1:11.551	8.982	+2.255









LOS ANGELES USA



Men C3 1 km Time Trial

Audit Trail for 49 BERENYI, Joseph

Laps	Ctoro	Time	Castian	Diff ./
To Go	Stage	Time	Section	Diff +/-
3.5	int	14.010	14.010	+0.702
3.0	lap 1	22.331	8.320	+0.842
2.5	int	29.954	7.622	+0.698
2.0	lap 2	37.427	7.473	+0.275
1.5	int	45.065	7.637	+0.000
1.0	lap 3	52.899	7.834	+0.000
0.5	int	1:00.980	8.081	+0.000
0.0	FINISH	1:09.296	8.315	+0.000

Approved by

the College of Commisaires











LOS ANGELES LOSA



Men C4 lp Final

Audit Trail for 67 PUDOV, Sergei 3/4

Laps To Go	Stage	Time	Section	Diff +/-
15.5	int	13.605	13.605	-0.701
15.0	lap 1	22.373	8.768	-1.051
14.5	int	31.083	8.709	-1.257
14.0	lap 2	40.007	8.923	-1.137
13.5	int	48.953	8.946	-0.950
13.0	lap 3	57.916	8.963	-0.803
12.5	int	1:06.907	8.990	-0.603
12.0	lap 4	1:15.951	9.044	-0.415
11.5	int	1:24.965	9.013	-0.262
11.0	lap 5	1:33.967	9.001	-0.152
10.5	int	1:42.989	9.022	-0.091
10.0	lap 6	1:52.002	9.013	-0.080
9.5	int	2:01.010	9.008	-0.080
9.0	lap 7	2:10.105	9.094	-0.056
8.5	int	2:19.152	9.046	-0.082
8.0	lap 8	2:28.270	9.118	-0.082
7.5	int	2:37.395	9.125	-0.036

Laps To Go	Stage	Time	Section	Diff +/-
7.0	lap 9	2:46.545	9.149	-0.014
6.5	int	2:55.616	9.070	-0.116
6.0	lap 10	3:04.626	9.010	-0.260
5.5	int	3:13.490	8.863	-0.539
5.0	lap 11	3:22.301	8.811	-0.913
4.5	int	3:31.180	8.879	-1.204
4.0	lap 12	3:40.198	9.018	-1.408
3.5	int	3:49.319	9.121	-1.487
3.0	lap 13	3:58.529	9.209	-1.497
2.5	int	4:07.758	9.228	-1.517
2.0	lap 14	4:16.966	9.208	-1.550
1.5	int	4:26.149	9.183	-1.599
1.0	lap 15	4:35.283	9.134	-1.769
0.5	int	4:44.470	9.187	-1.916
0.0	FINISH	4:53.700	9.230	-2.086

1 of 1

05/03/2017 17:58:26









LOS ANGELES USA



Men C4 lp Final

Audit Trail for 64 NEIRA PEREZ, Cesar 3/4

Laps To Go	Stage	Time	Section	Diff +/-
15.5	int	14.306	14.306	+0.701
15.0	lap 1	23.424	9.117	+1.051
14.5	int	32.340	8.916	+1.257
14.0	lap 2	41.144	8.803	+1.137
13.5	int	49.903	8.759	+0.950
13.0	lap 3	58.719	8.816	+0.803
12.5	int	1:07.510	8.790	+0.603
12.0	lap 4	1:16.366	8.855	+0.415
11.5	int	1:25.227	8.861	+0.262
11.0	lap 5	1:34.119	8.892	+0.152
10.5	int	1:43.080	8.960	+0.091
10.0	lap 6	1:52.082	9.002	+0.080
9.5	int	2:01.090	9.008	+0.080
9.0	lap 7	2:10.161	9.070	+0.056
8.5	int	2:19.234	9.073	+0.082
8.0	lap 8	2:28.352	9.117	+0.082
7.5	int	2:37.431	9.079	+0.036

Laps To Go	Stage	Time	Section	Diff +/-
10 00	Glage	Tille	Section	DIII T/-
7.0	lap 9	2:46.559	9.127	+0.014
6.5	int	2:55.732	9.172	+0.116
6.0	lap 10	3:04.886	9.154	+0.260
5.5	int	3:14.029	9.142	+0.539
5.0	lap 11	3:23.214	9.185	+0.913
4.5	int	3:32.384	9.169	+1.204
4.0	lap 12	3:41.606	9.222	+1.408
3.5	int	3:50.806	9.199	+1.487
3.0	lap 13	4:00.026	9.220	+1.497
2.5	int	4:09.275	9.249	+1.517
2.0	lap 14	4:18.516	9.240	+1.550
1.5	int	4:27.748	9.232	+1.599
1.0	lap 15	4:37.052	9.303	+1.769
0.5	int	4:46.386	9.334	+1.916
0.0	FINISH	4:55.786	9.400	+2.086

1 of 1 05/03/2017 17:58:26











LOS ANGELES USA



Men C4 Ip Final

Audit Trail for 68 METELKA, Jozef Final

Laps				
To Go	Stage	Time	Section	Diff +/-
15.5	int	13.721	13.721	-0.393
15.0	lap 1	22.304	8.583	-0.450
14.5	int	30.576	8.271	-0.273
14.0	lap 2	38.737	8.160	-0.170
13.5	int	46.912	8.174	-0.072
13.0	lap 3	55.092	8.180	-0.076
12.5	int	1:03.382	8.290	-0.005
12.0	lap 4	1:11.648	8.265	-0.023
11.5	int	1:19.904	8.256	-0.032
11.0	lap 5	1:28.140	8.235	-0.124
10.5	int	1:36.383	8.243	-0.214
10.0	lap 6	1:44.631	8.248	-0.402
9.5	int	1:52.903	8.272	-0.710
9.0	lap 7	2:01.218	8.314	-1.041
8.5	int	2:09.493	8.275	-1.464
8.0	lap 8	2:17.774	8.281	-1.912
7.5	int	2:26.115	8.340	-2.374

Laps				
To Go	Stage	Time	Section	Diff +/-
7.0	lap 9	2:34.457	8.341	-2.938
6.5	int	2:42.812	8.355	-3.465
6.0	lap 10	2:51.156	8.343	-4.031
5.5	int	2:59.552	8.396	-4.535
5.0	lap 11	3:07.896	8.343	-5.188
4.5	int	3:16.288	8.391	-5.804
4.0	lap 12	3:24.656	8.368	-6.481
3.5	int	3:32.979	8.323	-7.153
3.0	lap 13	3:41.241	8.262	-7.784
2.5	int	3:50.352	9.110	-7.464

1 of 1 05/03/2017 17:58:26











LOS ANGELES USA



Men C4 lp Final

Audit Trail for 60 BRIDGWOOD, Kyle Final

Laps				
To Go	Stage	Time	Section	Diff +/-
15.5	int	14.114	14.114	+0.393
15.0	lap 1	22.754	8.640	+0.450
14.5	int	30.849	8.094	+0.273
14.0	lap 2	38.907	8.058	+0.170
13.5	int	46.984	8.077	+0.072
13.0	lap 3	55.168	8.184	+0.076
12.5	int	1:03.387	8.219	+0.005
12.0	lap 4	1:11.671	8.283	+0.023
11.5	int	1:19.936	8.265	+0.032
11.0	lap 5	1:28.264	8.328	+0.124
10.5	int	1:36.597	8.333	+0.214
10.0	lap 6	1:45.033	8.436	+0.402
9.5	int	1:53.613	8.579	+0.710
9.0	lap 7	2:02.259	8.646	+1.041
8.5	int	2:10.957	8.697	+1.464
8.0	lap 8	2:19.686	8.728	+1.912
7.5	int	2:28.489	8.803	+2.374

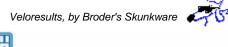
Laps To Go	Stage	Time	Section	Diff +/-
7.0	lap 9	2:37.395	8.906	+2.938
6.5	int	2:46.277	8.881	+3.465
6.0	lap 10	2:55.187	8.909	+4.031
5.5	int	3:04.087	8.900	+4.535
5.0	lap 11	3:13.084	8.996	+5.188
4.5	int	3:22.092	9.008	+5.804
4.0	lap 12	3:31.137	9.044	+6.481
3.5	int	3:40.132	8.994	+7.153
3.0	lap 13	3:49.025	8.893	+7.784
2.5	int	3:57.816	8.790	+7.464
2.0	lap 14	4:08.702	10.885	

1 of 2

05/03/2017 17:58:26













Men C4 lp Final

Audit Trail for 60 BRIDGWOOD, Kyle Final

Approved by

the College of Commisaires











LOS ANGELES USA



Men's C4 4km Individual Pursuit

Audit Trail for 69 MACOM, Jason

Laps To Go	Stage	Time	Section	Diff +/-
15.5	int	13.840	13.840	+0.121
15.0	lap 1	22.477	8.637	+0.463
14.5	int	30.711	8.234	+0.674
14.0	lap 2	38.873	8.161	+0.889
13.5	int	47.139	8.266	+1.122
13.0	lap 3	55.572	8.432	+1.445
12.5	int	1:04.092	8.520	+1.768
12.0	lap 4	1:12.802	8.709	+2.227
11.5	int	1:21.784	8.982	+2.884
11.0	lap 5	1:30.834	9.050	+3.603
10.5	int	1:40.093	9.258	+2.421
10.0	lap 6	1:49.447	9.353	+5.528
9.5	int	1:58.933	9.486	+6.784
9.0	lap 7	2:08.520	9.586	+8.047
8.5	int	2:18.140	9.619	+9.246
8.0	lap 8	2:27.776	9.636	+10.404
7.5	int	2:37.374	9.598	+11.459

Laps To Go	Stage	Time	Section	Diff +/-
10-00	Otage	THITE	Section	DIII 1/-
7.0	lap 9	2:47.026	9.651	+12.555
6.5	int	2:56.689	9.663	+13.611
6.0	lap 10	3:06.312	9.622	+14.635
5.5	int	3:15.934	9.622	+15.613
5.0	lap 11	3:25.608	9.674	+16.658
4.5	int	3:35.294	9.685	+17.697
4.0	lap 12	3:45.026	9.731	+18.731
3.5	int	3:54.686	9.660	+19.711
3.0	lap 13	4:04.363	9.676	+20.678
2.5	int	4:14.080	9.717	+21.687
2.0	lap 14	4:23.692	9.612	+22.541
1.5	int	4:33.440	9.747	+23.595
1.0	lap 15	4:43.007	9.566	+24.518
0.5	int	4:52.528	9.520	+25.353
0.0	FINISH	5:01.770	9.242	+25.856

1 of 1

05/03/2017 17:49:32









LOS ANGELES USA



Men's C4 4km Individual Pursuit

Audit Trail for 61 HOTCHKISS, Lachlan

Laps To Go	Stage	Time	Section	Diff +/-
15.5	int	14.795	14.795	+1.076
15.0	lap 1	24.830	10.034	+2.816
14.5	int	34.624	9.794	+4.587
14.0	lap 2	44.559	9.934	+6.575
13.5	int	54.650	10.091	+8.633
13.0	lap 3	1:04.768	10.117	+10.641
12.5	int	1:15.031	10.263	+12.707
12.0	lap 4	1:25.410	10.379	+14.835
11.5	int	1:36.136	10.725	+17.236
11.0	lap 5	1:46.957	10.820	+19.726
10.5	int	1:57.953	10.996	+20.281
10.0	lap 6	2:08.968	11.015	+25.049
9.5	int	2:19.899	10.930	+27.750
9.0	lap 7	2:30.830	10.931	+30.357
8.5	int	2:41.903	11.072	+33.009
8.0	lap 8	2:52.921	11.018	+35.549
7.5	int	3:04.098	11.177	+38.183

Laps				
To Go	Stage	Time	Section	Diff +/-
7.0	lap 9	3:15.333	11.235	+40.862
6.5	int	3:26.730	11.396	+43.652
6.0	lap 10	3:38.132	11.402	+46.455
5.5	int	3:49.166	11.034	+48.845
5.0	lap 11	4:00.015	10.848	+51.065
4.5	int	4:10.572	10.557	+52.975
4.0	lap 12	4:20.945	10.373	+54.650
3.5	int	4:32.599	11.653	+57.624
3.0	lap 13	4:45.073	12.474	+1:01.388
2.5	int	4:57.166	12.093	+1:04.773
2.0	lap 14	5:08.225	11.058	+1:07.074
1.5	int	5:18.869	10.643	+1:09.024
1.0	lap 15	5:29.527	10.657	+1:11.038
0.5	int	5:39.774	10.247	+1:12.599
0.0	FINISH	5:49.677	9.903	+1:13.763

1 of 1 05/03/2017 17:49:32











LOS ANGELES USA



Men's C4 4km Individual Pursuit

Audit Trail for 63 JEZEK, Jiri

Laps	Ctogo	Time	Continu	D:# . /
To Go	Stage	Time	Section	Diff +/-
15.5	int	14.463	14.463	+0.744
15.0	lap 1	23.618	9.154	+1.604
14.5	int	32.570	8.952	+2.533
14.0	lap 2	41.464	8.893	+3.480
13.5	int	50.326	8.862	+4.309
13.0	lap 3	59.216	8.889	+5.089
12.5	int	1:08.232	9.015	+5.908
12.0	lap 4	1:17.359	9.127	+6.784
11.5	int	1:26.558	9.199	+7.658
11.0	lap 5	1:35.770	9.211	+8.539
10.5	int	1:44.997	9.227	+7.325
10.0	lap 6	1:54.177	9.179	+10.258
9.5	int	2:03.350	9.172	+11.201
9.0	lap 7	2:12.549	9.198	+12.076
8.5	int	2:21.700	9.150	+12.806
8.0	lap 8	2:30.877	9.177	+13.505
7.5	int	2:40.003	9.125	+14.088

Laps To Go	Stage	Time	Section	Diff +/-
7.0	lap 9	2:49.136	9.133	+14.665
6.5	int	2:58.294	9.158	+15.216
6.0	lap 10	3:07.499	9.204	+15.822
5.5	int	3:16.650	9.151	+16.329
5.0	lap 11	3:25.865	9.215	+16.915
4.5	int	3:35.109	9.243	+17.512
4.0	lap 12	3:44.376	9.267	+18.081
3.5	int	3:53.707	9.330	+18.732
3.0	lap 13	4:02.988	9.281	+19.303
2.5	int	4:12.323	9.334	+19.930
2.0	lap 14	4:21.665	9.342	+20.514
1.5	int	4:31.038	9.373	+21.193
1.0	lap 15	4:40.427	9.388	+21.938
0.5	int	4:49.811	9.384	+22.636
0.0	FINISH	4:59.210	9.399	+23.296

1 of 1

05/03/2017 17:49:32









LOS ANGELES USA



Men's C4 4km Individual Pursuit

Audit Trail for 70 WIDHALM, Justin

Laps				
To Go	Stage	Time	Section	Diff +/-
15.5	int	14.118	14.118	+0.399
15.0	lap 1	22.919	8.801	+0.905
14.5	int	31.317	8.397	+1.280
14.0	lap 2	39.690	8.373	+1.706
13.5	int	48.271	8.581	+2.254
13.0	lap 3	57.101	8.830	+2.974
12.5	int	1:06.115	9.014	+3.791
12.0	lap 4	1:15.256	9.141	+4.681
11.5	int	1:24.472	9.216	+5.572
11.0	lap 5	1:33.657	9.184	+6.426
10.5	int	1:42.780	9.122	+5.108
10.0	lap 6	1:52.005	9.225	+8.086
9.5	int	2:01.276	9.270	+9.127
9.0	lap 7	2:10.677	9.401	+10.204
8.5	int	2:20.198	9.520	+11.304
8.0	lap 8	2:29.733	9.535	+12.361
7.5	int	2:39.305	9.572	+13.390

Laps				
To Go	Stage	Time	Section	Diff +/-
7.0	lap 9	2:48.960	9.655	+14.489
6.5	int	2:58.579	9.618	+15.501
6.0	lap 10	3:08.210	9.631	+16.533
5.5	int	3:17.822	9.611	+17.501
5.0	lap 11	3:27.499	9.677	+18.549
4.5	int	3:37.250	9.750	+19.653
4.0	lap 12	3:47.064	9.814	+20.769
3.5	int	3:56.951	9.887	+21.976
3.0	lap 13	4:06.923	9.972	+23.238
2.5	int	4:16.932	10.008	+24.539
2.0	lap 14	4:27.067	10.134	+25.916
1.5	int	4:37.143	10.076	+27.298
1.0	lap 15	4:47.215	10.071	+28.726
0.5	int	4:57.211	9.995	+30.036
0.0	FINISH	5:07.105	9.893	+31.191

Veloresults, by Broder's Skunkware

1 of 1

05/03/2017 17:49:32



UCI









LOS ANGELES USA



Men's C4 4km Individual Pursuit

Audit Trail for 60 BRIDGWOOD, Kyle

Laps To Go	Stage	Time	Section	Diff +/-
15.5	int	14.567	14.567	+0.848
15.0	lap 1	23.480	8.913	+1.466
14.5	int	31.815	8.335	+1.778
14.0	lap 2	40.017	8.201	+2.033
13.5	int	48.154	8.137	+2.137
13.0	lap 3	56.248	8.093	+2.121
12.5	int	1:04.458	8.209	+2.134
12.0	lap 4	1:12.679	8.221	+2.104
11.5	int	1:21.004	8.325	+2.104
11.0	lap 5	1:29.321	8.316	+2.090
10.5	int	1:37.672	8.351	+0.000
10.0	lap 6	1:46.070	8.397	+2.151
9.5	int	1:54.483	8.412	+2.334
9.0	lap 7	2:02.881	8.398	+2.408
8.5	int	2:11.267	8.386	+2.373
8.0	lap 8	2:20.307	9.040	+2.935
7.5	int	2:27.988	7.680	+2.073

Laps To Go	Stage	Time	Section	Diff +/-
7.0	lap 9	2:36.449	8.460	+1.978
6.5	int	2:45.096	8.647	+2.018
6.0	lap 10	2:53.831	8.734	+2.154
5.5	int	3:02.672	8.841	+2.351
5.0	lap 11	3:11.538	8.865	+2.588
4.5	int	3:20.450	8.912	+2.853
4.0	lap 12	3:29.341	8.891	+3.046
3.5	int	3:38.268	8.926	+3.293
3.0	lap 13	3:47.165	8.896	+3.480
2.5	int	3:56.170	9.005	+3.777
2.0	lap 14	4:05.192	9.021	+4.041
1.5	int	4:14.234	9.042	+4.389
1.0	lap 15	4:23.255	9.021	+4.766
0.5	int	4:32.307	9.051	+5.132
0.0	FINISH	4:41.439	9.131	+5.525

1 of 1









LOS ANGELES USA



Men's C4 4km Individual Pursuit

Audit Trail for 67 PUDOV, Sergei

Laps				- 144 /
To Go	Stage	Time	Section	Diff +/-
15.5	int	14.313	14.313	+0.594
15.0	lap 1	23.677	9.363	+1.663
14.5	int	32.839	9.162	+2.802
14.0	lap 2	41.965	9.125	+3.981
13.5	int	50.969	9.004	+4.952
13.0	lap 3	59.861	8.892	+5.734
12.5	int	1:08.624	8.762	+6.300
12.0	lap 4	1:17.365	8.740	+6.790
11.5	int	1:26.138	8.773	+7.238
11.0	lap 5	1:34.961	8.823	+7.730
10.5	int	1:43.813	8.852	+6.141
10.0	lap 6	1:52.705	8.892	+8.786
9.5	int	2:01.596	8.890	+9.447
9.0	lap 7	2:10.481	8.884	+10.008
8.5	int	2:19.426	8.945	+10.532
8.0	lap 8	2:29.277	9.850	+11.905
7.5	int	2:37.099	7.821	+11.184

Laps				
To Go	Stage	Time	Section	Diff +/-
7.0	lap 9	2:45.940	8.841	+11.469
6.5	int	2:55.062	9.122	+11.984
6.0	lap 10	3:04.226	9.163	+12.549
5.5	int	3:13.443	9.217	+13.122
5.0	lap 11	3:22.558	9.114	+13.608
4.5	int	3:31.576	9.017	+13.979
4.0	lap 12	3:40.529	8.952	+14.234
3.5	int	3:49.376	8.847	+14.401
3.0	lap 13	3:58.237	8.861	+14.552
2.5	int	4:07.078	8.841	+14.685
2.0	lap 14	4:15.975	8.897	+14.824
1.5	int	4:24.929	8.953	+15.084
1.0	lap 15	4:33.941	9.012	+15.452
0.5	int	4:42.882	8.941	+15.707
0.0	FINISH	4:51.909	9.026	+15.995

1 of 1









LOS ANGELES USA



Men's C4 4km Individual Pursuit

Audit Trail for 68 METELKA, Jozef

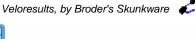
Laps				
To Go	Stage	Time	Section	Diff +/-
15.5	int	13.719	13.719	+0.000
15.0	lap 1	22.014	8.294	+0.000
14.5	int	30.037	8.023	+0.000
14.0	lap 2	37.984	7.946	+0.000
13.5	int	46.017	8.033	+0.000
13.0	lap 3	54.127	8.109	+0.000
12.5	int	1:02.324	8.197	+0.000
12.0	lap 4	1:10.575	8.251	+0.000
11.5	int	1:18.900	8.325	+0.000
11.0	lap 5	1:27.231	8.331	+0.000
10.5	int	1:42.141	14.909	+4.469
10.0	lap 6	1:43.919	1.777	+0.000
9.5	int	1:52.149	8.230	+0.000
9.0	lap 7	2:00.473	8.323	+0.000
8.5	int	2:08.894	8.421	+0.000
8.0	lap 8	2:17.372	8.477	+0.000
7.5	int	2:25.915	8.542	+0.000

Laps				
To Go	Stage	Time	Section	Diff +/-
7.0	lap 9	2:34.471	8.556	+0.000
6.5	int	2:43.078	8.606	+0.000
6.0	lap 10	2:51.677	8.599	+0.000
5.5	int	3:00.321	8.644	+0.000
5.0	lap 11	3:08.950	8.628	+0.000
4.5	int	3:17.597	8.647	+0.000
4.0	lap 12	3:26.295	8.698	+0.000
3.5	int	3:34.975	8.679	+0.000
3.0	lap 13	3:43.685	8.710	+0.000
2.5	int	3:52.393	8.707	+0.000
2.0	lap 14	4:01.151	8.758	+0.000
1.5	int	4:09.845	8.694	+0.000
1.0	lap 15	4:18.489	8.644	+0.000
0.5	int	4:27.175	8.685	+0.000
0.0	FINISH	4:35.914	8.739	+0.000

1 of 1

05/03/2017 17:49:32











LOS ANGELES USA



Men's C4 4km Individual Pursuit

Audit Trail for 64 NEIRA PEREZ, Cesar

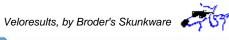
Laps		_ .		D://
To Go	Stage	Time	Section	Diff +/-
15.5	int	14.266	14.266	+0.547
15.0	lap 1	23.400	9.134	+1.386
14.5	int	32.300	8.899	+2.263
14.0	lap 2	41.192	8.891	+3.208
13.5	int	50.071	8.878	+4.054
13.0	lap 3	59.053	8.982	+4.926
12.5	int	1:08.025	8.971	+5.701
12.0	lap 4	1:17.035	9.010	+6.460
11.5	int	1:26.049	9.014	+7.149
11.0	lap 5	1:35.105	9.055	+7.874
10.5	int	1:45.438	10.333	+7.766
10.0	lap 6	1:52.906	7.468	+8.987
9.5	int	2:01.663	8.756	+9.514
9.0	lap 7	2:10.518	8.855	+10.045
8.5	int	2:19.433	8.915	+10.539
8.0	lap 8	2:28.390	8.956	+11.018
7.5	int	2:37.418	9.027	+11.503

Laps	C	 		D:((- /
To Go	Stage	Time	Section	Diff +/-
7.0	lap 9	2:46.479	9.060	+12.008
6.5	int	2:55.543	9.064	+12.465
6.0	lap 10	3:04.686	9.142	+13.009
5.5	int	3:13.818	9.132	+13.497
5.0	lap 11	3:23.013	9.195	+14.063
4.5	int	3:32.286	9.272	+14.689
4.0	lap 12	3:41.570	9.283	+15.275
3.5	int	3:50.871	9.301	+15.896
3.0	lap 13	4:00.222	9.350	+16.537
2.5	int	4:09.598	9.375	+17.205
2.0	lap 14	4:19.059	9.460	+17.908
1.5	int	4:28.457	9.398	+18.612
1.0	lap 15	4:37.969	9.512	+19.480
0.5	int	4:47.468	9.498	+20.293
0.0	FINISH	4:57.084	9.616	+21.170

1 of 2

05/03/2017 17:49:32









UCI



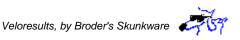




Men's C4 4km Individual Pursuit

Audit Trail for 64 NEIRA PEREZ, Cesar

Approved by the College of Commisaires











LOS ANGELES USA



Men C4 1 km Time Trial

Audit Trail for 61 HOTCHKISS, Lachlan

Laps				
To Go	Stage	Time	Section	Diff +/-
3.5	int	13.795	13.795	+1.840
3.0	lap 1	22.844	9.049	+3.445
2.5	int	31.658	8.813	+5.078
2.0	lap 2	40.677	9.019	+6.867
1.5	int	49.906	9.229	+8.661
1.0	lap 3	59.402	9.495	+10.411
0.5	int	1:08.922	9.520	+11.818
0.0	FINISH	1:18.592	9.670	+12.978











LOS ANGELES USA



Men C4 1 km Time Trial

Audit Trail for 69 MACOM, Jason

Laps To Go	Stage	Time	Section	Diff +/-
3.5	int	12.967	12.967	+1.012
3.0	lap 1	21.106	8.138	+1.707
2.5	int	28.848	7.741	+2.268
2.0	lap 2	36.606	7.757	+2.796
1.5	int	44.520	7.914	+3.275
1.0	lap 3	52.725	8.204	+3.734
0.5	int	1:01.198	8.473	+4.094
0.0	FINISH	1:09.964	8.765	+4.350











LOS ANGELES USA



Men C4 1 km Time Trial

Audit Trail for 67 PUDOV, Sergei

Laps To Go	Stage	Time	Section	Diff +/-
3.5	int	13.188	13.188	+1.233
3.0	lap 1	21.433	8.245	+2.034
2.5	int	29.311	7.877	+2.731
2.0	lap 2	37.247	7.936	+3.437
1.5	int	45.489	8.242	+4.244
1.0	lap 3	54.004	8.515	+5.013
0.5	int	1:02.790	8.786	+5.686
0.0	FINISH	1:11.738	8.947	+6.124











LOS ANGELES USA



Men C4 1 km Time Trial

Audit Trail for 64 NEIRA PEREZ, Cesar

Laps				
To Go	Stage	Time	Section	Diff +/-
3.5	int	13.980	13.980	+2.025
3.0	lap 1	22.621	8.641	+3.222
2.5	int	30.977	8.355	+4.397
2.0	lap 2	39.287	8.310	+5.477
1.5	int	47.718	8.430	+6.473
1.0	lap 3	56.256	8.537	+7.265
0.5	int	1:05.003	8.746	+7.899
0.0	FINISH	1:13.914	8.911	+8.300











LOS ANGELES USA



Men C4 1 km Time Trial

Audit Trail for 63 JEZEK, Jiri

Laps To Go	Stage	Time	Section	Diff +/-
3.5	int	14.224	14.224	+2.269
3.0	lap 1	23.076	8.852	+3.677
2.5	int	31.500	8.423	+4.920
2.0	lap 2	39.792	8.291	+5.982
1.5	int	48.106	8.314	+6.861
1.0	lap 3	56.568	8.461	+7.577
0.5	int	1:05.175	8.607	+8.071
0.0	FINISH	1:13.959	8.783	+8.345











LOS ANGELES USA



Men C4 1 km Time Trial

Audit Trail for 70 WIDHALM, Justin

Laps To Go	Stage	Time	Section	Diff +/-
3.5	int	13.039	13.039	+1.084
3.0	lap 1	21.142	8.103	+1.743
2.5	int	28.786	7.643	+2.206
2.0	lap 2	36.460	7.673	+2.650
1.5	int	44.363	7.903	+3.118
1.0	lap 3	52.632	8.269	+3.641
0.5	int	1:01.268	8.635	+4.164
0.0	FINISH	1:10.271	9.003	+4.657







05/03/2017 17:46:46







LOS ANGELES USA



Men C4 1 km Time Trial

Audit Trail for 62 BOUSKA, Jiri

Laps To Go	Stage	Time	Section	Diff +/-
3.5	int	13.072	13.072	+1.117
3.0	lap 1	21.350	8.277	+1.951
2.5	int	29.371	8.021	+2.791
2.0	lap 2	37.345	7.974	+3.535
1.5	int	45.475	8.130	+4.230
1.0	lap 3	53.768	8.293	+4.777
0.5	int	1:02.338	8.569	+5.234
0.0	FINISH	1:11.201	8.863	+5.587













LOS ANGELES USA



Men C4 1 km Time Trial

Audit Trail for 66 ISHII, Masashi

Laps				
To Go	Stage	Time	Section	Diff +/-
3.5	int	13.196	13.196	+1.241
3.0	lap 1	21.064	7.868	+1.665
2.5	int	28.703	7.639	+2.123
2.0	lap 2	36.411	7.707	+2.601
1.5	int	44.360	7.949	+3.115
1.0	lap 3	52.644	8.283	+3.653
0.5	int	1:01.194	8.550	+4.090
0.0	FINISH	1:10.021	8.827	+4.407











LOS ANGELES USA



Men C4 1 km Time Trial

Audit Trail for 60 BRIDGWOOD, Kyle

Laps				
To Go	Stage	Time	Section	Diff +/-
3.5	int	13.618	13.618	+1.663
3.0	lap 1	21.826	8.207	+2.427
2.5	int	29.530	7.704	+2.950
2.0	lap 2	37.129	7.598	+3.319
1.5	int	44.845	7.715	+3.600
1.0	lap 3	52.735	7.890	+3.744
0.5	int	1:00.842	8.107	+3.738
0.0	FINISH	1:09.177	8.335	+3.563



1 of 1





Veloresults, by Broder's Skunkware



LOS ANGELES USA



Men C4 1 km Time Trial

Audit Trail for 68 METELKA, Jozef

Laps To Go	Stage	Time	Section	Diff +/-
3.5	int	12.960	12.960	+1.005
3.0	lap 1	20.677	7.716	+1.278
2.5	int	27.936	7.259	+1.356
2.0	lap 2	35.122	7.185	+1.312
1.5	int	42.473	7.351	+1.228
1.0	lap 3	50.090	7.617	+1.099
0.5	int	57.986	7.896	+0.882
0.0	FINISH	1:06.149	8.162	+0.535







05/03/2017 17:46:46







LOS ANGELES USA



Men C4 1 km Time Trial

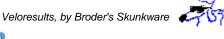
Audit Trail for 65 CUNDY, Jody

Laps				
To Go	Stage	Time	Section	Diff +/-
3.5	int	11.955	11.955	+0.000
3.0	lap 1	19.399	7.443	+0.000
2.5	int	26.580	7.181	+0.000
2.0	lap 2	33.810	7.229	+0.000
1.5	int	41.245	7.435	+0.000
1.0	lap 3	48.991	7.745	+0.000
0.5	int	57.104	8.113	+0.000
0.0	FINISH	1:05.614	8.509	+0.000

Approved by

the College of Commisaires











LOS ANGELES USA



Men C5 IP Finals

Audit Trail for 86 MURPHY, Christopher 3/4

Laps To Go	Stage	Time	Section	Diff +/-
15.5	int	14.420	14.420	-0.153
15.0	lap 1	23.381	8.960	-0.479
14.5	int	31.856	8.475	-0.759
14.0	lap 2	40.199	8.342	-1.010
13.5	int	48.527	8.327	-1.210
13.0	lap 3	56.907	8.380	-1.448
12.5	int	1:05.381	8.473	-1.641
12.0	lap 4	1:13.878	8.497	-1.890
11.5	int	1:22.492	8.614	-2.051
11.0	lap 5	1:31.114	8.621	-2.267
10.5	int	1:39.720	8.605	-2.510
10.0	lap 6	1:48.313	8.593	-2.782
9.5	int	1:56.928	8.614	-3.068
9.0	lap 7	2:05.579	8.651	-3.323
8.5	int	2:14.272	8.692	-3.523
8.0	lap 8	2:23.000	8.727	-3.802
7.5	int	2:31.723	8.723	-4.109

Laps To Go	Stage	Time	Section	Diff +/-
7.0	lap 9	2:40.452	8.729	-4.457
6.5	int	2:49.194	8.741	-4.790
6.0	lap 10	2:57.969	8.774	-5.140
5.5	int	3:06.785	8.816	-5.511
5.0	lap 11	3:15.609	8.823	-5.954
4.5	int	3:24.448	8.839	-6.355
4.0	lap 12	3:33.249	8.801	-6.831
3.5	int	3:42.031	8.782	-7.310
3.0	lap 13	3:50.778	8.746	-7.899
2.5	int	3:59.502	8.724	-8.487
2.0	lap 14	4:09.086	9.583	

1 of 1 05/03/2017 17:58:47











2017 PARA-CYCLING TRACK WORLD CHAMPIONSHIPS LOS ANGELES USA



Men C5 IP Finals

Audit Trail for 80 DONOHOE, Alistair 3/4

Laps				
To Go	Stage	Time	Section	Diff +/-
15.5	int	14.573	14.573	+0.153
15.0	lap 1	23.860	9.287	+0.479
14.5	int	32.615	8.754	+0.759
14.0	lap 2	41.209	8.594	+1.010
13.5	int	49.737	8.527	+1.210
13.0	lap 3	58.355	8.618	+1.448
12.5	int	1:07.022	8.666	+1.641
12.0	lap 4	1:15.768	8.745	+1.890
11.5	int	1:24.543	8.774	+2.051
11.0	lap 5	1:33.381	8.838	+2.267
10.5	int	1:42.230	8.848	+2.510
10.0	lap 6	1:51.095	8.865	+2.782
9.5	int	1:59.996	8.900	+3.068
9.0	lap 7	2:08.902	8.906	+3.323
8.5	int	2:17.795	8.893	+3.523
8.0	lap 8	2:26.802	9.007	+3.802
7.5	int	2:35.832	9.029	+4.109

Laps To Go	Stage	Time	Section	Diff +/-
7.0	lap 9	2:44.909	9.077	+4.457
6.5	int	2:53.984	9.074	+4.790
6.0	lap 10	3:03.109	9.124	+5.140
5.5	int	3:12.296	9.187	+5.511
5.0	lap 11	3:21.563	9.267	+5.954
4.5	int	3:30.803	9.240	+6.355
4.0	lap 12	3:40.080	9.276	+6.831
3.5	int	3:49.341	9.261	+7.310
3.0	lap 13	3:58.677	9.335	+7.899
2.5	int	4:07.989	9.312	+8.487

1 of 1 05/03/2017 17:58:47











LOS ANGELES USA



Men C5 IP Finals

Audit Trail for

81 CHAMAN, Lauro Cesar Final

Laps To Go	Stage	Time	Section	Diff +/-
15.5	int	13.335	13.335	-1.061
15.0	lap 1	21.791	8.455	-1.272
14.5	int	30.308	8.517	-1.085
14.0	lap 2	38.740	8.432	-0.906
13.5	int	47.301	8.561	-0.594
13.0	lap 3	55.821	8.520	-0.409
12.5	int	1:04.409	8.587	-0.198
12.0	lap 4	1:12.999	8.590	-0.006
11.5	int	1:21.665	8.666	+0.216
11.0	lap 5	1:30.378	8.712	+0.426
10.5	int	1:39.135	8.756	+0.742
10.0	lap 6	1:47.791	8.656	+0.948
9.5	int	1:56.411	8.620	+1.193
9.0	lap 7	2:05.010	8.598	+1.428
8.5	int	2:13.607	8.597	+1.685
8.0	lap 8	2:22.110	8.502	+1.813
7.5	int	2:30.504	8.394	+1.790

Laps	Ct	T i	0 ::	D:# . /
To Go	Stage	Time	Section	Diff +/-
7.0	lap 9	2:38.961	8.456	+1.810
6.5	int	2:47.446	8.485	+1.873
6.0	lap 10	2:55.917	8.470	+1.898
5.5	int	3:04.437	8.519	+1.946
5.0	lap 11	3:13.020	8.583	+2.074
4.5	int	3:21.567	8.546	+2.161
4.0	lap 12	3:30.093	8.526	+2.225
3.5	int	3:38.661	8.568	+2.336
3.0	lap 13	3:47.261	8.599	+2.427
2.5	int	3:55.791	8.530	+2.401
2.0	lap 14	4:04.353	8.561	+2.373
1.5	int	4:12.979	8.626	+2.427
1.0	lap 15	4:21.610	8.631	+2.425
0.5	int	4:30.102	8.491	+2.318
0.0	FINISH	4:38.494	8.392	+1.985

1 of 1 05/03/2017 17:58:47









2017 PARA-CYCLING TRACK LOS ANGELES WORLD CHAMPIONSHIPS USA



Men C5 IP Finals

Audit Trail for 85 GILDEA, Jonathan Final

Laps	Stogo	Timo	Continu	Diff ./
To Go	Stage	Time	Section	Diff +/-
15.5	int	14.396	14.396	+1.061
15.0	lap 1	23.063	8.666	+1.272
14.5	int	31.393	8.329	+1.085
14.0	lap 2	39.646	8.252	+0.906
13.5	int	47.895	8.248	+0.594
13.0	lap 3	56.230	8.335	+0.409
12.5	int	1:04.607	8.377	+0.198
12.0	lap 4	1:13.005	8.397	+0.006
11.5	int	1:21.449	8.444	-0.216
11.0	lap 5	1:29.952	8.503	-0.426
10.5	int	1:38.393	8.440	-0.742
10.0	lap 6	1:46.843	8.450	-0.948
9.5	int	1:55.218	8.375	-1.193
9.0	lap 7	2:03.582	8.363	-1.428
8.5	int	2:11.922	8.340	-1.685
8.0	lap 8	2:20.297	8.374	-1.813
7.5	int	2:28.714	8.417	-1.790

Laps To Go	Stage	Time	Section	Diff +/-
7.0	lap 9	2:37.151	8.437	-1.810
6.5	int	2:45.573	8.421	-1.873
6.0	lap 10	2:54.019	8.446	-1.898
5.5	int	3:02.491	8.471	-1.946
5.0	lap 11	3:10.946	8.455	-2.074
4.5	int	3:19.406	8.460	-2.161
4.0	lap 12	3:27.868	8.462	-2.225
3.5	int	3:36.325	8.456	-2.336
3.0	lap 13	3:44.834	8.509	-2.427
2.5	int	3:53.390	8.555	-2.401
2.0	lap 14	4:01.980	8.590	-2.373
1.5	int	4:10.552	8.571	-2.427
1.0	lap 15	4:19.185	8.632	-2.425
0.5	int	4:27.784	8.598	-2.318
0.0	FINISH	4:36.509	8.725	-1.985

1 of 2 05/03/2017 17:58:47











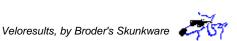




Men C5 IP Finals

Audit Trail for 85 GILDEA, Jonathan Final

Approved by the College of Commisaires











LOS ANGELES USA



Men's C5 4km Individual Pursuit

Audit Trail for 85 GILDEA, Jonathan

Laps To Go	Stage	Time	Section	Diff +/-
15.5	int	14.090	14.090	+0.658
15.0	lap 1	22.690	8.600	+0.867
14.5	int	31.062	8.372	+0.793
14.0	lap 2	39.393	8.331	+0.690
13.5	int	47.686	8.292	+0.371
13.0	lap 3	55.964	8.277	+0.000
12.5	int	1:04.298	8.333	+0.000
12.0	lap 4	1:12.604	8.306	+0.000
11.5	int	1:20.980	8.376	+0.000
11.0	lap 5	1:29.348	8.367	+0.000
10.5	int	1:37.784	8.435	+0.000
10.0	lap 6	1:46.236	8.452	+0.000
9.5	int	1:54.779	8.542	+0.000
9.0	lap 7	2:03.338	8.558	+0.000
8.5	int	2:11.948	8.610	+0.000
8.0	lap 8	2:20.571	8.623	+0.000
7.5	int	2:29.159	8.587	+0.000

Laps To Go	Stage	Time	Section	Diff +/-
10.00	Olage	Time	Section	DIII 17/-
7.0	lap 9	2:37.742	8.583	+0.000
6.5	int	2:46.341	8.598	+0.000
6.0	lap 10	2:54.934	8.593	+0.000
5.5	int	3:03.566	8.631	+0.000
5.0	lap 11	3:12.209	8.643	+0.000
4.5	int	3:20.870	8.660	+0.000
4.0	lap 12	3:29.514	8.644	+0.000
3.5	int	3:38.152	8.638	+0.000
3.0	lap 13	3:46.822	8.669	+0.000
2.5	int	3:55.525	8.703	+0.000
2.0	lap 14	4:04.280	8.754	+0.132
1.5	int	4:13.039	8.759	+0.618
1.0	lap 15	4:21.875	8.836	+1.095
0.5	int	4:30.622	8.747	+1.556
0.0	FINISH	4:39.417	8.794	+2.177

1 of 1 05/03/2017 17:49:54









LOS ANGELES USA



Men's C5 4km Individual Pursuit

Audit Trail for 81 CHAMAN, Lauro Cesar

Laps	01	T '	0 11	D:# . /
To Go	Stage	Time	Section	Diff +/-
15.5	int	13.432	13.432	+0.000
15.0	lap 1	21.823	8.391	+0.000
14.5	int	30.269	8.446	+0.000
14.0	lap 2	38.703	8.434	+0.000
13.5	int	47.315	8.611	+0.000
13.0	lap 3	56.055	8.740	+0.091
12.5	int	1:04.811	8.756	+0.513
12.0	lap 4	1:13.561	8.749	+0.957
11.5	int	1:22.246	8.685	+1.266
11.0	lap 5	1:30.927	8.681	+1.579
10.5	int	1:39.448	8.520	+1.664
10.0	lap 6	1:48.079	8.631	+1.843
9.5	int	1:56.700	8.620	+1.921
9.0	lap 7	2:05.284	8.584	+1.946
8.5	int	2:13.911	8.627	+1.963
8.0	lap 8	2:22.505	8.593	+1.934
7.5	int	2:31.084	8.579	+1.925

Laps To Go	Stage	Time	Section	Diff +/-
7.0	lap 9	2:39.712	8.628	+1.970
6.5	int	2:48.326	8.614	+1.985
6.0	lap 10	2:56.909	8.582	+1.975
5.5	int	3:05.493	8.583	+1.927
5.0	lap 11	3:13.957	8.464	+1.748
4.5	int	3:22.350	8.392	+1.480
4.0	lap 12	3:30.760	8.410	+1.246
3.5	int	3:39.125	8.364	+0.973
3.0	lap 13	3:47.441	8.316	+0.619
2.5	int	3:55.869	8.427	+0.344
2.0	lap 14	4:04.148	8.279	+0.000
1.5	int	4:12.421	8.273	+0.000
1.0	lap 15	4:20.780	8.359	+0.000
0.5	int	4:29.066	8.285	+0.000
0.0	FINISH	4:37.240	8.174	+0.000

1 of 1 05/03/2017 17:49:54











LOS ANGELES USA



Men's C5 4km Individual Pursuit

Audit Trail for 80 DONOHOE, Alistair

Laps To Go	Stage	Time	Section	Diff +/-
15.5	int	14.644	14.644	+1.212
15.0	lap 1	23.793	9.149	+1.970
14.5	int	32.479	8.685	+2.210
14.0	lap 2	40.995	8.516	+2.292
13.5	int	49.544	8.549	+2.229
13.0	lap 3	58.121	8.576	+2.157
12.5	int	1:06.765	8.644	+2.467
12.0	lap 4	1:15.453	8.688	+2.849
11.5	int	1:24.175	8.721	+3.195
11.0	lap 5	1:32.979	8.804	+3.631
10.5	int	1:41.831	8.851	+4.047
10.0	lap 6	1:50.703	8.872	+4.467
9.5	int	1:59.598	8.894	+4.819
9.0	lap 7	2:08.494	8.896	+5.156
8.5	int	2:17.482	8.988	+5.534
8.0	lap 8	2:26.503	9.020	+5.932
7.5	int	2:35.621	9.117	+6.462

Laps To Go	Stage	Time	Section	Diff +/-
7.0	lap 9	2:44.754	9.133	+7.012
6.5	int	2:53.991	9.237	+7.650
6.0	lap 10	3:03.237	9.245	+8.303
5.5	int	3:12.508	9.270	+8.942
5.0	lap 11	3:21.788	9.280	+9.579
4.5	int	3:31.115	9.327	+10.245
4.0	lap 12	3:40.511	9.395	+10.997
3.5	int	3:50.014	9.502	+11.862
3.0	lap 13	3:59.542	9.528	+12.720
2.5	int	4:09.103	9.560	+13.578
2.0	lap 14	4:18.673	9.569	+14.525
1.5	int	4:28.222	9.549	+15.801
1.0	lap 15	4:37.774	9.551	+16.994
0.5	int	4:47.420	9.646	+18.354
0.0	FINISH	4:57.078	9.658	+19.838

1 of 1 05/03/2017 17:49:54









LOS ANGELES USA



Men's C5 4km Individual Pursuit

Audit Trail for 86 MURPHY, Christopher

Laps				
To Go	Stage	Time	Section	Diff +/-
15.5	int	14.716	14.716	+1.284
15.0	lap 1	23.809	9.093	+1.986
14.5	int	32.364	8.555	+2.095
14.0	lap 2	40.887	8.523	+2.184
13.5	int	49.385	8.497	+2.070
13.0	lap 3	57.909	8.523	+1.945
12.5	int	1:06.488	8.579	+2.190
12.0	lap 4	1:15.170	8.682	+2.566
11.5	int	1:23.898	8.727	+2.918
11.0	lap 5	1:32.660	8.762	+3.312
10.5	int	1:41.453	8.793	+3.669
10.0	lap 6	1:50.254	8.801	+4.018
9.5	int	1:59.110	8.855	+4.331
9.0	lap 7	2:07.942	8.832	+4.604
8.5	int	2:16.759	8.816	+4.811
8.0	lap 8	2:25.607	8.848	+5.036
7.5	int	2:34.440	8.833	+5.281

Laps To Go	Stage	Time	Section	Diff +/-
7.0	lap 9	2:43.284	8.844	+5.542
6.5	int	2:52.134	8.850	+5.793
6.0	lap 10	3:01.039	8.904	+6.105
5.5	int	3:09.932	8.893	+6.366
5.0	lap 11	3:18.849	8.917	+6.640
4.5	int	3:27.781	8.932	+6.911
4.0	lap 12	3:36.693	8.911	+7.179
3.5	int	3:45.556	8.862	+7.404
3.0	lap 13	3:54.455	8.899	+7.633
2.5	int	4:03.348	8.892	+7.823
2.0	lap 14	4:12.233	8.884	+8.085
1.5	int	4:21.114	8.881	+8.693
1.0	lap 15	4:30.012	8.898	+9.232
0.5	int	4:38.843	8.830	+9.777
0.0	FINISH	4:48.150	9.306	+10.910

1 of 2

05/03/2017 17:49:54













Men's C5 4km Individual Pursuit

Audit Trail for 86 MURPHY, Christopher

Approved by the College of Commisaires











LOS ANGELES USA



Men C5 1 km Time Trial

Audit Trail for 85 GILDEA, Jonathan

Laps To Go	Stage	Time	Section	Diff +/-
3.5	int	13.555	13.555	+0.697
3.0	lap 1	21.465	7.910	+0.925
2.5	int	28.987	7.521	+0.961
2.0	lap 2	36.519	7.531	+0.792
1.5	int	44.143	7.624	+0.538
1.0	lap 3	51.959	7.816	+0.836
0.5	int	59.921	7.962	+0.997
0.0	FINISH	1:08.065	8.143	+1.009











LOS ANGELES USA



Men C5 1 km Time Trial

Audit Trail for 81 CHAMAN, Lauro Cesar

Laps				
To Go	Stage	Time	Section	Diff +/-
3.5	int	13.256	13.256	+0.398
3.0	lap 1	21.140	7.884	+0.600
2.5	int	28.803	7.662	+0.777
2.0	lap 2	36.444	7.641	+0.717
1.5	int	44.203	7.758	+0.598
1.0	lap 3	52.043	7.840	+0.920
0.5	int	1:00.073	8.030	+1.149
0.0	FINISH	1:08.265	8.191	+1.209











LOS ANGELES USA



Men C5 1 km Time Trial

Audit Trail for 84 JARAMILLO GALLARDO, Pablo

Laps				
To Go	Stage	Time	Section	Diff +/-
3.5	int	12.858	12.858	+0.000
3.0	lap 1	20.540	7.681	+0.000
2.5	int	28.026	7.485	+0.000
2.0	lap 2	35.727	7.701	+0.000
1.5	int	43.772	8.044	+0.167
1.0	lap 3	52.201	8.429	+1.078
0.5	int	1:01.036	8.835	+2.112
0.0	FINISH	1:10.225	9.189	+3.169











LOS ANGELES USA



Men C5 1 km Time Trial

Audit Trail for 86 MURPHY, Christopher

Laps				
To Go	Stage	Time	Section	Diff +/-
3.5	int	13.440	13.440	+0.582
3.0	lap 1	21.415	7.975	+0.875
2.5	int	28.915	7.500	+0.889
2.0	lap 2	36.265	7.349	+0.538
1.5	int	43.605	7.340	+0.000
1.0	lap 3	51.123	7.518	+0.000
0.5	int	58.924	7.800	+0.000
0.0	FINISH	1:07.056	8.131	+0.000











LOS ANGELES USA



Men C5 1 km Time Trial

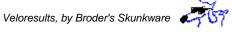
Audit Trail for 80 DONOHOE, Alistair

Laps To Go	Stage	Time	Section	Diff +/-
3.5	int	13.560	13.560	+0.702
3.0	lap 1	22.273	8.712	+1.733
2.5	int	30.553	8.279	+2.527
2.0	lap 2	38.646	8.092	+2.919
1.5	int	46.810	8.164	+3.205
1.0	lap 3	55.091	8.281	+3.968
0.5	int	1:03.513	8.422	+4.589
0.0	FINISH	1:12.097	8.583	+5.041

Approved by

the College of Commisaires









1 of 1





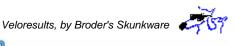
LOS ANGELES USA



Mixed Team Sprint Final

Audit Trail for 104/RUSSIA 3/4

Laps To Go	Stage	Time	Section	Diff +/-
2.5	int	13.345	13.345	-0.433
2.0	lap 1	21.596	8.251	-0.916
1.5	int	29.373	7.777	-1.379
1.0	lap 2	36.970	7.596	-1.884
0.5	int	44.631	7.661	-2.152
0.0	FINISH	52.345	7.713	-2.412











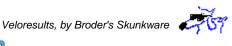
LOS ANGELES USA



Mixed Team Sprint Final

Audit Trail for 101/CZECH REPUBLIC 3/4

Laps To Go	Stage	Time	Section	Diff +/-
2.5	int	13.778	13.778	+0.433
2.0	lap 1	22.512	8.734	+0.916
1.5	int	30.752	8.239	+1.379
1.0	lap 2	38.854	8.102	+1.884
0.5	int	46.783	7.929	+2.152
0.0	FINISH	54.757	7.973	+2.412











LOS ANGELES USA



Mixed Team Sprint Final

Audit Trail for 105/USA Final

Laps To Go	Stage	Time	Section	Diff +/-
2.5	int	13.351	13.351	+0.182
2.0	lap 1	21.182	7.831	-0.375
1.5	int	28.596	7.413	-0.934
1.0	lap 2	35.998	7.402	-1.290
0.5	int	43.304	7.306	-1.457
0.0	FINISH	50.654	7.350	-1.526











LOS ANGELES USA



Mixed Team Sprint Final

Audit Trail for 106/SPAIN Final

Laps To Go	Stage	Time	Section	Diff +/-
2.5	int	13.169	13.169	-0.182
2.0	lap 1	21.557	8.388	+0.375
1.5	int	29.530	7.972	+0.934
1.0	lap 2	37.288	7.758	+1.290
0.5	int	44.761	7.473	+1.457
0.0	FINISH	52.180	7.419	+1.526

Approved by

the College of Commisaires











LOS ANGELES USA



Mixed Team Sprint

Audit Trail for 100/USA

Laps To Go	Stage	Time	Section	Diff +/-
2.5	int	14.351	14.351	+1.533
2.0	lap 1	23.688	9.337	+2.555
1.5	int	32.382	8.693	+3.491
1.0	lap 2	40.906	8.524	+4.561
0.5	int	49.468	8.562	+5.713
0.0	FINISH	57.999	8.530	+6.772












LOS ANGELES USA



Mixed Team Sprint

Audit Trail for 101/CZECH REPUBLIC

Laps To Go	Stage	Time	Section	Diff +/-
2.5	int	13.818	13.818	+1.000
2.0	lap 1	22.725	8.906	+1.592
1.5	int	31.151	8.426	+2.260
1.0	lap 2	39.413	8.261	+3.068
0.5	int	47.397	7.983	+3.642
0.0	FINISH	55.353	7.956	+4.126











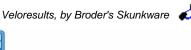
LOS ANGELES USA



Mixed Team Sprint

Audit Trail for 102/AUSTRALIA

Laps To Go	Stage	Time	Section	Diff +/-
2.5	int	14.560	14.560	+1.742
2.0	lap 1	23.579	9.018	+2.446
1.5	int	31.912	8.333	+3.021
1.0	lap 2	39.664	7.751	+3.319
0.5	int	47.789	8.125	+4.034
0.0	FINISH	55.999	8.209	+4.772





1 of 1





05/03/2017 17:52:13





LOS ANGELES USA



Mixed Team Sprint

Audit Trail for 103/JAPAN

Laps To Go	Stage	Time	Section	Diff +/-
2.5	int	12.818	12.818	+0.000
2.0	lap 1	21.133	8.314	+0.000
1.5	int	29.400	8.266	+0.509
1.0	lap 2	37.029	7.629	+0.684
0.5	int	50.452	13.422	+6.697
0.0	FINISH	59.317	8.865	+8.090















LOS ANGELES USA



Mixed Team Sprint

Audit Trail for 104/RUSSIA

Laps To Go	Stage	Time	Section	Diff +/-
2.5	int	13.304	13.304	+0.486
2.0	lap 1	21.571	8.266	+0.438
1.5	int	29.371	7.800	+0.480
1.0	lap 2	36.999	7.627	+0.654
0.5	int	44.696	7.697	+0.941
0.0	FINISH	52.456	7.759	+1.229











LOS ANGELES USA



Mixed Team Sprint

Audit Trail for 105/USA

Laps To Go	Stage	Time	Section	Diff +/-
2.5	int	13.509	13.509	+0.691
2.0	lap 1	21.422	7.913	+0.289
1.5	int	28.891	7.469	+0.000
1.0	lap 2	36.345	7.454	+0.000
0.5	int	43.755	7.409	+0.000
0.0	FINISH	51.227	7.472	+0.000











LOS ANGELES USA



Mixed Team Sprint

Audit Trail for 106/SPAIN

Laps To Go	Stage	Time	Section	Diff +/-
2.5	int	12.999	12.999	+0.181
2.0	lap 1	21.238	8.238	+0.105
1.5	int	29.040	7.802	+0.149
1.0	lap 2	36.824	7.783	+0.479
0.5	int	44.397	7.573	+0.642
0.0	FINISH	51.977	7.579	+0.750

Approved by

the College of Commisaires













LOS ANGELES USA



Women B 3km Individual Pursuit Final

Audit Trail for 91/BELGIUM 3/4

Laps To Go	Stage	Time	Section	Diff +/-
11.5	int	15.128	15.128	+0.674
11.0	lap 1	24.028	8.899	+1.125
10.5	int	32.432	8.403	+1.607
10.0	lap 2	40.761	8.329	+2.074
9.5	int	49.206	8.444	+2.525
9.0	lap 3	57.738	8.532	+2.853
8.5	int	1:06.388	8.649	+3.053
8.0	lap 4	1:15.114	8.725	+3.147
7.5	int	1:23.936	8.822	+3.049
7.0	lap 5	1:32.846	8.910	+2.808
6.5	int	1:41.799	8.953	+2.458
6.0	lap 6	1:50.762	8.962	+1.885
5.5	int	1:59.761	8.999	+1.202
5.0	lap 7	2:08.818	9.056	+0.509
4.5	int	2:17.899	9.080	-0.297
4.0	lap 8	2:27.002	9.103	-1.015
3.5	int	2:36.105	9.103	-1.852

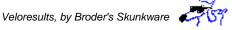
	Laps To Go	Stage	Time	Section	Diff +/-
•	3.0	lap 9	2:45.232	9.127	-2.722
	2.5	int	2:54.449	9.216	-3.517
	2.0	lap 10	3:03.640	9.190	-4.317
	1.5	int	3:12.802	9.162	-5.159
	1.0	lap 11	3:22.014	9.211	-5.936
	0.5	int	3:31.177	9.163	-6.678
	0.0	FINISH	3:40.451	9.274	-7.359

1 of 1 05/03/2017 17:55:24











LOS ANGELES USA



Women B 3km Individual Pursuit Final

Audit Trail for 94/GREAT BRITAIN 3/4

Laps To Go	Stage	Time	Section	Diff +/-
11.5	int	14.454	14.454	-0.674
11.0	lap 1	22.903	8.449	-1.125
10.5	int	30.825	7.921	-1.607
10.0	lap 2	38.687	7.862	-2.074
9.5	int	46.681	7.993	-2.525
9.0	lap 3	54.885	8.204	-2.853
8.5	int	1:03.335	8.450	-3.053
8.0	lap 4	1:11.967	8.631	-3.147
7.5	int	1:20.887	8.919	-3.049
7.0	lap 5	1:30.038	9.151	-2.808
6.5	int	1:39.341	9.303	-2.458
6.0	lap 6	1:48.877	9.536	-1.885
5.5	int	1:58.559	9.681	-1.202
5.0	lap 7	2:08.309	9.749	-0.509
4.5	int	2:18.196	9.887	+0.297
4.0	lap 8	2:28.017	9.821	+1.015
3.5	int	2:37.957	9.939	+1.852

Laps				
To Go	Stage	Time	Section	Diff +/-
3.0	lap 9	2:47.954	9.997	+2.722
2.5	int	2:57.966	10.011	+3.517
2.0	lap 10	3:07.957	9.990	+4.317
1.5	int	3:17.961	10.004	+5.159
1.0	lap 11	3:27.950	9.989	+5.936
0.5	int	3:37.855	9.904	+6.678
0.0	FINISH	3:47.810	9.955	+7.359

1 of 1 05/03/2017 17:55:24











2017 PARA-CYCLING TRACK WORLD CHAMPIONSHIPS LOS ANGELES USA



Women B 3km Individual Pursuit Final

Audit Trail for 95/GREAT BRITAIN Final

Laps				
To Go	Stage	Time	Section	Diff +/-
11.5	int	14.223	14.223	-1.141
11.0	lap 1	22.872	8.649	-1.455
10.5	int	31.187	8.314	-1.614
10.0	lap 2	39.414	8.226	-1.709
9.5	int	47.674	8.260	-1.756
9.0	lap 3	56.006	8.331	-1.866
8.5	int	1:04.447	8.441	-1.944
8.0	lap 4	1:13.011	8.563	-1.997
7.5	int	1:21.680	8.669	-2.035
7.0	lap 5	1:30.368	8.688	-2.129
6.5	int	1:39.113	8.744	-2.274
6.0	lap 6	1:47.904	8.791	-2.468
5.5	int	1:56.745	8.841	-2.669
5.0	lap 7	2:05.591	8.846	-2.903
4.5	int	2:14.462	8.870	-3.112
4.0	lap 8	2:23.358	8.896	-3.334
3.5	int	2:32.254	8.896	-3.578

Laps To Go	Stage	Time	Section	Diff +/-
3.0	lap 9	2:41.163	8.908	-3.844
2.5	int	2:50.104	8.941	-4.089
2.0	lap 10	2:59.075	8.971	-4.363
1.5	int	3:08.068	8.992	-4.655
1.0	lap 11	3:17.111	9.043	-4.936
0.5	int	3:26.180	9.069	-5.146
0.0	FINISH	3:35.341	9.160	-5.290

1 of 1 05/03/2017 17:55:24











2017 PARA-CYCLING TRACK WORLD CHAMPIONSHIPS LOS ANGELES USA



Women B 3km Individual Pursuit Final

Audit Trail for 92/GREAT BRITAIN Final

Laps To Go	Stage	Time	Section	Diff +/-
11.5	int	15.364	15.364	+1.141
11.0	lap 1	24.327	8.963	+1.455
10.5	int	32.801	8.473	+1.614
10.0	lap 2	41.123	8.322	+1.709
9.5	int	49.430	8.306	+1.756
9.0	lap 3	57.872	8.442	+1.866
8.5	int	1:06.391	8.518	+1.944
8.0	lap 4	1:15.008	8.617	+1.997
7.5	int	1:23.715	8.707	+2.035
7.0	lap 5	1:32.497	8.781	+2.129
6.5	int	1:41.387	8.889	+2.274
6.0	lap 6	1:50.372	8.985	+2.468
5.5	int	1:59.414	9.041	+2.669
5.0	lap 7	2:08.494	9.080	+2.903
4.5	int	2:17.574	9.079	+3.112
4.0	lap 8	2:26.692	9.118	+3.334
3.5	int	2:35.832	9.140	+3.578

Laps				
To Go	Stage	Time	Section	Diff +/-
3.0	lap 9	2:45.007	9.175	+3.844
2.5	int	2:54.193	9.185	+4.089
2.0	lap 10	3:03.438	9.245	+4.363
1.5	int	3:12.723	9.285	+4.655
1.0	lap 11	3:22.047	9.323	+4.936
0.5	int	3:31.326	9.279	+5.146
0.0	FINISH	3:40.631	9.304	+5.290

1 of 2 05/03/2017 17:55:24















Women B 3km Individual Pursuit Final

Audit Trail for 92/GREAT BRITAIN Final

Approved by the College of Commisaires

Veloresults, by Broder's Skunkware



2 of 2

05/03/2017 17:55:24







LOS ANGELES USA



Women B 4 km Individual Pursuit

Audit Trail for 97/RUSSIA

Laps To Go	Stage	Time	Section	Diff +/-
11.5	int	15.063	15.063	+0.984
11.0	lap 1	24.415	9.352	+1.784
10.5	int	33.492	9.076	+2.656
10.0	lap 2	42.575	9.083	+3.629
9.5	int	51.768	9.193	+4.711
9.0	lap 3	1:01.213	9.445	+5.983
8.5	int	1:10.796	9.582	+7.263
8.0	lap 4	1:20.491	9.695	+8.517
7.5	int	1:30.305	9.813	+9.811
7.0	lap 5	1:40.270	9.964	+11.161
6.5	int	1:50.263	9.993	+12.435
6.0	lap 6	2:00.335	10.072	+13.706
5.5	int	2:10.535	10.200	+15.060
5.0	lap 7	2:20.844	10.308	+16.467
4.5	int	2:31.220	10.376	+17.911
4.0	lap 8	2:41.632	10.412	+19.368
3.5	int	2:51.908	10.276	+20.706

Laps				
To Go	Stage	Time	Section	Diff +/-
3.0	lap 9	3:02.254	10.345	+22.092
2.5	int	3:12.692	10.438	+23.578
2.0	lap 10	3:23.099	10.406	+25.057
1.5	int	3:33.684	10.585	+26.720
1.0	lap 11	3:44.120	10.436	+27.572
0.5	int	3:54.608	10.487	+29.694
0.0	FINISH	4:04.808	10.199	+30.828

1 of 1 05/03/2017 17:41:44











LOS ANGELES USA



Women B 4 km Individual Pursuit

Audit Trail for 93/GREAT BRITAIN

Laps To Go	Stage	Time	Section	Diff +/-
11.5	int	14.752	14.752	+0.673
11.0	lap 1	23.911	9.159	+1.280
10.5	int	32.811	8.899	+1.975
10.0	lap 2	41.538	8.727	+2.592
9.5	int	50.244	8.705	+3.187
9.0	lap 3	58.988	8.744	+3.758
8.5	int	1:07.805	8.817	+4.272
8.0	lap 4	1:16.723	8.918	+4.749
7.5	int	1:25.740	9.016	+5.246
7.0	lap 5	1:34.853	9.113	+5.744
6.5	int	1:44.072	9.218	+6.244
6.0	lap 6	1:53.356	9.284	+6.727
5.5	int	2:02.754	9.397	+7.279
5.0	lap 7	2:12.210	9.456	+7.833
4.5	int	2:21.680	9.469	+8.371
4.0	lap 8	2:32.538	10.857	+10.274
3.5	int	2:40.898	8.359	+9.696

	Laps To Go	Stage	Time	Section	Diff +/-
•	3.0	lap 9	2:50.443	9.545	+10.281
	2.5	int	3:00.050	9.606	+10.936
	2.0	lap 10	3:09.681	9.631	+11.639
	1.5	int	3:19.297	9.616	+12.333
	1.0	lap 11	3:28.941	9.644	+12.393
	0.5	int	3:38.396	9.454	+13.482
	0.0	FINISH	3:47.939	9.543	+13.959











LOS ANGELES USA



Women B 4 km Individual Pursuit

Audit Trail for 96/GREECE

Laps To Go	Stage	Time	Section	Diff +/-
11.5	int	14.586	14.586	+0.507
11.0	lap 1	23.503	8.917	+0.872
10.5	int	32.143	8.640	+1.307
10.0	lap 2	40.908	8.765	+1.962
9.5	int	49.869	8.960	+2.812
9.0	lap 3	59.089	9.219	+3.859
8.5	int	1:08.496	9.407	+4.963
8.0	lap 4	1:18.036	9.539	+6.062
7.5	int	1:27.704	9.668	+7.210
7.0	lap 5	1:37.479	9.774	+8.370
6.5	int	1:47.267	9.788	+9.439
6.0	lap 6	1:57.160	9.893	+10.531
5.5	int	2:07.088	9.928	+11.613
5.0	lap 7	2:17.013	9.924	+12.636
4.5	int	2:26.939	9.926	+13.630
4.0	lap 8	2:37.792	10.853	+15.528
3.5	int	2:46.684	8.892	+15.482

Laps To Go	Stage	Time	Section	Diff +/-
3.0	lap 9	2:56.488	9.803	+16.326
2.5	int	3:06.303	9.815	+17.189
2.0	lap 10	3:16.082	9.778	+18.040
1.5	int	3:25.860	9.778	+18.896
1.0	lap 11	3:35.642	9.782	+19.094
0.5	int	3:45.330	9.688	+20.416
0.0	FINISH	3:54.893	9.563	+20.913











LOS ANGELES USA



Women B 4 km Individual Pursuit

Audit Trail for 94/GREAT BRITAIN

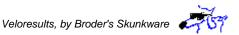
Laps To Go	Stage	Time	Section	Diff +/-
10 00	Stage	Tillie	Section	DIII +/-
11.5	int	14.680	14.680	+0.601
11.0	lap 1	23.397	8.717	+0.766
10.5	int	31.846	8.448	+1.010
10.0	lap 2	40.339	8.492	+1.393
9.5	int	48.887	8.547	+1.830
9.0	lap 3	57.559	8.672	+2.329
8.5	int	1:06.318	8.759	+2.785
8.0	lap 4	1:15.187	8.868	+3.213
7.5	int	1:24.112	8.925	+3.618
7.0	lap 5	1:33.083	8.971	+3.974
6.5	int	1:42.082	8.999	+4.254
6.0	lap 6	1:51.158	9.075	+4.529
5.5	int	2:00.221	9.063	+4.746
5.0	lap 7	2:09.240	9.019	+4.863
4.5	int	2:18.276	9.036	+4.967
4.0	lap 8	2:28.563	10.287	+6.299
3.5	int	2:36.555	7.992	+5.353

Laps				
To Go	Stage	Time	Section	Diff +/-
3.0	lap 9	2:45.539	8.983	+5.377
2.5	int	2:54.670	9.130	+5.556
2.0	lap 10	3:03.884	9.214	+5.842
1.5	int	3:13.145	9.260	+6.181
1.0	lap 11	3:22.458	9.313	+5.910
0.5	int	3:31.777	9.318	+6.863
0.0	FINISH	3:41.034	9.256	+7.054











LOS ANGELES USA



Women B 4 km Individual Pursuit

Audit Trail for 95/GREAT BRITAIN

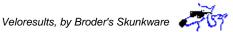
Laps To Go	Stago	Time	Coation	Diff +/-
10 00	Stage	Time	Section	DIII T /-
11.5	int	14.079	14.079	+0.000
11.0	lap 1	22.631	8.551	+0.000
10.5	int	30.836	8.205	+0.000
10.0	lap 2	38.946	8.109	+0.000
9.5	int	47.057	8.110	+0.000
9.0	lap 3	55.230	8.172	+0.000
8.5	int	1:03.533	8.303	+0.000
8.0	lap 4	1:11.974	8.440	+0.000
7.5	int	1:20.494	8.519	+0.000
7.0	lap 5	1:29.109	8.615	+0.000
6.5	int	1:37.828	8.719	+0.000
6.0	lap 6	1:46.629	8.801	+0.000
5.5	int	1:55.475	8.845	+0.000
5.0	lap 7	2:04.377	8.901	+0.000
4.5	int	2:13.309	8.932	+0.000
4.0	lap 8	2:22.264	8.954	+0.000
3.5	int	2:31.202	8.937	+0.000

Laps To Go	Stage	Time	Section	Diff +/-
3.0	lap 9	2:40.162	8.960	+0.000
2.5	int	2:49.114	8.951	+0.000
2.0	lap 10	2:58.042	8.928	+0.000
1.5	int	3:06.964	8.921	+0.000
1.0	lap 11	3:16.548	9.584	+0.000
0.5	int	3:24.914	8.365	+0.000
0.0	FINISH	3:33.980	9.066	+0.000











LOS ANGELES USA



Women B 4 km Individual Pursuit

Audit Trail for 99/USA

Laps		-		D://
To Go	Stage	Time	Section	Diff +/-
11.5	int	14.776	14.776	+0.697
11.0	lap 1	24.070	9.294	+1.439
10.5	int	32.859	8.788	+2.023
10.0	lap 2	41.497	8.637	+2.551
9.5	int	50.152	8.655	+3.095
9.0	lap 3	58.872	8.719	+3.642
8.5	int	1:07.649	8.777	+4.116
8.0	lap 4	1:16.524	8.874	+4.550
7.5	int	1:25.440	8.916	+4.946
7.0	lap 5	1:34.453	9.012	+5.344
6.5	int	1:43.491	9.037	+5.663
6.0	lap 6	1:52.621	9.129	+5.992
5.5	int	2:01.777	9.156	+6.302
5.0	lap 7	2:10.962	9.185	+6.585
4.5	int	2:20.151	9.188	+6.842
4.0	lap 8	2:29.393	9.242	+7.129
3.5	int	2:38.616	9.223	+7.414

	Laps To Go	Stage	Time	Section	Diff +/-
•	3.0	lap 9	2:47.862	9.245	+7.700
	2.5	int	2:57.123	9.261	+8.009
	2.0	lap 10	3:06.412	9.289	+8.370
	1.5	int	3:15.692	9.279	+8.728
	1.0	lap 11	3:26.500	10.807	+9.952
	0.5	int	3:35.501	9.000	+10.587
	0.0	FINISH	3:43.642	8.141	+9.662











LOS ANGELES USA



Women B 4 km Individual Pursuit

Audit Trail for 92/GREAT BRITAIN

Laps To Go	Stage	Time	Section	Diff +/-
11.5	int	15.071	15.071	+0.992
11.0	lap 1	23.965	8.893	+1.334
10.5	int	32.410	8.445	+1.574
10.0	lap 2	40.684	8.273	+1.738
9.5	int	48.960	8.276	+1.903
9.0	lap 3	57.313	8.352	+2.083
8.5	int	1:05.772	8.459	+2.239
8.0	lap 4	1:14.337	8.565	+2.363
7.5	int	1:23.021	8.684	+2.527
7.0	lap 5	1:31.700	8.678	+2.591
6.5	int	1:40.487	8.787	+2.659
6.0	lap 6	1:49.349	8.862	+2.720
5.5	int	1:58.271	8.921	+2.796
5.0	lap 7	2:07.194	8.922	+2.817
4.5	int	2:16.203	9.009	+2.894
4.0	lap 8	2:25.181	8.977	+2.917
3.5	int	2:34.208	9.026	+3.006

Laps				
To Go	Stage	Time	Section	Diff +/-
3.0	lap 9	2:43.217	9.009	+3.055
2.5	int	2:52.249	9.032	+3.135
2.0	lap 10	3:01.277	9.027	+3.235
1.5	int	3:10.328	9.051	+3.364
1.0	lap 11	3:19.369	9.041	+2.821
0.5	int	3:28.388	9.018	+3.474
0.0	FINISH	3:37.342	8.954	+3.362











LOS ANGELES USA



Women B 4 km Individual Pursuit

Audit Trail for 91/BELGIUM

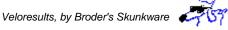
Laps				
To Go	Stage	Time	Section	Diff +/-
11.5	int	15.181	15.181	+1.102
11.0	lap 1	23.972	8.791	+1.341
10.5	int	32.354	8.382	+1.518
10.0	lap 2	40.672	8.318	+1.726
9.5	int	49.053	8.381	+1.996
9.0	lap 3	57.538	8.484	+2.308
8.5	int	1:06.177	8.639	+2.644
8.0	lap 4	1:14.889	8.711	+2.915
7.5	int	1:23.695	8.806	+3.201
7.0	lap 5	1:32.618	8.923	+3.509
6.5	int	1:41.534	8.916	+3.706
6.0	lap 6	1:50.475	8.941	+3.846
5.5	int	1:59.417	8.942	+3.942
5.0	lap 7	2:08.370	8.953	+3.993
4.5	int	2:17.361	8.990	+4.052
4.0	lap 8	2:26.377	9.016	+4.113
3.5	int	2:35.406	9.029	+4.204

	Laps To Go	Stage	Time	Section	Diff +/-
•	3.0	lap 9	2:44.473	9.066	+4.311
	2.5	int	2:53.514	9.041	+4.400
	2.0	lap 10	3:02.569	9.054	+4.527
	1.5	int	3:11.615	9.045	+4.651
	1.0	lap 11	3:20.672	9.057	+4.124
	0.5	int	3:29.708	9.035	+4.794
	0.0	FINISH	3:38.780	9.072	+4.800















Women B 4 km Individual Pursuit

Audit Trail for 91/BELGIUM

Approved by

the College of Commisaires











LOS ANGELES USA



Womens B 1km TT

Audit Trail for 93/GREAT BRITAIN

Laps To Go	Stage	Time	Section	Diff +/-
3.5	int	13.912	13.912	+0.296
3.0	lap 1	22.075	8.163	+0.319
2.5	int	29.769	7.693	+0.246
2.0	lap 2	37.448	7.678	+0.209
1.5	int	45.350	7.902	+0.279
1.0	lap 3	53.590	8.240	+0.525
0.5	int	1:02.171	8.580	+0.944
0.0	FINISH	1:11.089	8.918	+1.537











LOS ANGELES USA



Womens B 1km TT

Audit Trail for 96/GREECE

Laps To Go	Stage	Time	Section	Diff +/-
3.5	int	14.984	14.984	+1.368
3.0	lap 1	23.846	8.861	+2.090
2.5	int	32.300	8.453	+2.777
2.0	lap 2	40.766	8.466	+3.527
1.5	int	49.378	8.612	+4.307
1.0	lap 3	58.216	8.837	+5.151
0.5	int	1:07.292	9.076	+6.065
0.0	FINISH	1:16.582	9.289	+7.030













LOS ANGELES USA



Womens B 1km TT

Audit Trail for 94/GREAT BRITAIN

Laps				
To Go	Stage	Time	Section	Diff +/-
3.5	int	14.167	14.167	+0.551
3.0	lap 1	22.526	8.358	+0.770
2.5	int	30.429	7.903	+0.906
2.0	lap 2	38.207	7.777	+0.968
1.5	int	46.130	7.923	+1.059
1.0	lap 3	54.224	8.093	+1.159
0.5	int	1:02.546	8.322	+1.319
0.0	FINISH	1:11.115	8.568	+1.563











LOS ANGELES USA



Womens B 1km TT

Audit Trail for 98/RUSSIA

Laps To Go	Stage	Time	Section	Diff +/-
10 00	Slaye	Tillie	Section	DIII T/-
3.5	int	13.995	13.995	+0.379
3.0	lap 1	22.468	8.472	+0.712
2.5	int	30.567	8.099	+1.044
2.0	lap 2	38.694	8.127	+1.455
1.5	int	47.006	8.312	+1.935
1.0	lap 3	55.632	8.626	+2.567
0.5	int	1:04.586	8.953	+3.359
0.0	FINISH	1:13.831	9.245	+4.279











LOS ANGELES USA



Womens B 1km TT

Audit Trail for 99/USA

Laps To Go	Stage	Time	Section	Diff +/-
3.5	int	14.499	14.499	+0.883
3.0	lap 1	23.372	8.872	+1.616
2.5	int	31.762	8.389	+2.239
2.0	lap 2	40.078	8.316	+2.839
1.5	int	48.395	8.316	+3.324
1.0	lap 3	56.871	8.475	+3.806
0.5	int	1:05.422	8.550	+4.195
0.0	FINISH	1:14.172	8.750	+4.620











LOS ANGELES USA



Womens B 1km TT

Audit Trail for 91/BELGIUM

Laps				
To Go	Stage	Time	Section	Diff +/-
3.5	int	15.085	15.085	+1.469
3.0	lap 1	23.711	8.625	+1.955
2.5	int	31.723	8.011	+2.200
2.0	lap 2	39.551	7.828	+2.312
1.5	int	47.293	7.742	+2.222
1.0	lap 3	55.167	7.874	+2.102
0.5	int	1:03.201	8.033	+1.974
0.0	FINISH	1:11.416	8.215	+1.864











LOS ANGELES USA

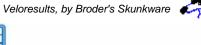


Womens B 1km TT

Audit Trail for 92/GREAT BRITAIN

Laps To Go	Stage	Time	Section	Diff +/-
3.5	int	15.018	15.018	+1.402
3.0	lap 1	23.588	8.570	+1.832
2.5	int	31.764	8.175	+2.241
2.0	lap 2	39.802	8.038	+2.563
1.5	int	47.913	8.110	+2.842
1.0	lap 3	56.076	8.163	+3.011
0.5	int	1:04.347	8.271	+3.120
0.0	FINISH	1:12.756	8.408	+3.204











LOS ANGELES USA



Womens B 1km TT

Audit Trail for 95/GREAT BRITAIN

Laps To Go	Stage	Time	Section	Diff +/-
10 00	Slaye	Tillie	Section	DIII T/-
3.5	int	13.616	13.616	+0.000
3.0	lap 1	21.756	8.139	+0.000
2.5	int	29.523	7.766	+0.000
2.0	lap 2	37.239	7.716	+0.000
1.5	int	45.071	7.831	+0.000
1.0	lap 3	53.065	7.993	+0.000
0.5	int	1:01.227	8.162	+0.000
0.0	FINISH	1:09.552	8.325	+0.000

Approved by

the College of Commisaires











LOS ANGELES USA



Women C2 3 km Individual Pursuit Final

Audit Trail for 111 DIEPOLDOVA, Tereza

Laps				- · · ·
To Go	Stage	Time	Section	Diff +/-
11.5	int	19.112	19.112	+3.094
11.0	lap 1	30.541	11.429	+3.592
10.5	int	41.484	10.942	+3.664
10.0	lap 2	52.606	11.122	+3.957
9.5	int	1:03.957	11.350	+4.544
9.0	lap 3	1:15.551	11.594	+5.595
8.5	int	1:27.458	11.906	+6.928
8.0	lap 4	1:39.760	12.302	+8.725
7.5	int	1:51.850	12.090	+10.423
7.0	lap 5	2:05.464	13.614	+11.246
6.5	int	2:19.246	13.782	+16.741
6.0	lap 6	2:32.695	13.448	+18.750
5.5	int	2:45.986	13.291	+20.758
5.0	lap 7	2:59.188	13.202	+22.747
4.5	int	3:12.288	13.099	+24.485
4.0	lap 8	3:26.468	14.180	+27.080

1 of 2

05/03/2017 17:47:03













Women C2 3 km Individual Pursuit Final

Audit Trail for 111 DIEPOLDOVA, Tereza

Approved by
the College of Commisaires











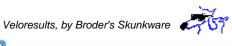
LOS ANGELES USA



Women C2 500m Time Trial

Audit Trail for 111 DIEPOLDOVA, Tereza

Laps To Go	Stage	Time	Section	Diff +/-
1.5	int	19.607	19.607	+4.107
1.0	lap 1	31.006	11.398	+5.943
0.5	int	41.660	10.654	+7.563
0.0	FINISH	52.141	10.481	+8.949









LOS ANGELES USA



Women C2 500m Time Trial

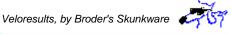
Audit Trail for 110 REID, Amanda

Laps To Go	Stage	Time	Section	Diff +/-
1.5	int	15.500	15.500	+0.000
1.0	lap 1	25.063	9.563	+0.000
0.5	int	34.097	9.033	+0.000
0.0	FINISH	43.192	9.095	+0.000

Approved by

the College of Commisaires













LOS ANGELES USA



Women C3 3 km Individual Pursuit Final

Audit Trail for 121 WHITMORE, Jamie

Laps To Go	Stage	Time	Section	Diff +/-
11.5	int	15.539	15.539	+0.000
11.0	lap 1	26.153	10.614	+0.000
10.5	int	36.493	10.339	+0.630
10.0	lap 2	46.780	10.287	+1.296
9.5	int	57.073	10.292	+1.610
9.0	lap 3	1:07.293	10.219	+1.571
8.5	int	1:17.563	10.270	+1.319
8.0	lap 4	1:27.850	10.286	+1.093
7.5	int	1:38.238	10.388	+0.986
7.0	lap 5	1:48.604	10.366	+0.906
6.5	int	1:59.011	10.406	+0.849
6.0	lap 6	2:09.468	10.457	+0.735
5.5	int	2:19.970	10.501	+0.688
5.0	lap 7	2:30.504	10.534	+0.695
4.5	int	2:41.078	10.573	+0.764
4.0	lap 8	2:51.605	10.526	+0.705
3.5	int	3:02.113	10.508	+0.714

	Laps				
Ī	Го Go	Stage	Time	Section	Diff +/-
	3.0	lap 9	3:12.626	10.512	+0.633
:	2.5	int	3:23.133	10.507	+0.487
	2.0	lap 10	3:33.695	10.561	+0.256
	1.5	int	3:44.298	10.603	+0.169
	1.0	lap 11	3:54.899	10.601	+0.064
(0.5	int	4:05.532	10.632	+0.121
(0.0	FINISH	4:16.164	10.632	+0.137









LOS ANGELES USA



Women C3 3 km Individual Pursuit Final

Audit Trail for 120 KENNEDY, Simone

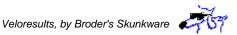
Laps To Go	Stage	Time	Costion	Diff +/-
10 00	Stage	Tille	Section	DIII T /-
11.5	int	16.400	16.400	+0.861
11.0	lap 1	26.318	9.917	+0.165
10.5	int	35.863	9.545	+0.000
10.0	lap 2	45.484	9.620	+0.000
9.5	int	55.463	9.979	+0.000
9.0	lap 3	1:05.722	10.258	+0.000
8.5	int	1:16.244	10.521	+0.000
8.0	lap 4	1:26.757	10.513	+0.000
7.5	int	1:37.252	10.495	+0.000
7.0	lap 5	1:47.698	10.445	+0.000
6.5	int	1:58.162	10.464	+0.000
6.0	lap 6	2:08.733	10.571	+0.000
5.5	int	2:19.282	10.548	+0.000
5.0	lap 7	2:29.809	10.526	+0.000
4.5	int	2:40.314	10.505	+0.000
4.0	lap 8	2:50.900	10.586	+0.000
3.5	int	3:01.399	10.498	+0.000

٠.					
	Laps To Go	Stage	Time	Section	Diff +/-
	3.0	lap 9	3:11.993	10.594	+0.000
	2.5	int	3:22.646	10.652	+0.000
	2.0	lap 10	3:33.439	10.793	+0.000
	1.5	int	3:44.129	10.689	+0.000
	1.0	lap 11	3:54.835	10.706	+0.000
	0.5	int	4:05.411	10.576	+0.000
	0.0	FINISH	4:16.027	10.615	+0.000















Women C3 3 km Individual Pursuit Final

Audit Trail for 120 KENNEDY, Simone

Approved by the College of Commisaires











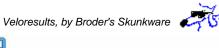
LOS ANGELES USA



Women C3 500m Time Trial

Audit Trail for 120 KENNEDY, Simone

Laps To Go	Stage	Time	Section	Diff +/-
1.5	int	16.201	16.201	+1.361
1.0	lap 1	25.893	9.691	+1.280
0.5	int	35.034	9.140	+0.927
0.0	FINISH	44.171	9.136	+0.531











LOS ANGELES USA



Women C3 500m Time Trial

Audit Trail for 121 WHITMORE, Jamie

Laps To Go	Stage	Time	Section	Diff +/-
1.5	int	14.840	14.840	+0.000
1.0	lap 1	24.613	9.773	+0.000
0.5	int	34.107	9.493	+0.000
0.0	FINISH	43.640	9.533	+0.000

Approved by

the College of Commisaires













2017 PARA-CYCLING TRACK WORLD CHAMPIONSHIPS LOS ANGELES USA



Women C4 IP Final

Audit Trail for 132 MORELLI, Shawn Final

Laps To Go	Stage	Time	Section	Diff +/-
10 00	Stage	Time	Section	DIII T /-
11.5	int	14.813	14.813	-0.873
11.0	lap 1	24.572	9.758	-0.916
10.5	int	33.898	9.326	-1.040
10.0	lap 2	43.126	9.228	-1.261
9.5	int	52.438	9.311	-1.658
9.0	lap 3	1:01.881	9.443	-2.219
8.5	int	1:11.470	9.589	-2.840
8.0	lap 4	1:21.148	9.677	-3.328
7.5	int	1:30.869	9.721	-3.947
7.0	lap 5	1:40.623	9.753	-4.628
6.5	int	1:50.462	9.838	-5.301
6.0	lap 6	2:00.320	9.858	-5.998
5.5	int	2:10.210	9.890	-6.785
5.0	lap 7	2:20.083	9.873	-7.646
4.5	int	2:29.977	9.893	-8.152
4.0	lap 8	2:39.844	9.866	-8.500
3.5	int	2:49.624	9.780	-9.065

Laps To Go	Stage	Time	Section	Diff +/-
3.0	lap 9	2:59.334	9.709	-9.759
2.5	int	3:09.857	10.522	-9.293
2.0	lap 10	3:39.581	29.724	+10.321
1.5	int	3:50.036	10.455	-10.555

1 of 1 05/03/2017 17:57:34











LOS ANGELES USA



Women C4 IP Final

Audit Trail for

131 MOLNAR, Marie-claude Final

Laps To Go	Stage	Time	Section	Diff +/-
11.5	int	15.686	15.686	+0.873
11.0	lap 1	25.488	9.802	+0.916
10.5	int	34.938	9.449	+1.040
10.0	lap 2	44.387	9.449	+1.261
9.5	int	54.096	9.708	+1.658
9.0	lap 3	1:04.100	10.003	+2.219
8.5	int	1:14.310	10.210	+2.840
8.0	lap 4	1:24.476	10.166	+3.328
7.5	int	1:34.816	10.339	+3.947
7.0	lap 5	1:45.251	10.435	+4.628
6.5	int	1:55.763	10.511	+5.301
6.0	lap 6	2:06.318	10.555	+5.998
5.5	int	2:16.995	10.676	+6.785
5.0	lap 7	2:27.729	10.733	+7.646
4.5	int	2:38.129	10.400	+8.152
4.0	lap 8	2:48.344	10.214	+8.500
3.5	int	2:58.689	10.344	+9.065

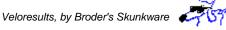
Laps To Go	Stage	Time	Section	Diff +/-
3.0	lap 9	3:09.093	10.404	+9.759
2.5	int	3:19.150	10.057	+9.293
2.0	lap 10	3:29.260	10.109	-10.321
1.5	int	4:00.591	31.331	+10.555
1.0	lap 11	4:04.372	3.780	
0.5	int	4:23.422	19.049	

1 of 2 05/03/2017 17:57:34















Women C4 IP Final

Audit Trail for 131 MOLNAR, Marie-claude Final

Approved by

the College of Commisaires











LOS ANGELES USA



Women C4 3km Individual Pursuit

Audit Trail for 130 LEMON, Meg

Laps To Go	Stage	Time	Section	Diff +/-
11.5	int	15.604	15.604	+0.890
11.0	lap 1	25.659	10.054	+1.171
10.5	int	35.250	9.591	+1.513
10.0	lap 2	44.640	9.389	+1.752
9.5	int	54.131	9.491	+2.007
9.0	lap 3	1:03.727	9.596	+2.233
8.5	int	1:13.532	9.804	+2.549
8.0	lap 4	1:23.460	9.928	+2.904
7.5	int	1:33.553	10.092	+3.330
7.0	lap 5	1:43.728	10.175	+3.789
6.5	int	1:54.011	10.283	+4.357
6.0	lap 6	2:04.300	10.289	+4.831
5.5	int	2:14.652	10.351	+5.392
5.0	lap 7	2:24.922	10.270	+5.785
4.5	int	2:35.313	10.390	+6.341
4.0	lap 8	2:45.787	10.474	+6.419
3.5	int	2:56.282	10.494	+6.885

Laps				
To Go	Stage	Time	Section	Diff +/-
3.0	lap 9	3:06.828	10.546	+7.255
2.5	int	3:17.363	10.534	+8.823
2.0	lap 10	3:27.895	10.532	+9.463
1.5	int	3:38.514	10.619	+10.122
1.0	lap 11	3:49.136	10.621	+10.732
0.5	int	3:59.839	10.703	+11.323
0.0	FINISH	4:10.511	10.671	+11.806











LOS ANGELES USA



Women C4 3km Individual Pursuit

Audit Trail for 132 MORELLI, Shawn

Laps				-
To Go	Stage	Time	Section	Diff +/-
11.5	int	14.714	14.714	+0.000
11.0	lap 1	24.488	9.774	+0.000
10.5	int	33.737	9.249	+0.000
10.0	lap 2	42.888	9.151	+0.000
9.5	int	52.124	9.236	+0.000
9.0	lap 3	1:01.494	9.370	+0.000
8.5	int	1:10.983	9.488	+0.000
8.0	lap 4	1:20.556	9.573	+0.000
7.5	int	1:30.223	9.666	+0.000
7.0	lap 5	1:39.939	9.715	+0.000
6.5	int	1:49.654	9.714	+0.000
6.0	lap 6	1:59.469	9.815	+0.000
5.5	int	2:09.260	9.790	+0.000
5.0	lap 7	2:19.137	9.877	+0.000
4.5	int	2:28.972	9.835	+0.000
4.0	lap 8	2:39.368	10.395	+0.000
3.5	int	2:49.397	10.028	+0.000

Laps				
To Go	Stage	Time	Section	Diff +/-
3.0	lap 9	2:59.573	10.176	+0.000
2.5	int	3:08.540	8.967	+0.000
2.0	lap 10	3:18.432	9.892	+0.000
1.5	int	3:28.392	9.960	+0.000
1.0	lap 11	3:38.404	10.011	+0.000
0.5	int	3:48.516	10.112	+0.000
0.0	FINISH	3:58.705	10.188	+0.000











LOS ANGELES USA



Women C4 3km Individual Pursuit

Audit Trail for 131 MOLNAR, Marie-claude

Laps				
To Go	Stage	Time	Section	Diff +/-
11.5	int	15.762	15.762	+1.048
11.0	lap 1	26.281	10.519	+1.793
10.5	int	36.504	10.223	+2.767
10.0	lap 2	46.595	10.090	+3.707
9.5	int	56.543	9.947	+4.419
9.0	lap 3	1:06.417	9.874	+4.923
8.5	int	1:16.330	9.913	+5.347
8.0	lap 4	1:26.332	10.001	+5.776
7.5	int	1:36.462	10.130	+6.239
7.0	lap 5	1:46.740	10.278	+6.801
6.5	int	1:57.132	10.391	+7.478
6.0	lap 6	2:07.498	10.365	+8.029
5.5	int	2:17.859	10.361	+8.599
5.0	lap 7	2:28.200	10.340	+9.063
4.5	int	2:38.475	10.274	+9.503
4.0	lap 8	2:48.700	10.225	+9.332
3.5	int	2:58.803	10.102	+9.406

Laps				
To Go	Stage	Time	Section	Diff +/-
3.0	lap 9	3:09.754	10.951	+10.181
2.5	int	3:24.883	15.128	+16.343
2.0	lap 10	3:28.960	4.076	+10.528
1.5	int	3:38.910	9.950	+10.518
1.0	lap 11	3:49.168	10.257	+10.764
0.5	int	3:59.344	10.176	+10.828
0.0	FINISH	4:09.265	9.921	+10.560















Women C4 3km Individual Pursuit

Audit Trail for 131 MOLNAR, Marie-claude

Approved by the College of Commisaires











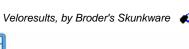
LOS ANGELES USA



Women C4 500m Time Trial

Audit Trail for 130 LEMON, Meg

Laps To Go	Stage	Time	Section	Diff +/-
1.5	int	15.165	15.165	+0.711
1.0	lap 1	24.784	9.618	+0.933
0.5	int	33.810	9.026	+1.063
0.0	FINISH	42.820	9.009	+1.245











LOS ANGELES USA

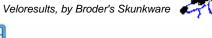


Women C4 500m Time Trial

Audit Trail for 131 MOLNAR, Marie-claude

Laps To Go	Stage	Time	Section	Diff +/-
1.5	int	14.960	14.960	+0.506
1.0	lap 1	24.341	9.381	+0.490
0.5	int	33.453	9.111	+0.706
0.0	FINISH	42.606	9.152	+1.031













LOS ANGELES USA



Women C4 500m Time Trial

Audit Trail for 132 MORELLI, Shawn

Laps To Go	Stage	Time	Section	Diff +/-
1.5	int	14.454	14.454	+0.000
1.0	lap 1	23.851	9.397	+0.000
0.5	int	32.747	8.896	+0.000
0.0	FINISH	41.575	8.827	+0.000

Approved by

the College of Commisaires













Women C5 IP Finals

Audit Trail for 141 BOSCO, Samantha Final

Laps To Go	Stage	Time	Section	Diff +/-
11.5	int	14.972	14.972	-0.308
11.0	lap 1	24.374	9.402	-0.796
10.5	int	33.458	9.084	-1.466
10.0	lap 2	42.502	9.044	-2.279
9.5	int	51.578	9.075	-3.066
9.0	lap 3	1:00.776	9.197	-3.741
8.5	int	1:10.089	9.313	-4.254
8.0	lap 4	1:19.373	9.283	-4.823
7.5	int	1:28.738	9.365	-5.235
7.0	lap 5	1:38.150	9.411	-5.652
6.5	int	1:47.621	9.470	-6.001
6.0	lap 6	1:57.125	9.504	-6.333
5.5	int	2:06.755	9.629	-6.565
5.0	lap 7	2:16.499	9.744	-6.727
4.5	int	2:26.330	9.830	-6.837
4.0	lap 8	2:36.216	9.885	-6.905
3.5	int	2:46.200	9.983	-6.856

Laps				
To Go	Stage	Time	Section	Diff +/-
3.0	lap 9	2:56.257	10.057	-6.799
2.5	int	3:06.390	10.133	-6.662
2.0	lap 10	3:16.543	10.152	-6.558
1.5	int	3:26.767	10.224	-6.378
1.0	lap 11	3:36.969	10.202	-6.266
0.5	int	3:47.219	10.249	-6.154
0.0	FINISH	3:57.581	10.362	-5.974

1 of 1 05/03/2017 17:58:00











2017 PARA-CYCLING TRACK LOS ANGELES WORLD CHAMPIONSHIPS USA



Women C5 IP Finals

Audit Trail for 142 SCHUBLE, Jennifer Final

Laps To Go	Stage	Time	Section	Diff +/-
11.5	int	15.280	15.280	+0.308
11.0	lap 1	25.170	9.889	+0.796
10.5	int	34.924	9.754	+1.466
10.0	lap 2	44.781	9.856	+2.279
9.5	int	54.644	9.863	+3.066
9.0	lap 3	1:04.517	9.873	+3.741
8.5	int	1:14.343	9.825	+4.254
8.0	lap 4	1:24.196	9.853	+4.823
7.5	int	1:33.973	9.777	+5.235
7.0	lap 5	1:43.802	9.828	+5.652
6.5	int	1:53.622	9.820	+6.001
6.0	lap 6	2:03.458	9.835	+6.333
5.5	int	2:13.320	9.862	+6.565
5.0	lap 7	2:23.226	9.906	+6.727
4.5	int	2:33.167	9.940	+6.837
4.0	lap 8	2:43.121	9.954	+6.905
3.5	int	2:53.056	9.935	+6.856

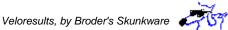
Laps				
To Go	Stage	Time	Section	Diff +/-
3.0	lap 9	3:03.056	10.000	+6.799
2.5	int	3:13.052	9.995	+6.662
2.0	lap 10	3:23.101	10.049	+6.558
1.5	int	3:33.145	10.043	+6.378
1.0	lap 11	3:43.235	10.090	+6.266
0.5	int	3:53.373	10.138	+6.154
0.0	FINISH	4:03.555	10.181	+5.974

1 of 2 05/03/2017 17:58:00











LOS ANGELES USA



Women C5 IP Finals

Audit Trail for 142 SCHUBLE, Jennifer Final

Approved by

the College of Commisaires











LOS ANGELES USA



Women C5 3km Individual Pursuit

Audit Trail for 142 SCHUBLE, Jennifer

Laps	Ct	Time	0 ::	D:#/
To Go	Stage	Time	Section	Diff +/-
11.5	int	14.666	14.666	+0.012
11.0	lap 1	24.450	9.784	+0.376
10.5	int	34.220	9.769	+0.959
10.0	lap 2	44.138	9.918	+1.868
9.5	int	54.102	9.964	+2.802
9.0	lap 3	1:04.099	9.996	+3.673
8.5	int	1:14.065	9.965	+4.416
8.0	lap 4	1:23.959	9.894	+4.870
7.5	int	1:33.861	9.901	+5.206
7.0	lap 5	1:43.771	9.909	+5.406
6.5	int	1:53.728	9.957	+5.645
6.0	lap 6	2:03.679	9.950	+5.730
5.5	int	2:13.610	9.931	+5.769
5.0	lap 7	2:23.517	9.907	+5.662
4.5	int	2:33.445	9.928	+5.612
4.0	lap 8	2:43.370	9.925	+5.447
3.5	int	2:53.342	9.971	+5.312

Laps To Go	Stage	Time	Section	Diff +/-
3.0	lap 9	3:03.265	9.923	+5.022
2.5	int	3:13.212	9.947	+4.693
2.0	lap 10	3:23.198	9.986	+4.333
1.5	int	3:33.204	10.005	+3.957
1.0	lap 11	3:43.212	10.007	+3.448
0.5	int	3:53.303	10.090	+3.071
0.0	FINISH	4:03.492	10.189	+2.576











LOS ANGELES USA



Women C5 3km Individual Pursuit

Audit Trail for 140 HARKOWSKA, Anna

Laps	01	T	0 11	D:// . /
To Go	Stage	Time	Section	Diff +/-
11.5	int	14.654	14.654	+0.000
11.0	lap 1	24.074	9.419	+0.000
10.5	int	33.332	9.258	+0.071
10.0	lap 2	42.771	9.439	+0.501
9.5	int	52.292	9.520	+0.992
9.0	lap 3	1:01.954	9.662	+1.528
8.5	int	1:11.780	9.825	+2.131
8.0	lap 4	1:21.789	10.009	+2.700
7.5	int	1:31.792	10.002	+3.137
7.0	lap 5	1:41.934	10.142	+3.569
6.5	int	1:52.078	10.143	+3.995
6.0	lap 6	2:02.162	10.084	+4.213
5.5	int	2:12.154	9.991	+4.313
5.0	lap 7	2:22.322	10.167	+4.467
4.5	int	2:32.551	10.229	+4.718
4.0	lap 8	2:42.907	10.355	+4.984
3.5	int	2:53.194	10.286	+5.164

Laps				
To Go	Stage	Time	Section	Diff +/-
3.0	lap 9	3:03.555	10.361	+5.312
2.5	int	3:13.752	10.196	+5.233
2.0	lap 10	3:24.043	10.291	+5.178
1.5	int	3:34.201	10.157	+4.954
1.0	lap 11	3:44.416	10.215	+4.652
0.5	int	3:54.517	10.101	+4.285
0.0	FINISH	4:04.475	9.957	+3.559











LOS ANGELES USA



Women C5 3km Individual Pursuit

Audit Trail for 141 BOSCO, Samantha


Laps To Go	Stage	Time	Section	Diff +/-
10 G0	Stage	Tillie	Section	DIII T/-
11.5	int	14.983	14.983	+0.329
11.0	lap 1	24.310	9.327	+0.236
10.5	int	33.261	8.951	+0.000
10.0	lap 2	42.270	9.008	+0.000
9.5	int	51.300	9.030	+0.000
9.0	lap 3	1:00.426	9.125	+0.000
8.5	int	1:09.649	9.223	+0.000
8.0	lap 4	1:19.089	9.440	+0.000
7.5	int	1:28.655	9.565	+0.000
7.0	lap 5	1:38.365	9.710	+0.000
6.5	int	1:48.083	9.718	+0.000
6.0	lap 6	1:57.949	9.865	+0.000
5.5	int	2:07.841	9.891	+0.000
5.0	lap 7	2:17.855	10.013	+0.000
4.5	int	2:27.833	9.978	+0.000
4.0	lap 8	2:37.923	10.089	+0.000
3.5	int	2:48.030	10.106	+0.000

Laps				
To Go	Stage	Time	Section	Diff +/-
3.0	lap 9	2:58.243	10.213	+0.000
2.5	int	3:08.519	10.276	+0.000
2.0	lap 10	3:18.865	10.345	+0.000
1.5	int	3:29.247	10.382	+0.000
1.0	lap 11	3:39.764	10.517	+0.000
0.5	int	3:50.232	10.467	+0.000
0.0	FINISH	4:00.916	10.684	+0.000















Women C5 3km Individual Pursuit

Audit Trail for 141 BOSCO, Samantha

Approved by the College of Commisaires











LOS ANGELES USA

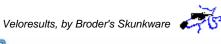


Women C5 500m Time Trial

Audit Trail for 141 BOSCO, Samantha

	Laps o Go	Stage	Time	Section	Diff +/-
	1.5	int	14.407	14.407	+0.756
	1.0	lap 1	23.245	8.838	+0.975
(0.5	int	31.623	8.378	+0.841
(0.0	FINISH	40.022	8.399	+0.440

05/03/2017 17:45:47









LOS ANGELES USA



Women C5 500m Time Trial

Audit Trail for 142 SCHUBLE, Jennifer

Laps To Go	Stage	Time	Section	Diff +/-
1.5	int	13.651	13.651	+0.000
1.0	lap 1	22.270	8.618	+0.000
0.5	int	30.782	8.512	+0.000
0.0	FINISH	39.582	8.800	+0.000

Approved by

the College of Commisaires









