



## Team Pursuit Finals - U17 W/F

Race Distance: 12 laps - 3000m

# Audit Trail for 203/COMPOSITE QUÉBEC 3/4

Laps				
To Go	Stage	Time	Section	Diff +/-
11.5	int	14.866	14.866	-0.121
11.0	lap 1	24.233	9.367	-0.518
10.5	int	33.516	9.283	-1.000
10.0	lap 2	42.671	9.154	-1.314
9.5	int	52.206	9.535	-1.193
9.0	lap 3	1:01.508	9.302	-0.925
8.5	int	1:11.125	9.616	-0.574
8.0	lap 4	1:20.918	9.793	+0.224
7.5	int	1:31.043	10.125	+0.972
7.0	lap 5	1:40.649	9.605	+0.678
6.5	int	1:50.638	9.989	+0.567
6.0	lap 6	2:00.721	10.083	+0.759
5.5	int	2:10.959	10.238	+0.977
5.0	lap 7	2:20.531	9.571	+1.123
4.5	int	2:30.304	9.772	+1.111
4.0	lap 8	2:39.961	9.657	+0.704
3.5	int	2:50.083	10.121	+0.618
3.0	lap 9	3:00.257	10.173	+0.462
2.5	int	3:10.002	9.744	+0.473
2.0	lap 10	3:20.046	10.044	+0.717

Laps To Go	Stage	Time	Section	Diff +/-
1.5	int	3:30.414	10.367	+0.986
1.0	lap 11	3:40.726	10.312	+1.072
0.5	int	3:50.426	9.700	+0.581
0.0	FINISH	4:00.415	9.712	+0.536





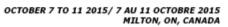














## Team Pursuit Finals - U17 W/F

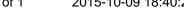
Race Distance: 12 laps - 3000m

## Audit Trail for

## 202/COMPOSITE ONTARIO 2 3/4

Laps				
To Go	Stage	Time	Section	Diff +/-
11.5	int	14.987	14.987	+0.121
11.0	lap 1	24.751	9.763	+0.518
10.5	int	34.516	9.764	+1.000
10.0	lap 2	43.985	9.469	+1.314
9.5	int	53.399	9.414	+1.193
9.0	lap 3	1:02.433	9.034	+0.925
8.5	int	1:11.699	9.265	+0.574
8.0	lap 4	1:20.694	8.995	-0.224
7.5	int	1:30.071	9.376	-0.972
7.0	lap 5	1:39.971	9.900	-0.678
6.5	int	1:50.071	10.100	-0.567
6.0	lap 6	1:59.962	9.891	-0.759
5.5	int	2:09.982	10.019	-0.977
5.0	lap 7	2:19.408	9.425	-1.123
4.5	int	2:29.193	9.785	-1.111
4.0	lap 8	2:39.257	10.063	-0.704
3.5	int	2:49.465	10.208	-0.618
3.0	lap 9	2:59.795	10.329	-0.462
2.5	int	3:09.529	9.733	-0.473
2.0	lap 10	3:19.329	9.800	-0.717

Laps				
To Go	Stage	Time	Section	Diff +/-
1.5	int	3:29.428	10.098	-0.986
1.0	lap 11	3:39.654	10.225	-1.072
0.5	int	3:49.845	10.191	-0.581
0.0	FINISH	3:59.879	9.922	-0.536



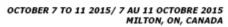
RESULTS BY :



Veloresults, by Broder's Skunkware









## Team Pursuit Finals - U17 W/F

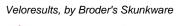
Race Distance: 12 laps - 3000m

# Audit Trail for 201/COMPOSITE ONTARIO 1 Final

Laps To Go	Stage	Time	Section	Diff +/-
11.5	int	14.027	14.027	-0.249
11.0	lap 1	23.279	9.252	-0.293
10.5	int	32.384	9.105	+0.033
10.0	lap 2	41.358	8.973	+0.207
9.5	int	50.389	9.031	+0.480
9.0	lap 3	59.122	8.732	+0.350
8.5	int	1:07.943	8.821	+0.140
8.0	lap 4	1:17.052	9.108	-0.056
7.5	int	1:26.148	9.096	-0.157
7.0	lap 5	1:35.545	9.396	-0.282
6.5	int	1:44.708	9.162	-0.777
6.0	lap 6	1:53.808	9.100	-0.865
5.5	int	2:03.147	9.338	-0.637
5.0	lap 7	2:12.455	9.308	-0.481
4.5	int	2:21.958	9.503	-0.234
4.0	lap 8	2:31.149	9.191	-0.302
3.5	int	2:40.291	9.141	-0.432
3.0	lap 9	2:49.727	9.436	-0.206
2.5	int	2:59.067	9.339	-0.300
2.0	lap 10	3:08.492	9.425	-0.405

Laps To Go	Stage	Time	Section	Diff +/-
1.5	int	3:17.449	8.956	-0.740
1.0	lap 11	3:26.689	9.239	-0.920
0.5	int	3:35.831	9.142	-0.726
0.0	FINISH	3:45.432	9.485	-0.379





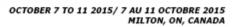














## Team Pursuit Finals - U17 W/F

Race Distance: 12 laps - 3000m

## Audit Trail for 304/BC COMPOSITE Final

Laps				
To Go	Stage	Time	Section	Diff +/-
11.5	int	14.276	14.276	+0.249
11.0	lap 1	23.572	9.296	+0.293
10.5	int	32.351	8.778	-0.033
10.0	lap 2	41.151	8.800	-0.207
9.5	int	49.909	8.758	-0.480
9.0	lap 3	58.772	8.862	-0.350
8.5	int	1:07.803	9.031	-0.140
8.0	lap 4	1:17.108	9.304	+0.056
7.5	int	1:26.305	9.197	+0.157
7.0	lap 5	1:35.827	9.521	+0.282
6.5	int	1:45.485	9.658	+0.777
6.0	lap 6	1:54.673	9.187	+0.865
5.5	int	2:03.784	9.111	+0.637
5.0	lap 7	2:12.936	9.152	+0.481
4.5	int	2:22.192	9.256	+0.234
4.0	lap 8	2:31.451	9.258	+0.302
3.5	int	2:40.723	9.272	+0.432
3.0	lap 9	2:49.933	9.210	+0.206
2.5	int	2:59.367	9.433	+0.300
2.0	lap 10	3:08.897	9.530	+0.405

Laps To Go	Stage	Time	Section	Diff +/-
1.5	int	3:18.189	9.292	+0.740
1.0	lap 11	3:27.609	9.419	+0.920
0.5	int	3:36.557	8.948	+0.726
0.0	FINISH	3:45.811	9.096	+0.379















OCTOBER 7 TO 11 2015/ 7 AU 11 OCTOBRE 2015 MILTON, ON, CANADA



## Team Pursuit Finals - U17 W/F

Race Distance: 12 laps - 3000m

# Audit Trail for 304/BC COMPOSITE Final

Approved by the College of Commisaires









