



Omnium IV - Time Trial - Elite W/F

Race distance: 2 laps - 500m

Audit Trail for 128 RITCHIE, Josie

Laps To Go	Stage	Time	Section	Diff +/-
1.5	int	13.035	13.035	+0.276
1.0	lap 1	21.272	8.236	+0.683
0.5	int	29.430	8.158	+1.206
0.0	FINISH	37.846	8.416	+1.727



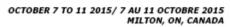














Omnium IV - Time Trial - Elite W/F

Race distance: 2 laps - 500m

Audit Trail for 125 CORMIER, Natalie

Laps To Go	Stage	Time	Section	Diff +/-
1.5	int	13.430	13.430	+0.671
1.0	lap 1	21.695	8.264	+1.106
0.5	int	29.870	8.175	+1.646
0.0	FINISH	38.394	8.524	+2.275



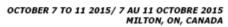














Omnium IV - Time Trial - Elite W/F

Race distance: 2 laps - 500m

Audit Trail for 123 WILMOT, Lizanne

Laps To Go	Stage	Time	Section	Diff +/-
1.5	int	12.870	12.870	+0.111
1.0	lap 1	20.838	7.968	+0.249
0.5	int	28.856	8.018	+0.632
0.0	FINISH	37.531	8.674	+1.412
















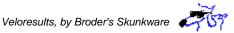


Omnium IV - Time Trial - Elite W/F

Race distance: 2 laps - 500m

Audit Trail for 129 RUBY, Krista

Laps To Go	Stage	Time	Section	Diff +/-
1.5	int	13.596	13.596	+0.837
1.0	lap 1	22.086	8.489	+1.497
0.5	int	30.379	8.293	+2.155
0.0	FINISH	38.868	8.489	+2.749


















Omnium IV - Time Trial - Elite W/F

Race distance: 2 laps - 500m

Audit Trail for 127 SULLIVAN, Monique

Laps To Go	Stage	Time	Section	Diff +/-
1.5	int	12.887	12.887	+0.128
1.0	lap 1	20.759	7.871	+0.170
0.5	int	28.471	7.711	+0.247
0.0	FINISH	36.424	7.953	+0.305


















Omnium IV - Time Trial - Elite W/F

Race distance: 2 laps - 500m

Audit Trail for 126 O'BRIEN, Kate

Laps To Go	Stage	Time	Section	Diff +/-
1.5	int	12.759	12.759	+0.000
1.0	lap 1	20.589	7.830	+0.000
0.5	int	28.224	7.635	+0.000
0.0	FINISH	36.119	7.894	+0.000

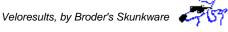

















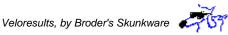


Omnium IV - Time Trial - Elite W/F

Race distance: 2 laps - 500m

Audit Trail for 124 ELLIS, Meika

Laps To Go	Stage	Time	Section	Diff +/-
1.5	int	13.619	13.619	+0.860
1.0	lap 1	22.023	8.404	+1.434
0.5	int	30.329	8.306	+2.105
0.0	FINISH	38.969	8.640	+2.850
















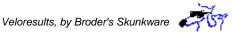


Omnium IV - Time Trial - Elite W/F

Race distance: 2 laps - 500m

Audit Trail for 111 GILLARD, Allyson

Laps To Go	Stage	Time	Section	Diff +/-
1.5	int	14.791	14.791	+2.032
1.0	lap 1	23.811	9.020	+3.222
0.5	int	32.600	8.788	+4.376
0.0	FINISH	41.593	8.992	+5.474













OCTOBER 7 TO 11 2015/ 7 AU 11 OCTOBRE 2015 MILTON, ON, CANADA



Omnium IV - Time Trial - Elite W/F

Race distance: 2 laps - 500m

Audit Trail for 113 WATTERS, Ellen

Laps To Go	Stage	Time	Section	Diff +/-
1.5	int	14.262	14.262	+1.503
1.0	lap 1	23.167	8.905	+2.578
0.5	int	31.618	8.451	+3.394
0.0	FINISH	40.066	8.447	+3.947



















Omnium IV - Time Trial - Elite W/F

Race distance: 2 laps - 500m

Audit Trail for 122 FLYNN, Emily

Laps To Go	Stage	Time	Section	Diff +/-
1.5	int	14.686	14.686	+1.927
1.0	lap 1	23.442	8.756	+2.853
0.5	int	31.942	8.499	+3.718
0.0	FINISH	40.521	8.578	+4.402


















Omnium IV - Time Trial - Elite W/F

Race distance: 2 laps - 500m

Audit Trail for 115 CONEY, Sarah

Laps To Go	Stage	Time	Section	Diff +/-
1.5	int	14.702	14.702	+1.943
1.0	lap 1	23.617	8.914	+3.028
0.5	int	32.264	8.646	+4.040
0.0	FINISH	40.983	8.719	+4.864



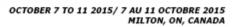














Omnium IV - Time Trial - Elite W/F

Race distance: 2 laps - 500m

Audit Trail for 110 PAULY, Brenna

Lap:		Time	Section	Diff +/-
1.5	int	14.457	14.457	+1.698
1.0	lap 1	23.260	8.803	+2.671
0.5	int	31.778	8.517	+3.554
0.0	FINISH	40.392	8.614	+4.273


















Omnium IV - Time Trial - Elite W/F

Race distance: 2 laps - 500m

Audit Trail for 117 POIDEVIN, Sara

Laps To Go	Stage	Time	Section	Diff +/-
1.5	int	14.349	14.349	+1.590
1.0	lap 1	23.695	9.346	+3.106
0.5	int	32.755	9.060	+4.531
0.0	FINISH	41.944	9.188	+5.825



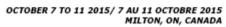















Omnium IV - Time Trial - Elite W/F

Race distance: 2 laps - 500m

Audit Trail for 104 RASMUSSEN, Sarah Anne

Laps To Go	Stage	Time	Section	Diff +/-
1.5	int	14.652	14.652	+1.893
1.0	lap 1	23.602	8.950	+3.013
0.5	int	32.297	8.694	+4.073
0.0	FINISH	41.308	9.011	+5.189
















Omnium IV - Time Trial - Elite W/F

Race distance: 2 laps - 500m

Audit Trail for 112 GRANT, Meghan

Laps To Go	Stage	Time	Section	Diff +/-
1.5	int	14.015	14.015	+1.256
1.0	lap 1	22.604	8.588	+2.015
0.5	int	31.050	8.446	+2.826
0.0	FINISH	39.739	8.688	+3.620



















Omnium IV - Time Trial - Elite W/F

Race distance: 2 laps - 500m

Audit Trail for 120 GUENTHER, Allie

Laps To Go	Stage	Time	Section	Diff +/-
1.5	int	14.064	14.064	+1.305
1.0	lap 1	22.612	8.547	+2.023
0.5	int	31.002	8.390	+2.778
0.0	FINISH	39.595	8.593	+3.476



















Omnium IV - Time Trial - Elite W/F

Race distance: 2 laps - 500m

Audit Trail for 119 SIMMERLING, Georgia

Laps To Go	Stage	Time	Section	Diff +/-
1.5	int	13.444	13.444	+0.685
1.0	lap 1	21.673	8.229	+1.084
0.5	int	29.547	7.873	+1.323
0.0	FINISH	37.533	7.986	+1.414


















Omnium IV - Time Trial - Elite W/F

Race distance: 2 laps - 500m

Audit Trail for 106 BONHOMME, Ariane

Laps To Go	Stage	Time	Section	Diff +/-
1.5	int	14.417	14.417	+1.658
1.0	lap 1	23.010	8.592	+2.421
0.5	int	31.202	8.192	+2.978
0.0	FINISH	39.411	8.209	+3.292
















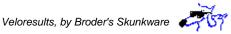


Omnium IV - Time Trial - Elite W/F

Race distance: 2 laps - 500m

Audit Trail for 118 BLAIS, Marie-Soleil

Laps To Go	Stage	Time	Section	Diff +/-
1.5	int	13.493	13.493	+0.734
1.0	lap 1	21.934	8.441	+1.345
0.5	int	30.051	8.117	+1.827
0.0	FINISH	38.260	8.209	+2.141


















Omnium IV - Time Trial - Elite W/F

Race distance: 2 laps - 500m

Audit Trail for 109 OUELLETTE, Catherine

Laps To Go	Stage	Time	Section	Diff +/-
1.5	int	13.736	13.736	+0.977
1.0	lap 1	22.128	8.391	+1.539
0.5	int	30.216	8.087	+1.992
0.0	FINISH	38.341	8.125	+2.222


















Omnium IV - Time Trial - Elite W/F

Race distance: 2 laps - 500m

Audit Trail for 107 DESSUREAULT, Catherine

Laps To Go	Stage	Time	Section	Diff +/-
1.5	int	14.457	14.457	+1.698
1.0	lap 1	23.099	8.641	+2.510
0.5	int	31.322	8.223	+3.098
0.0	FINISH	39.553	8.230	+3.434


















Omnium IV - Time Trial - Elite W/F

Race distance: 2 laps - 500m

Audit Trail for 105 GIBSON, Kinley

Laps To Go	Stage	Time	Section	Diff +/-
1.5	int	14.089	14.089	+1.330
1.0	lap 1	22.589	8.500	+2.000
0.5	int	30.719	8.130	+2.495
0.0	FINISH	38.946	8.227	+2.827
















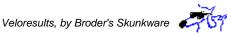


Omnium IV - Time Trial - Elite W/F

Race distance: 2 laps - 500m

Audit Trail for 114 BROWN, Laura

Laps To Go	Stage	Time	Section	Diff +/-
1.5	int	13.927	13.927	+1.168
1.0	lap 1	22.226	8.299	+1.637
0.5	int	30.179	7.952	+1.955
0.0	FINISH	38.149	7.969	+2.030


















Omnium IV - Time Trial - Elite W/F

Race distance: 2 laps - 500m

Audit Trail for 108 LAY, Kirsti

Laps To Go	Stage	Time	Section	Diff +/-
1.5	int	13.402	13.402	+0.643
1.0	lap 1	21.436	8.034	+0.847
0.5	int	29.139	7.702	+0.915
0.0	FINISH	36.855	7.716	+0.736
















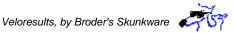


Omnium IV - Time Trial - Elite W/F

Race distance: 2 laps - 500m

Audit Trail for 116 FOREMAN-MACKEY, Annie

Lap To G		Time	Section	Diff +/-
1.5	int	13.833	13.833	+1.074
1.0	lap 1	22.413	8.580	+1.824
0.5	int	30.496	8.082	+2.272
0.0	FINISH	38.504	8.008	+2.385


















Omnium IV - Time Trial - Elite W/F

Race distance: 2 laps - 500m

Audit Trail for 121 GILGEN, Jamie

Laps To Go	o Stage	Time	Section	Diff +/-
1.5	int	13.102	13.102	+0.343
1.0	lap 1	21.610	8.508	+1.021
0.5	int	29.796	8.185	+1.572
0.0	FINISH	38.061	8.265	+1.942


















Omnium IV - Time Trial - Elite W/F

Race distance: 2 laps - 500m

Audit Trail for 102 GLAESSER, Jasmin

Laps To Go	Stage	Time	Section	Diff +/-
1.5	int	13.622	13.622	+0.863
1.0	lap 1	21.989	8.366	+1.400
0.5	int	29.964	7.975	+1.740
0.0	FINISH	37.891	7.926	+1.772


















Omnium IV - Time Trial - Elite W/F

Race distance: 2 laps - 500m

Audit Trail for 103 ROORDA, Stephanie

Laps To Go	Stage	Time	Section	Diff +/-
1.5	int	13.272	13.272	+0.513
1.0	lap 1	21.502	8.230	+0.913
0.5	int	29.383	7.880	+1.159
0.0	FINISH	37.249	7.865	+1.130

Approved by

the College of Commisaires











