



Time Trial - Master C

Race distance: 2 laps - 500m

Audit Trail for 818 TRISCHUK, William

Laps To Go	Stage	Time	Section	Diff +/-
1.5	int	14.665	14.665	+1.567
1.0	lap 1	23.525	8.860	+2.108
0.5	int	31.967	8.441	+2.599
0.0	FINISH	40.487	8.520	+3.161





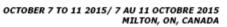
1 of 1













Time Trial - Master C

Race distance: 2 laps - 500m

Audit Trail for 807 KURZAWINSKI, Krzysztof

Laps To Go	Stage	Time	Section	Diff +/-
1.5	int	13.970	13.970	+0.872
1.0	lap 1	22.146	8.175	+0.729
0.5	int	29.900	7.754	+0.532
0.0	FINISH	37.717	7.816	+0.391



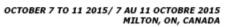














Time Trial - Master C

Race distance: 2 laps - 500m

Audit Trail for 814 FRONER, Richard

Laps To Go	Stage	Time	Section	Diff +/-
1.5	int	13.320	13.320	+0.222
1.0	lap 1	21.417	8.096	+0.000
0.5	int	29.370	7.953	+0.002
0.0	FINISH	37.503	8.133	+0.177





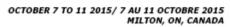















Time Trial - Master C

Race distance: 2 laps - 500m

Audit Trail for 810 EMBURY, David

Laps To Go	Stage	Time	Section	Diff +/-
1.5	int	14.422	14.422	+1.324
1.0	lap 1	23.343	8.921	+1.926
0.5	int	31.960	8.616	+2.592
0.0	FINISH	40.632	8.671	+3.306



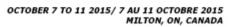














Time Trial - Master C

Race distance: 2 laps - 500m

Audit Trail for 812 ELLIS, Ronald

Laps To Go		Time	Section	Diff +/-
1.5	int	13.098	13.098	+0.000
1.0	lap 1	21.513	8.414	+0.096
0.5	int	29.786	8.273	+0.418
0.0	FINISH	39.296	9.509	+1.970


















Time Trial - Master C

Race distance: 2 laps - 500m

Audit Trail for 811 ARMSTRONG, Neil

La _l To		Time	Section	Diff +/-
1.5	int	13.913	13.913	+0.815
1.0	lap 1	22.356	8.442	+0.939
0.5	int	30.477	8.121	+1.109
0.0	FINISH	38.965	8.488	+1.639


















Time Trial - Master C

Race distance: 2 laps - 500m

Audit Trail for 806 AMOS, Ron

Laps To Go	Stage	Time	Section	Diff +/-
1.5	int	14.502	14.502	+1.404
1.0	lap 1	23.374	8.871	+1.957
0.5	int	31.632	8.258	+2.264
0.0	FINISH	39.781	8.148	+2.455



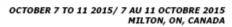














Time Trial - Master C

Race distance: 2 laps - 500m

Audit Trail for 804 WAITHE, Roger

Laps To Go	Stage	Time	Section	Diff +/-
1.5	int	15.425	15.425	+2.327
1.0	lap 1	24.500	9.074	+3.083
0.5	int	33.205	8.705	+3.837
0.0	FINISH	42.106	8.900	+4.780
















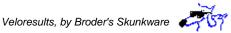


Time Trial - Master C

Race distance: 2 laps - 500m

Audit Trail for 805 HOPPER, Mark

Laps To Go	Stage	Time	Section	Diff +/-
1.5	int	14.930	14.930	+1.832
1.0	lap 1	24.050	9.119	+2.633
0.5	int	32.849	8.799	+3.481
0.0	FINISH	41.729	8.879	+4.403




















Time Trial - Master C

Race distance: 2 laps - 500m

Audit Trail for 816 CORMIER, Charles

Laps To Go	Stage	Time	Section	Diff +/-
1.5	int	13.967	13.967	+0.869
1.0	lap 1	22.672	8.705	+1.255
0.5	int	30.956	8.283	+1.588
0.0	FINISH	39.293	8.337	+1.967
















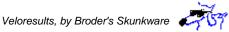


Time Trial - Master C

Race distance: 2 laps - 500m

Audit Trail for 801 UGALDE, Richard

Laps To Go	Stage	Time	Section	Diff +/-
1.5	int	14.021	14.021	+0.923
1.0	lap 1	22.333	8.311	+0.916
0.5	int	30.283	7.949	+0.915
0.0	FINISH	38.402	8.119	+1.076



















Time Trial - Master C

Race distance: 2 laps - 500m

Audit Trail for 803 BROOKS, James

	aps Go Stage	e Time	Section	Diff +/-
1.	5 int	13.411	13.411	+0.313
1.0	0 lap 1	21.526	8.115	+0.109
0.	5 int	29.368	7.842	+0.000
0.0) FINISH	37.326	7.958	+0.000



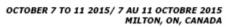














Time Trial - Master C

Race distance: 2 laps - 500m

Audit Trail for 819 ABBEY, Garnett

Laps To Go	Stage	Time	Section	Diff +/-
1.5	int	14.372	14.372	+1.274
1.0	lap 1	23.089	8.716	+1.672
0.5	int	31.270	8.181	+1.902
0.0	FINISH	39.406	8.135	+2.080


















Time Trial - Master C

Race distance: 2 laps - 500m

Audit Trail for 817 BAUER, Steve

Laps To Go	Stage	Time	Section	Diff +/-
1.5	int	13.420	13.420	+0.322
1.0	lap 1	21.657	8.237	+0.240
0.5	int	29.572	7.915	+0.204
0.0	FINISH	37.617	8.044	+0.291

Approved by

the College of Commisaires









