



## **Individual Pursuit Final - Master C**

Race distance: 8 laps - 2km

# Audit Trail for 813 DICKISON, Andy

Laps	G:	<del>_</del> :		D.//
To Go	Stage	Time	Section	Diff +/-
7.5	int	16.470	16.470	+2.719
7.0	lap 1	25.693	9.223	+3.454
6.5	int	34.520	8.826	+4.201
6.0	lap 2	43.329	8.809	+4.948
5.5	int	52.239	8.910	+5.660
5.0	lap 3	1:01.342	9.103	+6.452
4.5	int	1:10.514	9.171	+7.135
4.0	lap 4	1:19.810	9.296	+7.704
3.5	int	1:29.204	9.393	+8.117
3.0	lap 5	1:38.698	9.493	+8.433
2.5	int	1:48.271	9.573	+8.750
2.0	lap 6	1:58.028	9.757	+9.281
1.5	int	2:07.895	9.867	+9.889
1.0	lap 7	2:17.788	9.892	+10.537
0.5	int	2:27.657	9.869	+11.198
0.0	FINISH	2:37.521	9.863	+11.849



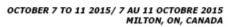














## **Individual Pursuit Final - Master C**

Race distance: 8 laps - 2km

# Audit Trail for 807 KURZAWINSKI, Krzysztof

Laps				
To Go	Stage	Time	Section	Diff +/-
7.5	int	14.489	14.489	+0.738
7.0	lap 1	23.074	8.584	+0.835
6.5	int	31.553	8.479	+1.234
6.0	lap 2	40.253	8.699	+1.872
5.5	int	49.092	8.839	+2.513
5.0	lap 3	57.991	8.898	+3.101
4.5	int	1:06.966	8.975	+3.587
4.0	lap 4	1:16.000	9.033	+3.894
3.5	int	1:24.999	8.999	+3.912
3.0	lap 5	1:33.952	8.953	+3.687
2.5	int	1:43.058	9.105	+3.537
2.0	lap 6	1:52.190	9.132	+3.443
1.5	int	2:01.296	9.105	+3.290
1.0	lap 7	2:10.330	9.033	+3.079
0.5	int	2:19.425	9.095	+2.966
0.0	FINISH	2:28.234	8.808	+2.562


















## **Individual Pursuit Final - Master C**

Race distance: 8 laps - 2km

# Audit Trail for 809 MAK, Tommy

Laps				
To Go	Stage	Time	Section	Diff +/-
7.5	int	15.624	15.624	+1.873
7.0	lap 1	25.177	9.552	+2.938
6.5	int	34.111	8.933	+3.792
6.0	lap 2	42.920	8.809	+4.539
5.5	int	51.852	8.931	+5.273
5.0	lap 3	1:00.933	9.081	+6.043
4.5	int	1:10.157	9.224	+6.778
4.0	lap 4	1:19.506	9.349	+7.400
3.5	int	1:29.006	9.499	+7.919
3.0	lap 5	1:38.652	9.645	+8.387
2.5	int	1:48.353	9.701	+8.832
2.0	lap 6	1:58.144	9.791	+9.397
1.5	int	2:08.018	9.873	+10.012
1.0	lap 7	2:17.866	9.847	+10.615
0.5	int	2:27.640	9.774	+11.181
0.0	FINISH	2:37.434	9.794	+11.762



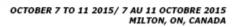














## **Individual Pursuit Final - Master C**

Race distance: 8 laps - 2km

# Audit Trail for 818 TRISCHUK, William

			0.0	
Laps To Go	Stage	Time	Section	Diff +/-
7.5	int	15.517	15.517	+1.766
7.0	lap 1	24.790	9.272	+2.551
6.5	int	33.620	8.830	+3.301
6.0	lap 2	42.394	8.773	+4.013
5.5	int	51.285	8.891	+4.706
5.0	lap 3	1:00.459	9.173	+5.569
4.5	int	1:09.954	9.494	+6.575
4.0	lap 4	1:19.823	9.868	+7.717
3.5	int	1:29.723	9.900	+8.636
3.0	lap 5	1:39.690	9.967	+9.425
2.5	int	1:49.528	9.838	+10.007
2.0	lap 6	1:59.490	9.962	+10.743
1.5	int	2:09.498	10.007	+11.492
1.0	lap 7	2:19.378	9.879	+12.127
0.5	int	2:29.139	9.761	+12.680
0.0	FINISH	2:38.790	9.651	+13.118





2015-10-10 17:41:57








OWN YOUR VICTORY

Roulez Gagnants au Naturel communic







## **Individual Pursuit Final - Master C**

Race distance: 8 laps - 2km

# Audit Trail for 805 HOPPER, Mark

Laps To Go	Stage	Time	Section	Diff +/-
7.5	int	14.971	14.971	+1.220
7.0	lap 1	24.241	9.270	+2.002
6.5	int	33.517	9.275	+3.198
6.0	lap 2	43.014	9.497	+4.633
5.5	int	52.651	9.637	+6.072
5.0	lap 3	1:02.520	9.868	+7.630
4.5	int	1:12.572	10.051	+9.193
4.0	lap 4	1:22.782	10.210	+10.676
3.5	int	1:33.056	10.274	+11.969
3.0	lap 5	1:43.353	10.297	+13.088
2.5	int	1:53.712	10.358	+14.191
2.0	lap 6	2:04.145	10.433	+15.398
1.5	int	2:14.617	10.472	+16.611
1.0	lap 7	2:25.010	10.392	+17.759
0.5	int	2:35.324	10.313	+18.865
0.0	FINISH	2:45.614	10.290	+19.942
















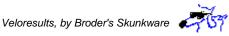


## **Individual Pursuit Final - Master C**

Race distance: 8 laps - 2km

# Audit Trail for 803 BROOKS, James

			00,	
Laps To Go	Stage	Time	Section	Diff +/-
7.5	int	14.163	14.163	+0.412
7.0	lap 1	22.821	8.657	+0.582
6.5	int	31.504	8.683	+1.185
6.0	lap 2	40.366	8.861	+1.985
5.5	int	49.459	9.093	+2.880
5.0	lap 3	58.751	9.292	+3.861
4.5	int	1:07.967	9.215	+4.588
4.0	lap 4	1:17.148	9.181	+5.042
3.5	int	1:26.488	9.340	+5.401
3.0	lap 5	1:35.880	9.392	+5.615
2.5	int	1:45.322	9.442	+5.801
2.0	lap 6	1:54.724	9.401	+5.977
1.5	int	2:04.083	9.359	+6.077
1.0	lap 7	2:13.454	9.370	+6.203
0.5	int	2:22.902	9.448	+6.443
0.0	FINISH	2:32.338	9.435	+6.666
















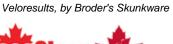


## **Individual Pursuit Final - Master C**

Race distance: 8 laps - 2km

# Audit Trail for 806 AMOS, Ron

Laps To Go	Stage	Time	Section	Diff +/-
7.5	int	14.891	14.891	+1.140
7.0	lap 1	23.992	9.100	+1.753
6.5	int	32.540	8.547	+2.221
6.0	lap 2	40.890	8.350	+2.509
5.5	int	49.238	8.348	+2.659
5.0	lap 3	57.621	8.382	+2.731
4.5	int	1:06.158	8.537	+2.779
4.0	lap 4	1:14.794	8.636	+2.688
3.5	int	1:23.612	8.817	+2.525
3.0	lap 5	1:32.503	8.891	+2.238
2.5	int	1:41.584	9.080	+2.063
2.0	lap 6	1:50.738	9.154	+1.991
1.5	int	2:00.022	9.283	+2.016
1.0	lap 7	2:09.345	9.323	+2.094
0.5	int	2:18.735	9.390	+2.276
0.0	FINISH	2:28.165	9.429	+2.493


















## **Individual Pursuit Final - Master C**

Race distance: 8 laps - 2km

# Audit Trail for 816 CORMIER, Charles

Laps To Go	Stage	Time	Section	Diff +/-
7.5	int	14.284	14.284	+0.533
7.0	lap 1	23.150	8.865	+0.911
6.5	int	31.846	8.696	+1.527
6.0	lap 2	40.501	8.655	+2.120
5.5	int	49.385	8.883	+2.806
5.0	lap 3	58.394	9.009	+3.504
4.5	int	1:07.543	9.148	+4.164
4.0	lap 4	1:16.785	9.242	+4.679
3.5	int	1:27.441	10.655	+6.354
3.0	lap 5	1:35.838	8.397	+5.573
2.5	int	1:45.231	9.393	+5.710
2.0	lap 6	1:54.852	9.620	+6.105
1.5	int	2:04.632	9.780	+6.626
1.0	lap 7	2:14.507	9.875	+7.256
0.5	int	2:24.415	9.908	+7.956
0.0	FINISH	2:34.381	9.965	+8.709



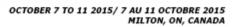















## **Individual Pursuit Final - Master C**

Race distance: 8 laps - 2km

# Audit Trail for 808 CHESKEY, Rob

			O.	JO OITE
Laps To Go	Stage	Time	Section	Diff +/-
7.5	int	17.034	17.034	+3.283
7.0	lap 1	27.437	10.402	+5.198
6.5	int	36.995	9.558	+6.676
6.0	lap 2	46.392	9.396	+8.011
5.5	int	55.905	9.513	+9.326
5.0	lap 3	1:05.669	9.763	+10.779
4.5	int	1:15.701	10.032	+12.322
4.0	lap 4	1:25.882	10.180	+13.776
3.5	int	1:36.223	10.341	+15.136
3.0	lap 5	1:46.439	10.215	+16.174
2.5	int	1:56.640	10.201	+17.119
2.0	lap 6	2:06.970	10.329	+18.223
1.5	int	2:17.441	10.470	+19.435
1.0	lap 7	2:28.096	10.655	+20.845
0.5	int	2:38.730	10.633	+22.271
0.0	FINISH	2:49.404	10.673	+23.732



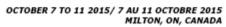














## **Individual Pursuit Final - Master C**

Race distance: 8 laps - 2km

# Audit Trail for 819 ABBEY, Garnett

			<b>U</b> .	0,100
Laps To Go	Stage	Time	Section	Diff +/-
7.5	int	14.668	14.668	+0.917
7.0	lap 1	23.807	9.138	+1.568
6.5	int	32.476	8.668	+2.157
6.0	lap 2	41.113	8.637	+2.732
5.5	int	49.841	8.728	+3.262
5.0	lap 3	58.679	8.837	+3.789
4.5	int	1:07.571	8.891	+4.192
4.0	lap 4	1:16.560	8.989	+4.454
3.5	int	1:25.582	9.021	+4.495
3.0	lap 5	1:34.727	9.145	+4.462
2.5	int	1:43.884	9.156	+4.363
2.0	lap 6	1:53.202	9.318	+4.455
1.5	int	2:02.633	9.431	+4.627
1.0	lap 7	2:12.180	9.546	+4.929
0.5	int	2:21.728	9.548	+5.269
0.0	FINISH	2:31.323	9.595	+5.651






2015-10-10 17:41:57











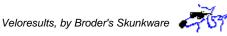


## **Individual Pursuit Final - Master C**

Race distance: 8 laps - 2km

## **Audit Trail for** 812 ELLIS, Ronald

			U	
Laps To Go	Stage	Time	Section	Diff +/-
7.5	int	13.976	13.976	+0.225
7.0	lap 1	23.642	9.665	+1.403
6.5	int	33.463	9.821	+3.144
6.0	lap 2	43.326	9.863	+4.945
5.5	int	53.324	9.997	+6.745
5.0	lap 3	1:03.552	10.228	+8.662
4.5	int	1:14.000	10.447	+10.621
4.0	lap 4	1:24.606	10.606	+12.500
3.5	int	1:35.234	10.628	+14.147
3.0	lap 5	1:45.818	10.584	+15.553
2.5	int	1:56.434	10.616	+16.913
2.0	lap 6	2:07.188	10.754	+18.441
1.5	int	2:18.042	10.853	+20.036
1.0	lap 7	2:28.907	10.864	+21.656
0.5	int	2:39.778	10.871	+23.319
0.0	FINISH	2:50.338	10.559	+24.666





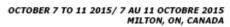
2015-10-10 17:41:57













## **Individual Pursuit Final - Master C**

Race distance: 8 laps - 2km

# **Audit Trail for** 817 BAUER, Steve

			U	
Laps To Go	Stage	Time	Section	Diff +/-
7.5	int	13.751	13.751	+0.000
7.0	lap 1	22.239	8.488	+0.000
6.5	int	30.319	8.079	+0.000
6.0	lap 2	38.381	8.062	+0.000
5.5	int	46.579	8.198	+0.000
5.0	lap 3	54.890	8.310	+0.000
4.5	int	1:03.379	8.489	+0.000
4.0	lap 4	1:12.106	8.727	+0.000
3.5	int	1:21.087	8.981	+0.000
3.0	lap 5	1:30.265	9.177	+0.000
2.5	int	1:39.521	9.256	+0.000
2.0	lap 6	1:48.747	9.225	+0.000
1.5	int	1:58.006	9.259	+0.000
1.0	lap 7	2:07.251	9.244	+0.000
0.5	int	2:16.459	9.208	+0.000
0.0	FINISH	2:25.672	9.213	+0.000






2015-10-10 17:41:57













## **Individual Pursuit Final - Master C**

Race distance: 8 laps - 2km

# Audit Trail for 814 FRONER, Richard

Laps To Go	Stage	Time	Section	Diff +/-
7.5	int	13.949	13.949	+0.198
7.0	lap 1	23.054	9.104	+0.815
6.5	int	31.947	8.893	+1.628
6.0	lap 2	40.716	8.768	+2.335
5.5	int	49.537	8.820	+2.958
5.0	lap 3	58.543	9.006	+3.653
4.5	int	1:07.637	9.093	+4.258
4.0	lap 4	1:16.696	9.059	+4.590
3.5	int	1:26.034	9.338	+4.947
3.0	lap 5	1:35.432	9.397	+5.167
2.5	int	1:44.922	9.489	+5.401
2.0	lap 6	1:54.479	9.557	+5.732
1.5	int	2:03.959	9.480	+5.953
1.0	lap 7	2:13.437	9.477	+6.186
0.5	int	2:22.644	9.207	+6.185
0.0	FINISH	2:31.854	9.209	+6.182
0.0	FINISH	2:31.854	9.209	+6.182

Approved by the College of Commisaires

