



Individual Pursuit Final - Master B

Race distance: 12 laps - 3km

Audit Trail for 709 NASH, Mike

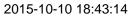
Laps				
To Go	Stage	Time	Section	Diff +/-
11.5	int	17.239	17.239	+4.345
11.0	lap 1	25.743	8.504	+4.678
10.5	int	34.298	8.555	+5.182
10.0	lap 2	42.934	8.635	+5.609
9.5	int	51.590	8.655	+5.820
9.0	lap 3	1:00.232	8.642	+5.839
8.5	int	1:08.863	8.631	+5.503
8.0	lap 4	1:17.557	8.694	+5.698
7.5	int	1:26.284	8.727	+5.465
7.0	lap 5	1:35.080	8.795	+5.136
6.5	int	1:43.906	8.826	+4.754
6.0	lap 6	1:52.790	8.884	+4.375
5.5	int	2:01.745	8.955	+4.101
5.0	lap 7	2:10.833	9.087	+3.822
4.5	int	2:19.904	9.071	+3.495
4.0	lap 8	2:28.998	9.094	+3.046
3.5	int	2:38.067	9.068	+3.149
3.0	lap 9	2:47.183	9.115	+3.661
2.5	int	2:56.291	9.107	+4.044
2.0	lap 10	3:05.384	9.093	+4.350

Laps To Go	Stage	Time	Section	Diff +/-
1.5	int	3:14.473	9.089	+4.637
0.0	FINISH	3:38.591		+2.506



RESULTS BY :

1 of 1



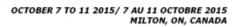














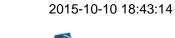
Individual Pursuit Final - Master B

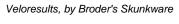
Race distance: 12 laps - 3km

Audit Trail for 710 LABANCZ, David

Laps				
To Go	Stage	Time	Section	Diff +/-
11.5	int	15.460	15.460	+2.566
11.0	lap 1	25.110	9.650	+4.045
10.5	int	34.503	9.392	+5.387
10.0	lap 2	43.947	9.444	+6.622
9.5	int	53.448	9.500	+7.678
9.0	lap 3	1:03.062	9.614	+8.669
8.5	int	1:12.796	9.733	+9.436
8.0	lap 4	1:22.410		+10.551
7.5	int	1:32.390		+11.571
7.0	lap 5	1:42.340		+12.396
6.5	int	1:52.350		+13.198
6.0	lap 6	2:02.160		+13.745
5.5	int	2:12.100		+14.456
5.0	lap 7	2:21.910		+14.899
4.5	int	2:31.700		+15.291
4.0	lap 8	2:41.440		+15.488
3.5	int	2:51.130		+16.212
3.0	lap 9	3:00.660		+17.138
2.5	int	3:10.200		+17.953
2.0	lap 10	3:19.600		+18.566

Lanc				
Laps To Go	Stage	Time	Section	Diff +/-
1.5	int	3:29.130		+19.294
1.0	lap 11	3:38.410		+19.787
0.5	int	3:47.700		+20.341
0.0	FINISH	3:56.690		+20.605



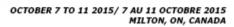














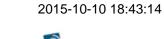
Individual Pursuit Final - Master B

Race distance: 12 laps - 3km

Audit Trail for 711 ENNS, David

Laps				
To Go	Stage	Time	Section	Diff +/-
11.5	int	14.317	14.317	+1.423
11.0	lap 1	23.390	9.073	+2.325
10.5	int	32.241	8.851	+3.125
10.0	lap 2	41.080	8.838	+3.755
9.5	int	50.093	9.012	+4.323
9.0	lap 3	59.212	9.119	+4.819
8.5	int	1:08.423	9.210	+5.063
8.0	lap 4	1:17.760	9.337	+5.901
7.5	int	1:26.980		+6.161
7.0	lap 5	1:36.520		+6.576
6.5	int	1:46.060		+6.908
6.0	lap 6	1:55.670		+7.255
5.5	int	2:05.260		+7.616
5.0	lap 7	2:14.920		+7.909
4.5	int	2:24.660		+8.251
4.0	lap 8	2:34.350		+8.398
3.5	int	2:44.130		+9.212
3.0	lap 9	2:54.030		+10.508
2.5	int	3:03.840		+11.593
2.0	lap 10	3:13.700		+12.666

Laps To Go	Stage	Time	Section	Diff +/-
1.5	int	3:23.810		+13.974
1.0	lap 11	3:33.670		+15.047
0.5	int	3:43.480		+16.121
0.0	FINISH	3:53.315		+17.230



1 of 1



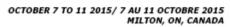














Individual Pursuit Final - Master B

Race distance: 12 laps - 3km

Audit Trail for 722 DEBELLEFEUILLE, Craig

Laps				
To Go	Stage	Time	Section	Diff +/-
11.5	int	12.894	12.894	+0.000
11.0	lap 1	21.065	8.171	+0.000
10.5	int	29.116	8.051	+0.000
10.0	lap 2	37.325	8.209	+0.000
9.5	int	45.770	8.444	+0.000
9.0	lap 3	54.393	8.623	+0.000
8.5	int	1:03.360	8.966	+0.000
8.0	lap 4	1:11.859	8.499	+0.000
7.5	int	1:20.819	8.960	+0.000
7.0	lap 5	1:29.944	9.124	+0.000
6.5	int	1:39.152	9.207	+0.000
6.0	lap 6	1:48.415	9.263	+0.000
5.5	int	1:57.644	9.228	+0.000
5.0	lap 7	2:07.011	9.367	+0.000
4.5	int	2:16.409	9.398	+0.000
4.0	lap 8	2:25.952	9.543	+0.000
3.5	int	2:35.512	9.560	+0.594
3.0	lap 9	2:45.107	9.595	+1.585
2.5	int	2:54.650	9.542	+2.403
2.0	lap 10	3:04.122	9.471	+3.088

Laps To Go	Stage	Time	Section	Diff +/-
1.5	int	3:13.760	9.638	+3.924
1.0	lap 11	3:23.292	9.532	+4.669
0.5	int	3:32.657	9.365	+5.298
0.0	FINISH	3:42.024	9.366	+5.939



RESULTS BY :
















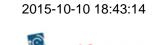
Individual Pursuit Final - Master B

Race distance: 12 laps - 3km

Audit Trail for 721 BARIL, Mark

Laps				
To Go	Stage	Time	Section	Diff +/-
11.5	int	15.184	15.184	+2.290
11.0	lap 1	24.830	9.646	+3.765
10.5	int	34.465	9.634	+5.349
10.0	lap 2	43.963	9.498	+6.638
9.5	int	53.420	9.457	+7.650
9.0	lap 3	1:02.929	9.509	+8.536
8.5	int	1:12.430	9.501	+9.070
8.0	lap 4	1:21.877	9.446	+10.018
7.5	int	1:31.515	9.638	+10.696
7.0	lap 5	1:41.224	9.708	+11.280
6.5	int	1:51.013	9.788	+11.861
6.0	lap 6	2:00.905	9.892	+12.490
5.5	int	2:10.891	9.985	+13.247
5.0	lap 7	2:20.925	10.034	+13.914
4.5	int	2:31.069	10.143	+14.660
4.0	lap 8	2:41.251	10.182	+15.299
3.5	int	2:51.482	10.231	+16.564
3.0	lap 9	3:01.675	10.193	+18.153
2.5	int	3:11.890	10.215	+19.643
2.0	lap 10	3:22.139	10.248	+21.105

Laps				
To Go	Stage	Time	Section	Diff +/-
1.5	int	3:32.407	10.267	+22.571
1.0	lap 11	3:42.621	10.214	+23.998
0.5	int	3:52.764	10.142	+25.405
0.0	FINISH	4:02.896	10.131	+26.811



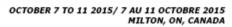
RESULTS BY :













Individual Pursuit Final - Master B

Race distance: 12 laps - 3km

Audit Trail for 706 BEIT, Paul

Laps To Go	Stage	Time	Section	Diff +/-
11.5	int	14.249	14.249	+1.355
11.0	lap 1	23.375	9.126	+2.310
10.5	int	32.146	8.770	+3.030
10.0	lap 2	40.788	8.642	+3.463
9.5	int	49.457	8.669	+3.687
9.0	lap 3	58.150	8.692	+3.757
8.5	int	1:06.994	8.844	+3.634
8.0	lap 4	1:15.981	8.986	+4.122
7.5	int	1:25.233	9.252	+4.414
7.0	lap 5	1:34.683	9.449	+4.739
6.5	int	1:44.339	9.656	+5.187
6.0	lap 6	1:54.167	9.828	+5.752
5.5	int	2:04.167	9.999	+6.523
5.0	lap 7	2:14.285	10.118	+7.274
4.5	int	2:24.500	10.214	+8.091
4.0	lap 8	2:34.730	10.230	+8.778
3.5	int	2:44.922	10.191	+10.004
3.0	lap 9	2:55.137	10.214	+11.615
2.5	int	3:05.390	10.253	+13.143
2.0	lap 10	3:15.720	10.330	+14.686

Laps To Go	Stage	Time	Section	Diff +/-
1.5	int	3:26.168	10.447	+16.332
1.0	lap 11	3:36.647	10.478	+18.024
0.5	int	3:47.120	10.473	+19.761
0.0	FINISH	3:57.739	10.618	+21.654


















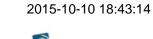
Individual Pursuit Final - Master B

Race distance: 12 laps - 3km

Audit Trail for 703 BUCKAWAY, Mark

Laps				
To Go	Stage	Time	Section	Diff +/-
11.5	int	14.980	14.980	+2.086
11.0	lap 1	24.225	9.244	+3.160
10.5	int	33.154	8.929	+4.038
10.0	lap 2	42.159	9.004	+4.834
9.5	int	51.397	9.238	+5.627
9.0	lap 3	1:00.848	9.451	+6.455
8.5	int	1:10.392	9.544	+7.032
8.0	lap 4	1:20.064	9.671	+8.205
7.5	int	1:29.863	9.799	+9.044
7.0	lap 5	1:39.779	9.916	+9.835
6.5	int	1:49.749	9.969	+10.597
6.0	lap 6	1:59.776	10.027	+11.361
5.5	int	2:09.784	10.007	+12.140
5.0	lap 7	2:19.811	10.026	+12.800
4.5	int	2:29.813	10.002	+13.404
4.0	lap 8	2:39.882	10.068	+13.930
3.5	int	2:49.956	10.074	+15.038
3.0	lap 9	3:00.004	10.047	+16.482
2.5	int	3:09.968	9.963	+17.721
2.0	lap 10	3:19.924	9.955	+18.890

Laps				
To Go	Stage	Time	Section	Diff +/-
1.5	int	3:29.999	10.075	+20.163
1.0	lap 11	3:40.087	10.087	+21.464
0.5	int	3:50.076	9.988	+22.717
0.0	FINISH	4:00.113	10.036	+24.028










RESULTS BY :











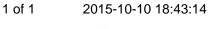
Individual Pursuit Final - Master B

Race distance: 12 laps - 3km

Audit Trail for 701 FIREK, Chris

Laps				
To Go	Stage	Time	Section	Diff +/-
11.5	int	14.107	14.107	+1.213
11.0	lap 1	23.127	9.020	+2.062
10.5	int	31.980	8.853	+2.864
10.0	lap 2	40.662	8.681	+3.337
9.5	int	49.367	8.704	+3.597
9.0	lap 3	58.103	8.735	+3.710
8.5	int	1:06.923	8.820	+3.563
8.0	lap 4	1:15.754	8.830	+3.895
7.5	int	1:24.672	8.918	+3.853
7.0	lap 5	1:33.680	9.007	+3.736
6.5	int	1:42.831	9.151	+3.679
6.0	lap 6	1:51.992	9.160	+3.577
5.5	int	2:01.237	9.244	+3.593
5.0	lap 7	2:10.475	9.238	+3.464
4.5	int	2:19.653	9.178	+3.244
4.0	lap 8	2:28.745	9.092	+2.793
3.5	int	2:37.939	9.194	+3.021
3.0	lap 9	2:47.081	9.141	+3.559
2.5	int	2:56.074	8.992	+3.827
2.0	lap 10	3:05.416	9.342	+4.382

Laps				
To Go	Stage	Time	Section	Diff +/-
1.5	int	3:14.672	9.256	+4.836
1.0	lap 11	3:23.989	9.316	+5.366
0.5	int	3:33.372	9.382	+6.013
0.0	FINISH	3:42.591	9.219	+6.506


















Individual Pursuit Final - Master B

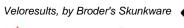
Race distance: 12 laps - 3km

Audit Trail for 720 ATKINS, Brent

Laps				
To Go	Stage	Time	Section	Diff +/-
11.5	int	13.860	13.860	+0.966
11.0	lap 1	23.014	9.154	+1.949
10.5	int	31.985	8.971	+2.869
10.0	lap 2	40.943	8.957	+3.618
9.5	int	50.062	9.119	+4.292
9.0	lap 3	59.388	9.325	+4.995
8.5	int	1:08.857	9.469	+5.497
8.0	lap 4	1:18.359	9.502	+6.500
7.5	int	1:27.924	9.564	+7.105
7.0	lap 5	1:37.620	9.696	+7.676
6.5	int	1:47.428	9.808	+8.276
6.0	lap 6	1:57.242	9.813	+8.827
5.5	int	2:07.052	9.810	+9.408
5.0	lap 7	2:16.810	9.757	+9.799
4.5	int	2:26.574	9.764	+10.165
4.0	lap 8	2:36.406	9.831	+10.454
3.5	int	2:46.240	9.833	+11.322
3.0	lap 9	2:57.218	10.978	+13.696
2.5	int	3:05.968	8.749	+13.721
2.0	lap 10	3:15.592	9.623	+14.558

Laps To Go	Stage	Time	Section	Diff +/-
1.5	int	3:25.064	9.472	+15.228
1.0	lap 11	3:34.501	9.436	+15.878
0.5	int	3:43.734	9.233	+16.375
0.0	FINISH	3:52.923	9.188	+16.838


















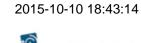
Individual Pursuit Final - Master B

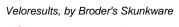
Race distance: 12 laps - 3km

Audit Trail for 717 MCKEE, Steve

Laps				
To Go	Stage	Time	Section	Diff +/-
11.5	int	15.554	15.554	+2.660
11.0	lap 1	24.649	9.095	+3.584
10.5	int	33.427	8.777	+4.311
10.0	lap 2	42.126	8.698	+4.801
9.5	int	50.926	8.799	+5.156
9.0	lap 3	59.783	8.857	+5.390
8.5	int	1:08.798	9.015	+5.438
8.0	lap 4	1:17.856	9.057	+5.997
7.5	int	1:26.741	8.885	+5.922
7.0	lap 5	1:35.363	8.621	+5.419
6.5	int	1:43.862	8.499	+4.710
6.0	lap 6	1:52.287	8.424	+3.872
5.5	int	2:00.774	8.487	+3.130
5.0	lap 7	2:09.216	8.442	+2.205
4.5	int	2:17.767	8.551	+1.358
4.0	lap 8	2:26.285	8.517	+0.333
3.5	int	2:34.918	8.633	+0.000
3.0	lap 9	2:43.522	8.604	+0.000
2.5	int	2:52.247	8.724	+0.000
2.0	lap 10	3:01.034	8.787	+0.000

Laps To Go	Stage	Time	Section	Diff +/-
1.5	int	3:09.836	8.801	+0.000
1.0	lap 11	3:18.623	8.786	+0.000
0.5	int	3:27.359	8.736	+0.000
0.0	FINISH	3:36.085	8.725	+0.000


















Individual Pursuit Final - Master B

Race distance: 12 laps - 3km

Audit Trail for 714 VALENTI, Jason

Laps To Go	Stage	Time	Section	Diff +/-
11.5	int	14.403	14.403	+1.509
11.0	lap 1	23.366	8.963	+2.301
10.5	int	32.007	8.641	+2.891
10.0	lap 2	40.726	8.718	+3.401
9.5	int	49.692	8.966	+3.922
9.0	lap 3	58.922	9.230	+4.529
8.5	int	1:08.420	9.498	+5.060
8.0	lap 4	1:18.024	9.603	+6.165
7.5	int	1:27.814	9.790	+6.995
7.0	lap 5	1:37.751	9.936	+7.807
6.5	int	1:47.835	10.084	+8.683
6.0	lap 6	1:57.981	10.146	+9.566
5.5	int	2:08.012	10.030	+10.368
5.0	lap 7	2:18.117	10.105	+11.106
4.5	int	2:28.137	10.019	+11.728
4.0	lap 8	2:38.176	10.038	+12.224
3.5	int	2:48.139	9.963	+13.221
3.0	lap 9	2:58.173	10.034	+14.651
2.5	int	3:08.122	9.948	+15.875
2.0	lap 10	3:18.116	9.993	+17.082

Laps To Go	Stage	Time	Section	Diff +/-
1.5	int	3:28.152	10.036	+18.316
1.0	lap 11	3:38.216	10.064	+19.593
0.5	int	3:48.240	10.023	+20.881
0.0	FINISH	3:58.269	10.029	+22.184















OCTOBER 7 TO 11 2015/ 7 AU 11 OCTOBRE 2015 MILTON, ON, CANADA



Individual Pursuit Final - Master B

Race distance: 12 laps - 3km

Audit Trail for 714 VALENTI, Jason

Approved by the College of Commisaires

