



Omnium IV - Time Trial - Junior H/M

Race distance: 4 laps - 1000m

Audit Trail for 218 RITTER, Stefan

Laps To Go	Stage	Time	Section	Diff +/-
3.5	int	12.314	12.314	+0.000
3.0	lap 1	19.962	7.648	+0.000
2.5	int	27.335	7.372	+0.000
2.0	lap 2	34.627	7.292	+0.000
1.5	int	42.019	7.391	+0.000
1.0	lap 3	49.709	7.690	+0.086
0.5	int	57.720	8.010	+0.337
0.0	FINISH	1:06.094	8.374	+0.727



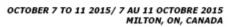












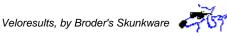


Omnium IV - Time Trial - Junior H/M

Race distance: 4 laps - 1000m

Audit Trail for 217 PERKINS, Tom

Laps To Go	Stage	Time	Section	Diff +/-
3.5	int	13.529	13.529	+1.215
3.0	lap 1	21.760	8.230	+1.798
2.5	int	29.957	8.197	+2.622
2.0	lap 2	38.263	8.305	+3.636
1.5	int	46.863	8.600	+4.844
1.0	lap 3	55.786	8.922	+6.163
0.5	int	1:04.976	9.190	+7.593
0.0	FINISH	1:14.392	9.415	+9.025



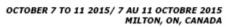














Omnium IV - Time Trial - Junior H/M

Race distance: 4 laps - 1000m

Audit Trail for 214 LEFEBVRE, Adam

Laps To Go	Stage	Time	Section	Diff +/-
3.5	int	13.143	13.143	+0.829
3.0	lap 1	21.415	8.271	+1.453
2.5	int	29.605	8.189	+2.270
2.0	lap 2	37.714	8.109	+3.087
1.5	int	45.883	8.169	+3.864
1.0	lap 3	54.358	8.474	+4.735
0.5	int	1:03.179	8.820	+5.796
0.0	FINISH	1:12.297	9.118	+6.930


















Omnium IV - Time Trial - Junior H/M

Race distance: 4 laps - 1000m

Audit Trail for 216 MACLEOD, Chris

Laps To Go	Stage	Time	Section	Diff +/-
3.5	int	12.662	12.662	+0.348
3.0	lap 1	20.711	8.048	+0.749
2.5	int	28.528	7.816	+1.193
2.0	lap 2	36.498	7.970	+1.871
1.5	int	44.706	8.207	+2.687
1.0	lap 3	53.084	8.378	+3.461
0.5	int	1:01.655	8.571	+4.272
0.0	FINISH	1:10.370	8.714	+5.003



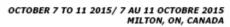














Omnium IV - Time Trial - Junior H/M

Race distance: 4 laps - 1000m

Audit Trail for 212 CURRIE, Ian

Laps To Go	Stage	Time	Section	Diff +/-
3.5	int	13.324	13.324	+1.010
3.0	lap 1	21.793	8.469	+1.831
2.5	int	30.057	8.264	+2.722
2.0	lap 2	38.291	8.233	+3.664
1.5	int	46.660	8.369	+4.641
1.0	lap 3	55.164	8.503	+5.541
0.5	int	1:03.935	8.770	+6.552
0.0	FINISH	1:12.889	8.953	+7.522
















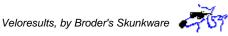


Omnium IV - Time Trial - Junior H/M

Race distance: 4 laps - 1000m

Audit Trail for 204 MORRIS, Rowan

Laps To Go	Stage	Time	Section	Diff +/-
3.5	int	13.193	13.193	+0.879
3.0	lap 1	21.396	8.203	+1.434
2.5	int	29.521	8.125	+2.186
2.0	lap 2	37.621	8.099	+2.994
1.5	int	45.550	7.929	+3.531
1.0	lap 3	53.469	7.919	+3.846
0.5	int	1:01.501	8.032	+4.118
0.0	FINISH	1:09.629	8.128	+4.262



















Omnium IV - Time Trial - Junior H/M

Race distance: 4 laps - 1000m

Audit Trail for 215 BATISTA, Elói

Laps				
To Go	Stage	Time	Section	Diff +/-
3.5	int	12.664	12.664	+0.350
3.0	lap 1	20.735	8.070	+0.773
2.5	int	28.658	7.923	+1.323
2.0	lap 2	36.613	7.955	+1.986
1.5	int	44.700	8.086	+2.681
1.0	lap 3	53.035	8.335	+3.412
0.5	int	1:01.616	8.580	+4.233
0.0	FINISH	1:10.450	8.834	+5.083


















Omnium IV - Time Trial - Junior H/M

Race distance: 4 laps - 1000m

Audit Trail for 209 JONES, Jordann

Laps To Go	Stage	Time	Section	Diff +/-
3.5	int	12.775	12.775	+0.461
3.0	lap 1	20.808	8.033	+0.846
2.5	int	28.473	7.665	+1.138
2.0	lap 2	36.148	7.674	+1.521
1.5	int	43.924	7.776	+1.905
1.0	lap 3	51.825	7.901	+2.202
0.5	int	59.881	8.056	+2.498
0.0	FINISH	1:08.105	8.223	+2.738


















Omnium IV - Time Trial - Junior H/M

Race distance: 4 laps - 1000m

Audit Trail for 203 DUSO, Max

Laps To Go	Stage	Time	Section	Diff +/-
10 00	Glage	Tillie	Section	DIII T/-
3.5	int	12.532	12.532	+0.218
3.0	lap 1	20.626	8.094	+0.664
2.5	int	28.530	7.903	+1.195
2.0	lap 2	36.324	7.794	+1.697
1.5	int	44.043	7.719	+2.024
1.0	lap 3	51.834	7.791	+2.211
0.5	int	59.740	7.905	+2.357
0.0	FINISH	1:07.894	8.154	+2.527


















Omnium IV - Time Trial - Junior H/M

Race distance: 4 laps - 1000m

Audit Trail for 202 FITZMAURICE, Cameron

Laps To Go	Stage	Time	Section	Diff +/-
3.5	int	13.172	13.172	+0.858
3.0	lap 1	21.253	8.080	+1.291
2.5	int	28.970	7.716	+1.635
2.0	lap 2	36.697	7.727	+2.070
1.5	int	44.401	7.704	+2.382
1.0	lap 3	52.210	7.808	+2.587
0.5	int	1:00.149	7.939	+2.766
0.0	FINISH	1:08.241	8.091	+2.874
















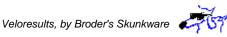


Omnium IV - Time Trial - Junior H/M

Race distance: 4 laps - 1000m

Audit Trail for 213 KELLY, Joseph

Laps To Go	Stage	Time	Section	Diff +/-
3.5	int	12.889	12.889	+0.575
3.0	lap 1	21.012	8.123	+1.050
2.5	int	28.871	7.859	+1.536
2.0	lap 2	36.711	7.840	+2.084
1.5	int	44.692	7.980	+2.673
1.0	lap 3	52.908	8.215	+3.285
0.5	int	1:01.248	8.340	+3.865
0.0	FINISH	1:09.740	8.491	+4.373


















Omnium IV - Time Trial - Junior H/M

Race distance: 4 laps - 1000m

Audit Trail for 210 WILLCOX, John

Laps To Go	Stage	Time	Section	Diff +/-
3.5	int	13.011	13.011	+0.697
3.0	lap 1	21.142	8.131	+1.180
2.5	int	28.819	7.676	+1.484
2.0	lap 2	36.241	7.422	+1.614
1.5	int	43.662	7.421	+1.643
1.0	lap 3	51.190	7.527	+1.567
0.5	int	58.856	7.666	+1.473
0.0	FINISH	1:06.825	7.969	+1.458


















Omnium IV - Time Trial - Junior H/M

Race distance: 4 laps - 1000m

Audit Trail for 206 SOUCY, Jean Francois

Laps To Go	Stage	Time	Section	Diff +/-
3.5	int	13.543	13.543	+1.229
3.0	lap 1	21.802	8.259	+1.840
2.5	int	29.709	7.906	+2.374
2.0	lap 2	37.726	8.017	+3.099
1.5	int	45.846	8.119	+3.827
1.0	lap 3	54.014	8.167	+4.391
0.5	int	1:02.246	8.231	+4.863
0.0	FINISH	1:10.663	8.417	+5.296



















Omnium IV - Time Trial - Junior H/M

Race distance: 4 laps - 1000m

Audit Trail for 208 COTE, Pier Andre

Laps To Go	Stage	Time	Section	Diff +/-
3.5	int	13.039	13.039	+0.725
3.0	lap 1	20.861	7.821	+0.899
2.5	int	28.286	7.425	+0.951
2.0	lap 2	35.769	7.483	+1.142
1.5	int	43.467	7.698	+1.448
1.0	lap 3	51.282	7.814	+1.659
0.5	int	59.308	8.026	+1.925
0.0	FINISH	1:07.543	8.234	+2.176
















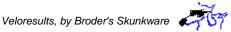


Omnium IV - Time Trial - Junior H/M

Race distance: 4 laps - 1000m

Audit Trail for 207 KIROUAC MARCASSA, Thierry

Laps To Go	Stage	Time	Section	Diff +/-
3.5	int	12.705	12.705	+0.391
3.0	lap 1	20.215	7.509	+0.253
2.5	int	27.568	7.353	+0.233
2.0	lap 2	35.061	7.493	+0.434
1.5	int	42.776	7.714	+0.757
1.0	lap 3	50.830	8.053	+1.207
0.5	int	59.134	8.304	+1.751
0.0	FINISH	1:07.669	8.534	+2.302
















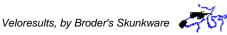


Omnium IV - Time Trial - Junior H/M

Race distance: 4 laps - 1000m

Audit Trail for 201 SIMPSON, Bayley

Laps To Go	Stage	Time	Section	Diff +/-
3.5	int	12.846	12.846	+0.532
3.0	lap 1	20.706	7.859	+0.744
2.5	int	28.186	7.479	+0.851
2.0	lap 2	35.663	7.477	+1.036
1.5	int	43.235	7.572	+1.216
1.0	lap 3	51.013	7.777	+1.390
0.5	int	58.912	7.898	+1.529
0.0	FINISH	1:06.973	8.061	+1.606


















Omnium IV - Time Trial - Junior H/M

Race distance: 4 laps - 1000m

Audit Trail for 205 BURTNIK, Evan

Laps To Go	Stage	Time	Section	Diff +/-
3.5	int	12.620	12.620	+0.306
3.0	lap 1	20.282	7.662	+0.320
2.5	int	27.554	7.271	+0.219
2.0	lap 2	34.789	7.235	+0.162
1.5	int	42.114	7.325	+0.095
1.0	lap 3	49.623	7.508	+0.000
0.5	int	57.383	7.759	+0.000
0.0	FINISH	1:05.367	7.984	+0.000

Approved by the College of Commisaires









