



Omnium II - Individual Pursuit - Junior M/H

Race distance: 12 laps - 3 km

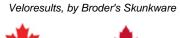
Audit Trail for 212 CURRIE, Ian

Laps				
To Go	Stage	Time	Section	Diff +/-
11.5	int	13.403	13.403	+0.440
11.0	lap 1	22.151	8.747	+0.836
10.5	int	30.636	8.485	+1.287
10.0	lap 2	39.069	8.432	+1.817
9.5	int	47.600	8.531	+2.323
9.0	lap 3	56.210	8.609	+2.808
8.5	int	1:04.906	8.696	+3.353
8.0	lap 4	1:13.760	8.854	+4.029
7.5	int	1:22.790	9.029	+4.890
7.0	lap 5	1:32.027	9.237	+5.984
6.5	int	1:41.464	9.437	+7.340
6.0	lap 6	1:51.021	9.556	+8.742
5.5	int	2:00.546	9.525	+10.166
5.0	lap 7	2:10.071	9.524	+11.518
4.5	int	2:19.648	9.577	+12.807
4.0	lap 8	2:29.079	9.430	+13.919
3.5	int	2:38.275	9.196	+14.789
3.0	lap 9	2:47.558	9.283	+15.678
2.5	int	2:56.777	9.219	+16.489
2.0	lap 10	3:06.011	9.234	+17.295

Laps To Go	Stage	Time	Section	Diff +/-
1.5	int	3:15.375	9.363	+18.215
1.0	lap 11	3:24.869	9.494	+19.337
0.5	int	3:34.413	9.544	+20.486
0.0	FINISH	3:44.078	9.665	+21.773

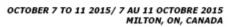
1 of 1

2015-10-10 16:35:31











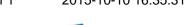
Omnium II - Individual Pursuit - Junior M/H

Race distance: 12 laps - 3 km

Audit Trail for 214 LEFEBVRE, Adam

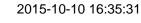
Laps				
To Go	Stage	Time	Section	Diff +/-
11.5	int	13.885	13.885	+0.922
11.0	lap 1	22.968	9.083	+1.653
10.5	int	31.956	8.987	+2.607
10.0	lap 2	40.994	9.038	+3.742
9.5	int	50.011	9.017	+4.734
9.0	lap 3	59.125	9.113	+5.723
8.5	int	1:08.343	9.218	+6.790
8.0	lap 4	1:17.744	9.401	+8.013
7.5	int	1:27.301	9.556	+9.401
7.0	lap 5	1:36.980	9.678	+10.937
6.5	int	1:46.752	9.771	+12.628
6.0	lap 6	1:56.595	9.843	+14.316
5.5	int	2:06.508	9.913	+16.128
5.0	lap 7	2:16.480	9.971	+17.927
4.5	int	2:26.528	10.048	+19.687
4.0	lap 8	2:36.643	10.115	+21.483
3.5	int	2:46.581	9.938	+23.095
3.0	lap 9	2:56.326	9.744	+24.446
2.5	int	3:06.466	10.140	+26.178
2.0	lap 10	3:15.737	9.270	+27.021

Laps				
To Go	Stage	Time	Section	Diff +/-
1.5	int	3:25.323	9.586	+28.163
1.0	lap 11	3:34.866	9.542	+29.334
0.5	int	3:44.331	9.465	+30.404
0.0	FINISH	3:54.212	9.881	+31.907

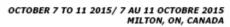














Omnium II - Individual Pursuit - Junior M/H

Race distance: 12 laps - 3 km

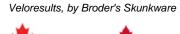
Audit Trail for 215 BATISTA, Elói

Laps				
To Go	Stage	Time	Section	Diff +/-
11.5	int	12.963	12.963	+0.000
11.0	lap 1	21.670	8.707	+0.355
10.5	int	30.587	8.917	+1.238
10.0	lap 2	39.566	8.978	+2.314
9.5	int	48.513	8.947	+3.236
9.0	lap 3	57.432	8.918	+4.030
8.5	int	1:06.408	8.976	+4.855
8.0	lap 4	1:15.411	9.002	+5.680
7.5	int	1:24.502	9.091	+6.602
7.0	lap 5	1:33.739	9.236	+7.696
6.5	int	1:43.049	9.309	+8.925
6.0	lap 6	1:52.454	9.405	+10.175
5.5	int	2:01.891	9.437	+11.511
5.0	lap 7	2:11.274	9.382	+12.721
4.5	int	2:20.695	9.420	+13.854
4.0	lap 8	2:30.060	9.365	+14.900
3.5	int	2:39.143	9.083	+15.657
3.0	lap 9	2:48.196	9.053	+16.316
2.5	int	2:57.344	9.147	+17.056
2.0	lap 10	3:06.496	9.152	+17.780

Laps To Go	Stage	Time	Section	Diff +/-
	3 13 13		000	
1.5	int	3:15.702	9.206	+18.542
1.0	lap 11	3:24.846	9.143	+19.314
0.5	int	3:33.999	9.153	+20.072
0.0	FINISH	3:43.328	9.328	+21.023



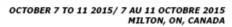
2015-10-10 16:35:31













Omnium II - Individual Pursuit - Junior M/H

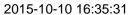
Race distance: 12 laps - 3 km

Audit Trail for 209 JONES, Jordann

Laps To Go	Stage	Time	Section	Diff +/-
11.5	int	13.349	13.349	+0.386
11.0	lap 1	21.909	8.560	+0.594
10.5	int	30.071	8.161	+0.722
10.0	lap 2	38.126	8.055	+0.874
9.5	int	46.337	8.211	+1.060
9.0	lap 3	54.675	8.338	+1.273
8.5	int	1:03.194	8.518	+1.641
8.0	lap 4	1:11.825	8.631	+2.094
7.5	int	1:20.461	8.635	+2.561
7.0	lap 5	1:29.105	8.643	+3.062
6.5	int	1:37.690	8.585	+3.566
6.0	lap 6	1:46.308	8.618	+4.029
5.5	int	1:54.934	8.626	+4.554
5.0	lap 7	2:03.564	8.629	+5.011
4.5	int	2:12.140	8.575	+5.299
4.0	lap 8	2:21.085	8.945	+5.925
3.5	int	2:29.405	8.320	+5.919
3.0	lap 9	2:38.091	8.685	+6.211
2.5	int	2:46.833	8.741	+6.545
2.0	lap 10	2:55.603	8.769	+6.887

Laps To Go	Stage	Time	Section	Diff +/-
1.5	int	3:04.407	8.804	+7.247
1.0	lap 11	3:13.218	8.811	+7.686
0.5	int	3:21.939	8.720	+8.012
0.0	FINISH	3:30.588	8.649	+8.283






















Omnium II - Individual Pursuit - Junior M/H

Race distance: 12 laps - 3 km

Audit Trail for

206 SOUCY, Jean Francois

Laps				
To Go	Stage	Time	Section	Diff +/-
11.5	int	13.677	13.677	+0.714
11.0	lap 1	22.164	8.486	+0.849
10.5	int	30.327	8.162	+0.978
10.0	lap 2	38.554	8.227	+1.302
9.5	int	46.945	8.390	+1.668
9.0	lap 3	55.458	8.513	+2.056
8.5	int	1:04.121	8.662	+2.568
8.0	lap 4	1:12.817	8.696	+3.086
7.5	int	1:21.520	8.702	+3.620
7.0	lap 5	1:30.207	8.687	+4.164
6.5	int	1:38.808	8.600	+4.684
6.0	lap 6	1:47.419	8.611	+5.140
5.5	int	1:56.028	8.608	+5.648
5.0	lap 7	2:04.676	8.648	+6.123
4.5	int	2:13.318	8.641	+6.477
4.0	lap 8	2:21.948	8.630	+6.788
3.5	int	2:30.643	8.694	+7.157
3.0	lap 9	2:39.408	8.765	+7.528
2.5	int	2:48.181	8.772	+7.893
2.0	lap 10	2:56.998	8.817	+8.282

Laps To Go	Stage	Time	Section	Diff +/-
1.5	int	3:05.832	8.834	+8.672
1.0	lap 11	3:14.707	8.875	+9.175
0.5	int	3:23.608	8.900	+9.681
0.0	FINISH	3:32.499	8.891	+10.194




















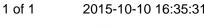
Omnium II - Individual Pursuit - Junior M/H

Race distance: 12 laps - 3 km

Audit Trail for 217 PERKINS, Tom

Laps				
To Go	Stage	Time	Section	Diff +/-
11.5	int	14.053	14.053	+1.090
11.0	lap 1	22.893	8.840	+1.578
10.5	int	31.911	9.017	+2.562
10.0	lap 2	41.111	9.200	+3.859
9.5	int	50.650	9.538	+5.373
9.0	lap 3	1:00.351	9.701	+6.949
8.5	int	1:10.174	9.822	+8.621
8.0	lap 4	1:20.164	9.990	+10.433
7.5	int	1:31.153	10.988	+13.253
7.0	lap 5	1:40.416	9.262	+14.373
6.5	int	1:50.606	10.190	+16.482
6.0	lap 6	2:00.738	10.131	+18.459
5.5	int	2:10.846	10.107	+20.466
5.0	lap 7	2:20.896	10.050	+22.343
4.5	int	2:31.009	10.113	+24.168
4.0	lap 8	2:41.091	10.082	+25.931
3.5	int	2:51.070	9.978	+27.584
3.0	lap 9	3:01.013	9.943	+29.133
2.5	int	3:10.903	9.890	+30.615
2.0	lap 10	3:20.763	9.859	+32.047

Laps				
To Go	Stage	Time	Section	Diff +/-
1.5	int	3:30.611	9.848	+33.451
1.0	lap 11	3:40.242	9.630	+34.710
0.5	int	3:49.746	9.504	+35.819
0.0	FINISH	3:59.325	9.578	+37.020




















Omnium II - Individual Pursuit - Junior M/H

Race distance: 12 laps - 3 km

Audit Trail for 210 WILLCOX, John

Laps				
To Go	Stage	Time	Section	Diff +/-
11.5	int	13.865	13.865	+0.902
11.0	lap 1	22.864	8.999	+1.549
10.5	int	31.360	8.495	+2.011
10.0	lap 2	39.758	8.398	+2.506
9.5	int	48.119	8.361	+2.842
9.0	lap 3	56.422	8.302	+3.020
8.5	int	1:04.818	8.396	+3.265
8.0	lap 4	1:13.246	8.428	+3.515
7.5	int	1:21.629	8.383	+3.729
7.0	lap 5	1:30.052	8.422	+4.009
6.5	int	1:38.580	8.528	+4.456
6.0	lap 6	1:47.112	8.531	+4.833
5.5	int	1:55.586	8.474	+5.206
5.0	lap 7	2:04.007	8.420	+5.454
4.5	int	2:12.419	8.411	+5.578
4.0	lap 8	2:20.847	8.428	+5.687
3.5	int	2:30.164	9.317	+6.678
3.0	lap 9	2:37.766	7.601	+5.886
2.5	int	2:46.288	8.522	+6.000
2.0	lap 10	2:54.891	8.602	+6.175

<u>, </u>				
Laps To Go	Stage	Time	Section	Diff +/-
1.5	int	3:03.609	8.718	+6.449
1.0	lap 11	3:12.418	8.808	+6.886
0.5	int	3:21.360	8.941	+7.433
0.0	FINISH	3:30.533	9.173	+8.228

2015-10-10 16:35:31
















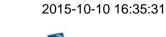
Omnium II - Individual Pursuit - Junior M/H

Race distance: 12 laps - 3 km

Audit Trail for 216 MACLEOD, Chris

Laps				
To Go	Stage	Time	Section	Diff +/-
11.5	int	13.762	13.762	+0.799
11.0	lap 1	22.439	8.676	+1.124
10.5	int	31.085	8.646	+1.736
10.0	lap 2	39.968	8.882	+2.716
9.5	int	49.081	9.112	+3.804
9.0	lap 3	58.287	9.206	+4.885
8.5	int	1:07.484	9.197	+5.931
8.0	lap 4	1:16.666	9.181	+6.935
7.5	int	1:25.849	9.183	+7.949
7.0	lap 5	1:35.035	9.185	+8.992
6.5	int	1:44.158	9.122	+10.034
6.0	lap 6	1:53.208	9.050	+10.929
5.5	int	2:02.198	8.989	+11.818
5.0	lap 7	2:11.177	8.979	+12.624
4.5	int	2:20.231	9.054	+13.390
4.0	lap 8	2:29.284	9.052	+14.124
3.5	int	2:38.304	9.020	+14.818
3.0	lap 9	2:47.225	8.920	+15.345
2.5	int	2:56.218	8.993	+15.930
2.0	lap 10	3:05.208	8.989	+16.492

Laps				
To Go	Stage	Time	Section	Diff +/-
1.5	int	3:14.138	8.930	+16.978
1.0	lap 11	3:23.117	8.978	+17.585
0.5	int	3:32.105	8.988	+18.178
0.0	FINISH	3:41.205	9.099	+18.900



1 of 1


















Omnium II - Individual Pursuit - Junior M/H

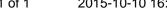
Race distance: 12 laps - 3 km

Audit Trail for

202 FITZMAURICE, Cameron

Laps				- · · ·
To Go	Stage	Time	Section	Diff +/-
11.5	int	13.562	13.562	+0.599
11.0	lap 1	21.966	8.404	+0.651
10.5	int	30.143	8.176	+0.794
10.0	lap 2	38.257	8.114	+1.005
9.5	int	46.487	8.229	+1.210
9.0	lap 3	54.934	8.447	+1.532
8.5	int	1:03.591	8.656	+2.038
8.0	lap 4	1:12.413	8.822	+2.682
7.5	int	1:21.346	8.933	+3.446
7.0	lap 5	1:30.394	9.047	+4.351
6.5	int	1:39.529	9.135	+5.405
6.0	lap 6	1:48.645	9.115	+6.366
5.5	int	1:57.740	9.095	+7.360
5.0	lap 7	2:06.847	9.106	+8.294
4.5	int	2:15.896	9.048	+9.055
4.0	lap 8	2:24.939	9.043	+9.779
3.5	int	2:33.994	9.055	+10.508
3.0	lap 9	2:42.958	8.963	+11.078
2.5	int	2:51.931	8.972	+11.643
2.0	lap 10	3:00.896	8.965	+12.180

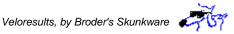
Laps				
To Go	Stage	Time	Section	Diff +/-
1.5	int	3:09.925	9.029	+12.765
1.0	lap 11	3:19.054	9.129	+13.522
0.5	int	3:28.255	9.201	+14.328
0.0	FINISH	3:37.284	9.028	+14.979



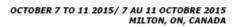














Omnium II - Individual Pursuit - Junior M/H

Race distance: 12 laps - 3 km

Audit Trail for 208 COTE, Pier Andre

Laps				
To Go	Stage	Time	Section	Diff +/-
11.5	int	13.022	13.022	+0.059
11.0	lap 1	21.315	8.292	+0.000
10.5	int	29.436	8.121	+0.087
10.0	lap 2	37.681	8.245	+0.429
9.5	int	46.052	8.370	+0.775
9.0	lap 3	54.579	8.527	+1.177
8.5	int	1:03.213	8.633	+1.660
8.0	lap 4	1:11.869	8.656	+2.138
7.5	int	1:20.413	8.544	+2.513
7.0	lap 5	1:28.944	8.530	+2.901
6.5	int	1:37.458	8.514	+3.334
6.0	lap 6	1:45.997	8.538	+3.718
5.5	int	1:54.497	8.500	+4.117
5.0	lap 7	2:02.997	8.500	+4.444
4.5	int	2:11.477	8.480	+4.636
4.0	lap 8	2:19.941	8.463	+4.781
3.5	int	2:28.410	8.469	+4.924
3.0	lap 9	2:36.877	8.466	+4.997
2.5	int	2:45.269	8.391	+4.981
2.0	lap 10	2:53.629	8.360	+4.913

Laps				
To Go	Stage	Time	Section	Diff +/-
1.5	int	3:01.910	8.281	+4.750
1.0	lap 11	3:11.903	9.992	+6.371
0.5	int	3:18.400	6.496	+4.473
0.0	FINISH	3:26.636	8.235	+4.331


















Omnium II - Individual Pursuit - Junior M/H

Race distance: 12 laps - 3 km

Audit Trail for 204 MORRIS, Rowan

Laps To Go	Stage	Time	Section	Diff +/-
11.5	int	13.947	13.947	+0.984
11.0	lap 1	22.654	8.707	+1.339
10.5	int	31.154	8.499	+1.805
10.0	lap 2	39.689	8.534	+2.437
9.5	int	48.399	8.710	+3.122
9.0	lap 3	57.231	8.831	+3.829
8.5	int	1:06.188	8.957	+4.635
8.0	lap 4	1:15.284	9.096	+5.553
7.5	int	1:24.494	9.209	+6.594
7.0	lap 5	1:33.671	9.177	+7.628
6.5	int	1:42.727	9.056	+8.603
6.0	lap 6	1:51.476	8.748	+9.197
5.5	int	2:00.135	8.658	+9.755
5.0	lap 7	2:08.745	8.610	+10.192
4.5	int	2:17.435	8.690	+10.594
4.0	lap 8	2:26.182	8.746	+11.022
3.5	int	2:35.020	8.838	+11.534
3.0	lap 9	2:44.009	8.989	+12.129
2.5	int	2:53.050	9.040	+12.762
2.0	lap 10	3:01.987	8.936	+13.271

Laps To Go	Stage	Time	Section	Diff +/-
1.5	int	3:10.922	8.934	+13.762
1.0	lap 11	3:19.916	8.994	+14.384
0.5	int	3:28.893	8.976	+14.966
0.0	FINISH	3:37.749	8.856	+15.444




















Omnium II - Individual Pursuit - Junior M/H

Race distance: 12 laps - 3 km

Audit Trail for 205 BURTNIK, Evan

Laps				
To Go	Stage	Time	Section	Diff +/-
11.5	int	13.311	13.311	+0.348
11.0	lap 1	21.441	8.130	+0.126
10.5	int	29.349	7.907	+0.000
10.0	lap 2	37.252	7.903	+0.000
9.5	int	45.277	8.024	+0.000
9.0	lap 3	53.402	8.125	+0.000
8.5	int	1:01.553	8.151	+0.000
8.0	lap 4	1:09.731	8.177	+0.000
7.5	int	1:17.900	8.169	+0.000
7.0	lap 5	1:26.043	8.142	+0.000
6.5	int	1:34.124	8.081	+0.000
6.0	lap 6	1:42.279	8.155	+0.000
5.5	int	1:50.380	8.100	+0.000
5.0	lap 7	1:58.553	8.172	+0.000
4.5	int	2:06.841	8.287	+0.000
4.0	lap 8	2:15.160	8.319	+0.000
3.5	int	2:23.486	8.325	+0.000
3.0	lap 9	2:31.880	8.394	+0.000
2.5	int	2:40.288	8.407	+0.000
2.0	lap 10	2:48.716	8.428	+0.000

Laps				
To Go	Stage	Time	Section	Diff +/-
1.5	int	2:57.160	8.443	+0.000
1.0	lap 11	3:05.532	8.371	+0.000
0.5	int	3:13.927	8.395	+0.000
0.0	FINISH	3:22.305	8.378	+0.000



2015-10-10 16:35:31
















Omnium II - Individual Pursuit - Junior M/H

Race distance: 12 laps - 3 km

Audit Trail for 203 DUSO, Max

Laps				
To Go	Stage	Time	Section	Diff +/-
11.5	int	13.127	13.127	+0.164
11.0	lap 1	21.624	8.497	+0.309
10.5	int	30.040	8.415	+0.691
10.0	lap 2	38.394	8.353	+1.142
9.5	int	46.868	8.474	+1.591
9.0	lap 3	55.350	8.482	+1.948
8.5	int	1:03.920	8.570	+2.367
8.0	lap 4	1:12.526	8.605	+2.795
7.5	int	1:21.182	8.655	+3.282
7.0	lap 5	1:29.872	8.690	+3.829
6.5	int	1:38.649	8.777	+4.525
6.0	lap 6	1:47.441	8.792	+5.162
5.5	int	1:56.286	8.845	+5.906
5.0	lap 7	2:05.172	8.885	+6.619
4.5	int	2:14.009	8.836	+7.168
4.0	lap 8	2:22.933	8.924	+7.773
3.5	int	2:31.902	8.969	+8.416
3.0	lap 9	2:40.889	8.986	+9.009
2.5	int	2:49.875	8.986	+9.587
2.0	lap 10	2:58.825	8.949	+10.109

Laps To Go	Stage	Time	Section	Diff +/-
1.5	int	3:07.798	8.972	+10.638
1.0	lap 11	3:16.818	9.020	+11.286
0.5	int	3:25.820	9.002	+11.893
0.0	FINISH	3:34.713	8.893	+12.408

1 of 1

2015-10-10 16:35:31


















Omnium II - Individual Pursuit - Junior M/H

Race distance: 12 laps - 3 km

Audit Trail for

207 KIROUAC MARCASSA, Thierry

Laps To Go	Stage	Time	Section	Diff +/-
11.5	int	13.526	13.526	+0.563
11.0	lap 1	21.801	8.275	+0.486
10.5	int	29.871	8.069	+0.522
10.0	lap 2	37.951	8.080	+0.699
9.5	int	46.203	8.252	+0.926
9.0	lap 3	54.525	8.321	+1.123
8.5	int	1:03.152	8.626	+1.599
8.0	lap 4	1:11.749	8.597	+2.018
7.5	int	1:20.281	8.532	+2.381
7.0	lap 5	1:28.737	8.455	+2.694
6.5	int	1:37.157	8.420	+3.033
6.0	lap 6	1:45.645	8.488	+3.366
5.5	int	1:54.254	8.608	+3.874
5.0	lap 7	2:02.852	8.598	+4.299
4.5	int	2:11.470	8.617	+4.629
4.0	lap 8	2:20.052	8.582	+4.892
3.5	int	2:28.614	8.562	+5.128
3.0	lap 9	2:37.179	8.564	+5.299
2.5	int	2:45.824	8.645	+5.536
2.0	lap 10	2:54.420	8.596	+5.704

Laps To Go	Stage	Time	Section	Diff +/-
1.5	int	3:03.018	8.598	+5.858
1.0	lap 11	3:11.633	8.614	+6.101
0.5	int	3:20.252	8.619	+6.325
0.0	FINISH	3:28.817	8.565	+6.512



2015-10-10 16:35:31


















Omnium II - Individual Pursuit - Junior M/H

Race distance: 12 laps - 3 km

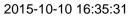
Audit Trail for

201 SIMPSON, Bayley

Laps				
To Go	Stage	Time	Section	Diff +/-
11.5	int	13.637	13.637	+0.674
11.0	lap 1	22.214	8.576	+0.899
10.5	int	30.382	8.168	+1.033
10.0	lap 2	38.582	8.200	+1.330
9.5	int	46.893	8.310	+1.616
9.0	lap 3	55.267	8.374	+1.865
8.5	int	1:03.713	8.445	+2.160
8.0	lap 4	1:12.192	8.479	+2.461
7.5	int	1:20.765	8.573	+2.865
7.0	lap 5	1:29.403	8.637	+3.360
6.5	int	1:37.977	8.574	+3.853
6.0	lap 6	1:46.569	8.592	+4.290
5.5	int	1:55.100	8.530	+4.720
5.0	lap 7	2:03.748	8.647	+5.195
4.5	int	2:12.258	8.510	+5.417
4.0	lap 8	2:20.849	8.590	+5.689
3.5	int	2:29.367	8.518	+5.881
3.0	lap 9	2:37.798	8.431	+5.918
2.5	int	2:46.269	8.470	+5.981
2.0	lap 10	2:54.980	8.711	+6.264

Laps To Go	Stage	Time	Section	Diff +/-
1.5	int	3:03.819	8.839	+6.659
1.0	lap 11	3:12.761	8.941	+7.229
0.5	int	3:21.729	8.967	+7.802
0.0	FINISH	3:30 775	9 046	+8 470






















Omnium II - Individual Pursuit - Junior M/H

Race distance: 12 laps - 3 km

Audit Trail for 213 KELLY, Joseph

Laps				
To Go	Stage	Time	Section	Diff +/-
11.5	int	13.304	13.304	+0.341
11.0	lap 1	21.658	8.354	+0.343
10.5	int	29.750	8.091	+0.401
10.0	lap 2	38.013	8.262	+0.761
9.5	int	46.484	8.471	+1.207
9.0	lap 3	55.154	8.669	+1.752
8.5	int	1:04.034	8.880	+2.481
8.0	lap 4	1:13.114	9.080	+3.383
7.5	int	1:22.357	9.242	+4.457
7.0	lap 5	1:31.693	9.336	+5.650
6.5	int	1:41.008	9.314	+6.884
6.0	lap 6	1:50.373	9.364	+8.094
5.5	int	1:59.747	9.374	+9.367
5.0	lap 7	2:09.233	9.486	+10.680
4.5	int	2:18.767	9.534	+11.926
4.0	lap 8	2:28.378	9.611	+13.218
3.5	int	2:38.484	10.106	+14.998
3.0	lap 9	2:47.250	8.766	+15.370
2.5	int	2:56.415	9.165	+16.127
2.0	lap 10	3:05.593	9.177	+16.877

	Laps To Go	Stage	Time	Section	Diff +/-
	1.5	int	3:14.763	9.169	+17.603
	1.0	lap 11	3:23.872	9.108	+18.340
	0.5	int	3:32.904	9.032	+18.977
	0.0	FINISH	3:41.881	8.977	+19.576











OCTOBER 7 TO 11 2015/ 7 AU 11 OCTOBRE 2015 MILTON, ON, CANADA



Omnium II - Individual Pursuit - Junior M/H

Race distance: 12 laps - 3 km

Audit Trail for 213 KELLY, Joseph

Approved by the College of Commisaires









