





## Omnium IV - Time Trial - Elite M/H

Race distance: 4 laps - 1000m

# Audit Trail for 39 GRAHAM, James

Laps To Go	Stage	Time	Section	Diff +/-
3.5	int	12.332	12.332	+0.000
3.0	lap 1	20.391	8.058	+0.323
2.5	int	28.351	7.960	+0.972
2.0	lap 2	36.581	8.230	+1.910
1.5	int	45.215	8.633	+3.133
1.0	lap 3	54.309	9.094	+4.642
0.5	int	1:03.915	9.605	+6.406
0.0	FINISH	1:13.858	9.943	+8.421



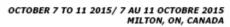














## Omnium IV - Time Trial - Elite M/H

Race distance: 4 laps - 1000m

# Audit Trail for 23 KROPF, Joshua

Laps To Go	Stage	Time	Section	Diff +/-
3.5	int	12.550	12.550	+0.218
3.0	lap 1	20.508	7.957	+0.440
2.5	int	28.437	7.929	+1.058
2.0	lap 2	36.585	8.148	+1.914
1.5	int	45.042	8.456	+2.960
1.0	lap 3	53.783	8.741	+4.116
0.5	int	1:02.829	9.046	+5.320
0.0	FINISH	1:12.209	9.379	+6.772















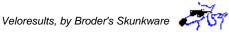


## Omnium IV - Time Trial - Elite M/H

Race distance: 4 laps - 1000m

## Audit Trail for 36 MACDONALD, Eric

Laps				
To Go	Stage	Time	Section	Diff +/-
3.5	int	13.105	13.105	+0.773
3.0	lap 1	20.918	7.813	+0.850
2.5	int	28.441	7.522	+1.062
2.0	lap 2	36.044	7.603	+1.373
1.5	int	43.970	7.925	+1.888
1.0	lap 3	52.290	8.320	+2.623
0.5	int	1:01.086	8.796	+3.577
0.0	FINISH	1:10.333	9.247	+4.896


















## Omnium IV - Time Trial - Elite M/H

Race distance: 4 laps - 1000m

## Audit Trail for 31 NESBITT, Daniel

Laps To Go	Stage	Time	Section	Diff +/-
3.5	int	12.608	12.608	+0.276
3.0	lap 1	20.302	7.693	+0.234
2.5	int	27.795	7.493	+0.416
2.0	lap 2	35.422	7.627	+0.751
1.5	int	43.236	7.814	+1.154
1.0	lap 3	51.339	8.102	+1.672
0.5	int	59.743	8.404	+2.234
0.0	FINISH	1:08.537	8.793	+3.100















## Omnium IV - Time Trial - Elite M/H

Race distance: 4 laps - 1000m

# Audit Trail for 32 PARENT, Fabien

Laps To Go	Stage	Time	Section	Diff +/-
3.5	int	12.469	12.469	+0.137
3.0	lap 1	20.203	7.733	+0.135
2.5	int	27.743	7.540	+0.364
2.0	lap 2	35.394	7.650	+0.723
1.5	int	43.271	7.877	+1.189
1.0	lap 3	51.437	8.166	+1.770
0.5	int	59.967	8.530	+2.458
0.0	FINISH	1:08.864	8.896	+3.427















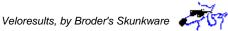


## Omnium IV - Time Trial - Elite M/H

Race distance: 4 laps - 1000m

# Audit Trail for 35 ABBOTT, Jason

Laps To Go	Stage	Time	Section	Diff +/-
3.5	int	13.044	13.044	+0.712
3.0	lap 1	20.748	7.703	+0.680
2.5	int	28.063	7.315	+0.684
2.0	lap 2	35.380	7.317	+0.709
1.5	int	42.950	7.569	+0.868
1.0	lap 3	50.809	7.859	+1.142
0.5	int	59.064	8.254	+1.555
0.0	FINISH	1:07.776	8.711	+2.339



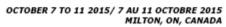














## Omnium IV - Time Trial - Elite M/H

Race distance: 4 laps - 1000m

# Audit Trail for 9 FREELAND, Chris

Laps To Go	Stage	Time	Section	Diff +/-
3.5	int	13.195	13.195	+0.863
3.0	lap 1	21.457	8.262	+1.389
2.5	int	29.726	8.268	+2.347
2.0	lap 2	38.189	8.463	+3.518
1.5	int	46.997	8.808	+4.915
1.0	lap 3	56.194	9.196	+6.527
0.5	int	1:05.731	9.537	+8.222
0.0	FINISH	1:15.537	9.805	+10.100


















## Omnium IV - Time Trial - Elite M/H

Race distance: 4 laps - 1000m

# Audit Trail for 4 ORTON, James

Laps To Go	Stage	Time	Section	Diff +/-
3.5	int	13.410	13.410	+1.078
3.0	lap 1	21.503	8.093	+1.435
2.5	int	29.288	7.784	+1.909
2.0	lap 2	37.138	7.850	+2.467
1.5	int	45.141	8.002	+3.059
1.0	lap 3	53.305	8.164	+3.638
0.5	int	1:01.774	8.469	+4.265
0.0	FINISH	1:10.462	8.687	+5.025















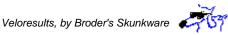


## Omnium IV - Time Trial - Elite M/H

Race distance: 4 laps - 1000m

# Audit Trail for 6 CULP, Emmett

Laps To Go	Stage	Time	Section	Diff +/-
3.5	int	14.345	14.345	+2.013
3.0	lap 1	22.716	8.370	+2.648
2.5	int	30.819	8.103	+3.440
2.0	lap 2	39.090	8.270	+4.419
1.5	int	47.634	8.543	+5.552
1.0	lap 3	56.524	8.889	+6.857
0.5	int	1:05.625	9.101	+8.116
0.0	FINISH	1:14.900	9.274	+9.463

















## Omnium IV - Time Trial - Elite M/H

Race distance: 4 laps - 1000m

# Audit Trail for 11 NOEL, Marc-Antoine

Laps To Go	Stage	Time	Section	Diff +/-
3.5	int	13.023	13.023	+0.691
3.0	lap 1	20.730	7.707	+0.662
2.5	int	28.092	7.361	+0.713
2.0	lap 2	35.452	7.360	+0.781
1.5	int	42.965	7.512	+0.883
1.0	lap 3	50.742	7.777	+1.075
0.5	int	58.755	8.013	+1.246
0.0	FINISH	1:06.952	8.196	+1.515
















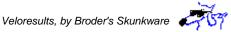


## Omnium IV - Time Trial - Elite M/H

Race distance: 4 laps - 1000m

# Audit Trail for 7 PICKELL, Jackson

Laps To Go	Stage	Time	Section	Diff +/-
3.5	int	13.448	13.448	+1.116
3.0	lap 1	21.707	8.259	+1.639
2.5	int	29.755	8.048	+2.376
2.0	lap 2	37.896	8.140	+3.225
1.5	int	46.185	8.288	+4.103
1.0	lap 3	54.636	8.451	+4.969
0.5	int	1:03.259	8.623	+5.750
0.0	FINISH	1:11.982	8.722	+6.545















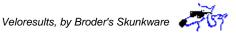


## Omnium IV - Time Trial - Elite M/H

Race distance: 4 laps - 1000m

# Audit Trail for 10 SOUCY, Marc-Antoine

Laps To Go	Stage	Time	Section	Diff +/-
3.5	int	12.921	12.921	+0.589
3.0	lap 1	20.672	7.751	+0.604
2.5	int	28.106	7.433	+0.727
2.0	lap 2	35.497	7.391	+0.826
1.5	int	42.959	7.461	+0.877
1.0	lap 3	50.580	7.621	+0.913
0.5	int	58.311	7.730	+0.802
0.0	FINISH	1:06.207	7.895	+0.770


















## Omnium IV - Time Trial - Elite M/H

Race distance: 4 laps - 1000m

## Audit Trail for 15 BURKE, Jack

Laps To Go	Stage	Time	Section	Diff +/-
3.5	int	13.650	13.650	+1.318
3.0	lap 1	21.989	8.339	+1.921
2.5	int	30.010	8.020	+2.631
2.0	lap 2	38.023	8.012	+3.352
1.5	int	46.183	8.160	+4.101
1.0	lap 3	54.524	8.341	+4.857
0.5	int	1:03.008	8.483	+5.499
0.0	FINISH	1:11.596	8.588	+6.159

















## Omnium IV - Time Trial - Elite M/H

Race distance: 4 laps - 1000m

## Audit Trail for 22 COWAN, Alexander

Laps To Go	Stage	Time	Section	Diff +/-
3.5	int	13.199	13.199	+0.867
3.0	lap 1	21.204	8.005	+1.136
2.5	int	28.752	7.547	+1.373
2.0	lap 2	36.248	7.496	+1.577
1.5	int	43.879	7.631	+1.797
1.0	lap 3	51.829	7.950	+2.162
0.5	int	1:00.029	8.200	+2.520
0.0	FINISH	1:08.533	8.503	+3.096


















## Omnium IV - Time Trial - Elite M/H

Race distance: 4 laps - 1000m

# Audit Trail for 3 DAVIES, Dylan

Laps To Go	Stage	Time	Section	Diff +/-
3.5	int	13.254	13.254	+0.922
3.0	lap 1	21.348	8.094	+1.280
2.5	int	29.038	7.689	+1.659
2.0	lap 2	36.711	7.673	+2.040
1.5	int	44.516	7.804	+2.434
1.0	lap 3	52.509	7.993	+2.842
0.5	int	1:00.674	8.165	+3.165
0.0	FINISH	1:09.013	8.339	+3.576

















## Omnium IV - Time Trial - Elite M/H

Race distance: 4 laps - 1000m

# Audit Trail for 18 CAVES, Aidan

Laps To Go	Stage	Time	Section	Diff +/-
3.5	int	12.380	12.380	+0.048
3.0	lap 1	20.068	7.688	+0.000
2.5	int	27.379	7.310	+0.000
2.0	lap 2	34.671	7.292	+0.000
1.5	int	42.082	7.411	+0.000
1.0	lap 3	49.667	7.585	+0.000
0.5	int	57.509	7.842	+0.000
0.0	FINISH	1:05.628	8.119	+0.191

















## Omnium IV - Time Trial - Elite M/H

Race distance: 4 laps - 1000m

## Audit Trail for 14 DOYLE, Elliott

Laps To Go	Stage	Time	Section	Diff +/-
3.5	int	13.037	13.037	+0.705
3.0	lap 1	20.871	7.834	+0.803
2.5	int	28.262	7.391	+0.883
2.0	lap 2	35.654	7.391	+0.983
1.5	int	43.197	7.543	+1.115
1.0	lap 3	50.968	7.771	+1.301
0.5	int	59.014	8.046	+1.505
0.0	FINISH	1:07.305	8.290	+1.868



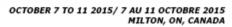














## Omnium IV - Time Trial - Elite M/H

Race distance: 4 laps - 1000m

# Audit Trail for 5 ROTH, Ryan

Laps To Go	Stage	Time	Section	Diff +/-
3.5	int	13.511	13.511	+1.179
3.0	lap 1	21.477	7.966	+1.409
2.5	int	29.024	7.547	+1.645
2.0	lap 2	36.567	7.542	+1.896
1.5	int	44.185	7.618	+2.103
1.0	lap 3	52.005	7.819	+2.338
0.5	int	59.958	7.953	+2.449
0.0	FINISH	1:08.081	8.122	+2.644
















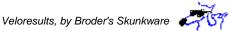


## Omnium IV - Time Trial - Elite M/H

Race distance: 4 laps - 1000m

# Audit Trail for 17 VEAL, Ed

Laps To Go	Stage	Time	Section	Diff +/-
3.5	int	12.884	12.884	+0.552
3.0	lap 1	20.634	7.749	+0.566
2.5	int	28.031	7.397	+0.652
2.0	lap 2	35.411	7.379	+0.740
1.5	int	42.926	7.515	+0.844
1.0	lap 3	50.586	7.660	+0.919
0.5	int	58.441	7.854	+0.932
0.0	FINISH	1:06.479	8.037	+1.042
















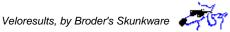


## Omnium IV - Time Trial - Elite M/H

Race distance: 4 laps - 1000m

## Audit Trail for 13 JEAN, Emile

Laps To Go	Stage	Time	Section	Diff +/-
3.5	int	12.767	12.767	+0.435
3.0	lap 1	20.527	7.760	+0.459
2.5	int	27.944	7.416	+0.565
2.0	lap 2	35.331	7.386	+0.660
1.5	int	42.790	7.459	+0.708
1.0	lap 3	50.415	7.625	+0.748
0.5	int	58.201	7.785	+0.692
0.0	FINISH	1:06.145	7.944	+0.708



















## Omnium IV - Time Trial - Elite M/H

Race distance: 4 laps - 1000m

## Audit Trail for 2 LAMOUREUX, Jay

Laps To Go	Stage	Time	Section	Diff +/-
3.5	int	13.450	13.450	+1.118
3.0	lap 1	21.271	7.820	+1.203
2.5	int	28.768	7.497	+1.389
2.0	lap 2	36.233	7.465	+1.562
1.5	int	43.785	7.551	+1.703
1.0	lap 3	51.491	7.706	+1.824
0.5	int	59.348	7.857	+1.839
0.0	FINISH	1:07.359	8.010	+1.922


















## Omnium IV - Time Trial - Elite M/H

Race distance: 4 laps - 1000m

## Audit Trail for 19 SCHWINGBOTH, Jacob

Laps To Go	Stage	Time	Section	Diff +/-
3.5	int	13.236	13.236	+0.904
3.0	lap 1	21.435	8.199	+1.367
2.5	int	29.077	7.641	+1.698
2.0	lap 2	36.477	7.400	+1.806
1.5	int	43.837	7.359	+1.755
1.0	lap 3	51.387	7.550	+1.720
0.5	int	59.279	7.891	+1.770
0.0	FINISH	1:07.554	8.274	+2.117


















## Omnium IV - Time Trial - Elite M/H

Race distance: 4 laps - 1000m

# Audit Trail for 21 JAMIESON, Adam

Laps To Go	Stage	Time	Section	Diff +/-
3.5	int	13.398	13.398	+1.066
3.0	lap 1	21.518	8.119	+1.450
2.5	int	29.306	7.787	+1.927
2.0	lap 2	37.004	7.698	+2.333
1.5	int	44.730	7.725	+2.648
1.0	lap 3	52.577	7.847	+2.910
0.5	int	1:00.624	8.046	+3.115
0.0	FINISH	1:08.859	8.234	+3.422

















## Omnium IV - Time Trial - Elite M/H

Race distance: 4 laps - 1000m

## Audit Trail for 1 PELLETIER ROY, Remi

Laps To Go	Stage	Time	Section	Diff +/-
3.5	int	12.816	12.816	+0.484
3.0	lap 1	20.568	7.752	+0.500
2.5	int	27.927	7.359	+0.548
2.0	lap 2	35.227	7.299	+0.556
1.5	int	42.606	7.379	+0.524
1.0	lap 3	50.099	7.493	+0.432
0.5	int	57.797	7.698	+0.288
0.0	FINISH	1:05.802	8.004	+0.365

















## Omnium IV - Time Trial - Elite M/H

Race distance: 4 laps - 1000m

## Audit Trail for 20 DAHL, Kristofer

Laps				- · · · ·
To Go	Stage	Time	Section	Diff +/-
3.5	int	12.780	12.780	+0.448
3.0	lap 1	20.573	7.793	+0.505
2.5	int	27.982	7.408	+0.603
2.0	lap 2	35.279	7.297	+0.608
1.5	int	42.643	7.363	+0.561
1.0	lap 3	50.161	7.518	+0.494
0.5	int	57.750	7.589	+0.241
0.0	FINISH	1:05.437	7.687	+0.000

Approved by the College of Commisaires

